State Board of Education 2014-15 Legislative Budget Request

October 30, 2013

State Board of Education

2014-15 Legislative Budget Request Presentation

Introduction
K-12 Education
Career and Adult Education
Florida Colleges
Vocational Rehabilitation
Blind Services
Fixed Capital Outlay
Summary

Introduction

2014-15 Legislative Budget Request Summary

	2013-14	Increase in GR		2014-15
	Total	and	Reduction in	Total
	Appropriation	Other Funds	Federal Grants	SBE Request
Annual Budget	15,160,202,588	184,516,586	(249,826,120)	15,094,893,054
Fixed Capital Outlay	1,770,082,888	100,257,239		1,870,340,127
Total	16,930,285,476	284,773,825	(249,826,120)	16,965,233,181

2014-15 Overview Change from 2013-14 Appropriation by Fund

	Annual	Fixed Capital	Total
	Budget	Outlay	Request
General Revenue	56,030,663	68,513,188	124,543,851
Lottery	59,249,151	9,185,787	68,434,938
Principal State School Trust Fund	48,285,000	-	48,285,000
Other Funds	20,951,772	22,558,264	43,510,036
Subtotal	184,516,586	100,257,239	284,773,825
Federal Grants	(249,826,120)		(249,826,120)
Subtotal	(249,826,120)	-	(249,826,120)
2014-15 DOE Request over/(under)			
2013-14 Appropriations	(65,309,534)	100,257,239	34,947,705

K-12 Education

K-12 Public Schools 2014-15 Florida Education Finance Program (FEFP)

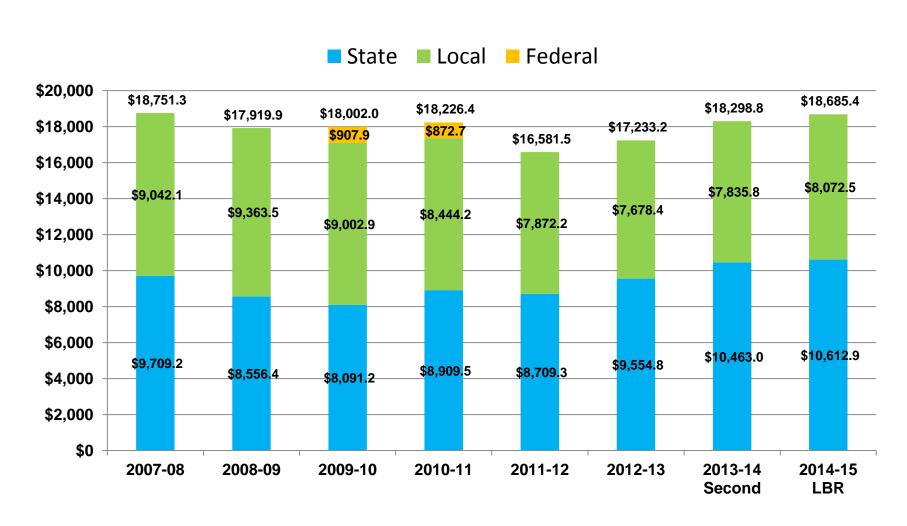
	2013-14	2014-15		
	FEFP Second	SBE		
	Calculation	Request	Increase	% Increase
Unweighted FTE (UFTE)	2,696,270.71	2,702,753.12	6,482.41	0.24%
State and Local Funds	\$ 18,298,734,603	\$ 18,685,356,319	\$ 386,621,716	2.11%
Per Student UFTE	\$ 6,786.68	\$ 6,913.45	\$ 126.77	1.87%

K-12 Public Schools 2014-15 New Initiatives

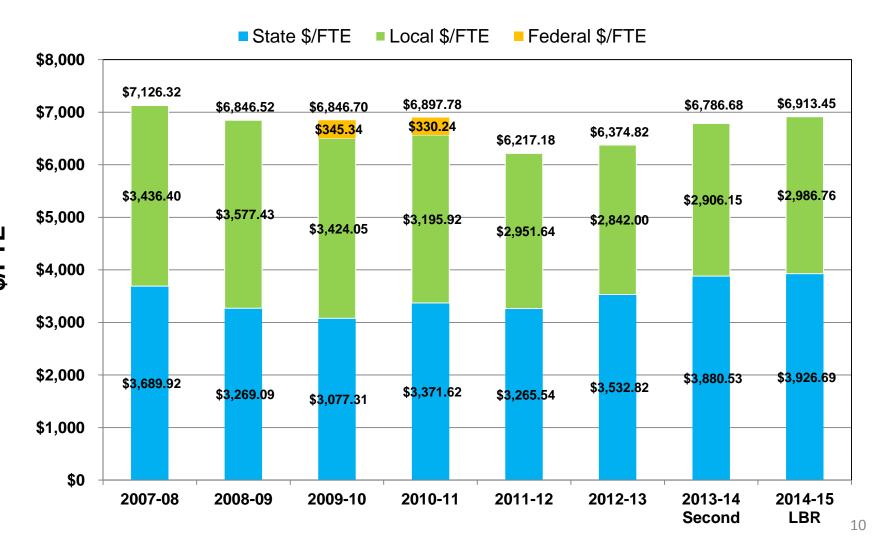
Florida Education Finance Program (FEFP)

- □ \$40.0 million for school district technology enhancements
- \$8.9 million to provide Algebra I math camps for rising 9th graders who have not enrolled in or successfully completed Algebra I
- □ \$6.3 million to provide districts with funds to cover costs associated with providing dual enrollment instruction
- \$582,384 increase in the Sparsity Supplement for small districts

Florida Education Finance Program (FEFP) Total Funding by Source (K-12)



Florida Education Finance Program (FEFP) Funding per FTE by Source (K-12)



K-12 Public Schools 2014-15 New Initiatives

Educator Professional Development (Non-FEFP)

- □ \$8.4 million to provide professional development for school administrators
- \$5.0 million for school district professional development, training and technical assistance related to the implementation of statewide standards

K-12 Public Schools 2014-15 Overview

	2013-14 Legislative Appropriation	Increase in GR and Other Funds	Transfer of Technology Funds to FEFP	Reduction in Federal Grants	2014-15 SBE Request
Total K-12 Program - FEFP	10,462,969,573	132,588,308	17,328,468	-	10,612,886,349
Total K-12 Program - Non-FEFP	253,770,552	10,058,230	(17,328,468)	-	246,500,314
Total K-12 Program - Federal Grants	1,771,948,266	-	ı	(249,826,120)	1,522,122,146
Total K-12	12,488,688,391	142,646,538	-	(249,826,120)	12,381,508,809

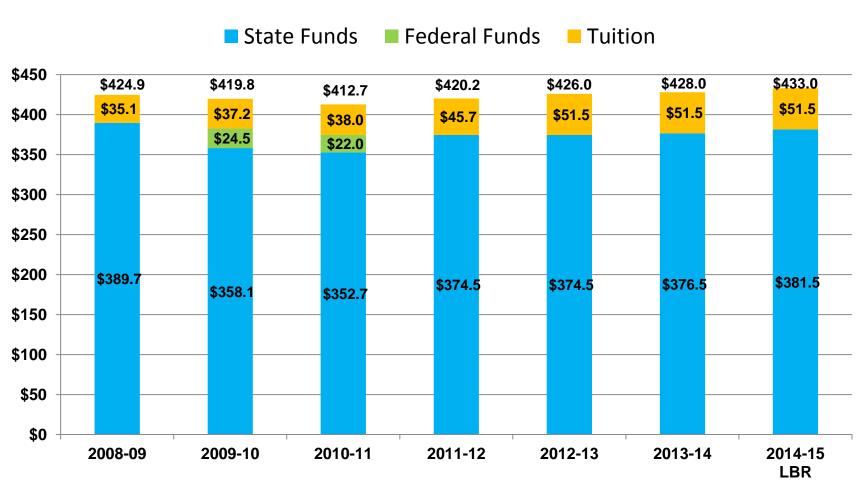
Career and Adult Education

Career and Adult Education 2014-15 Overview

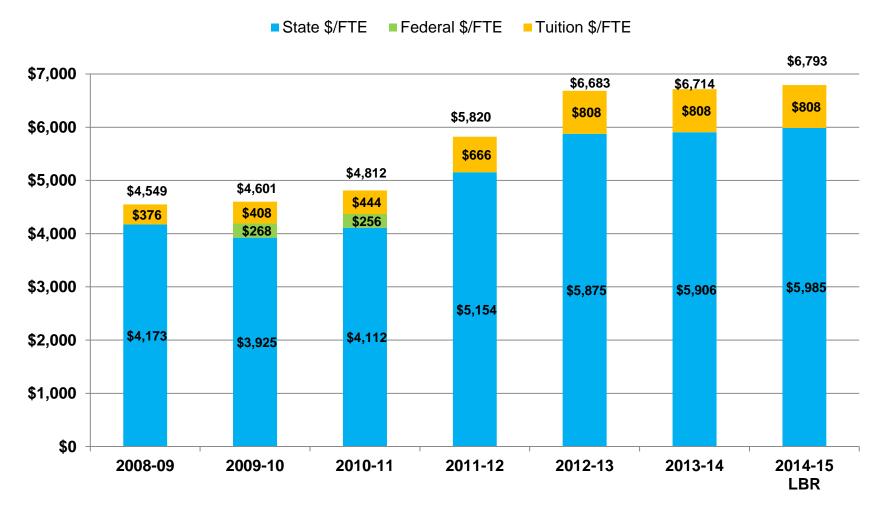
		Performance		
	Workforce	Based	Other	Total
	Development	Incentives	Categories	Request
2013-14 Appropriation	348,996,628	4,982,722	136,181,845	490,161,195
SBE Incremental Requust	-	5,017,278	-	5,017,278
2014-15 Total Funds Requested	348,996,628	10,000,000	136,181,845	495,178,473
% Increase over 2013-14 Appropriation	0.00%	100.69%	0.00%	1.02%

Career and Adult Education Total Funds by Source

(Workforce Development, Targeted Industry Certification and Performance Funds)



Career and Adult Education Funding per FTE by Source



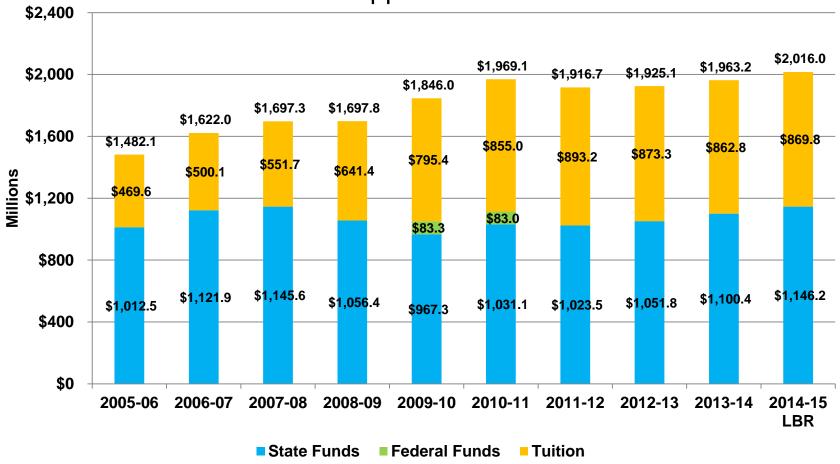
Florida Colleges

Florida College System 2014-15 Overview

Florida College System Program Fund				
2013-14 Program Fund Appropriations	1,100,388,710			
Deduction of Nonrecurring Special Projects	(4,176,287)			
Workload Adjustment - Operating Cost of New Facilities	1,955,461			
Program Fund Increase	15,000,000			
Florida First in Education - Performance Initiative	15,000,000			
Dual Enrollment	18,000,000			
2014-15 Total Funds Requested	1,146,167,884			
Other Programs				
2013-14 Administered Programs Appropriations (Comm. On Community Svc, FL Virtual Campus)	17,813,425			
Transfer of Data Processing Services	(50,400)			
All Programs				
2014-15 Total State Support	1,163,930,909			
% Increase over 2013-14 Appropriation	4.09%			

Florida College System College System Program Funds by Source

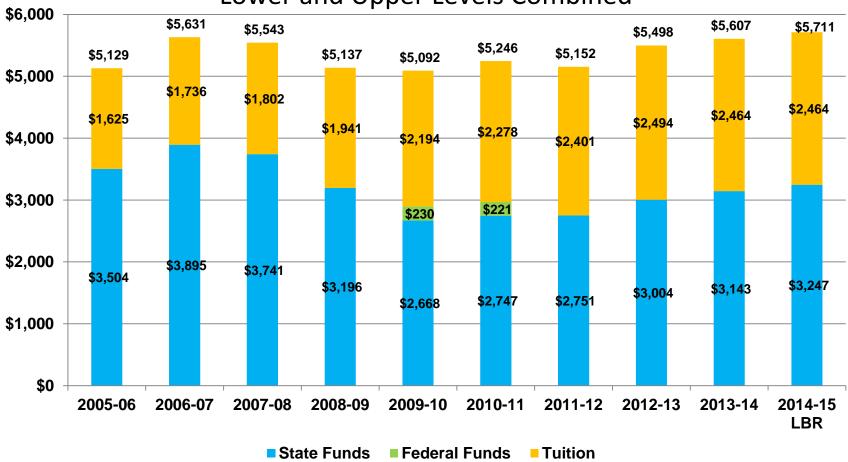
Lower and Upper Levels Combined




Note: Amounts reflect appropriations for CCPF/FCSPF (all years), upper level categorical appropriations (2004-05 through 2009-10) and Performance Based Incentives (through 2008-09). State funds include General Revenue and Educational Enhancement Trust Fund. Tuition includes tuition, out-of-state fees, and technology fees. Tuition amounts for 2013-14 and 2014-15 are estimated based on 2012-13 FTE-3. 2013-14 and 2014-15 includes no legislative tuition increase and uses an enrollment projection. Totals may not add due to rounding.

Florida College System College System Program Funds per FTE





Note: Amounts reflect appropriations for CCPF/FCSPF (all years), upper level categorical appropriations (2004-05 through 2009-10) and Performance Based Incentives (through 2008-09). State funds include General Revenue and Educational Enhancement Trust Fund. Tuition includes tuition, out-of-state fees, and technology fees. Tuition amounts for 2013-14 and 2014-15 are estimated based on 2012-13 FTE-3. 2013-14 and 2014-15 includes no legislative tuition increase and uses an enrollment projection. Totals may not add due to rounding.





□ Vocational Rehabilitation total request of \$203.8 million to continue to provide services to 57,500 clients in 80 district offices

☐ Blind Services total request of \$52.1 million to continue to provide services to 11,187 clients in 10 district offices

Fixed Capital Outlay 2014-15 Overview

	2013-14	2014-15	
	Legislative	SBE	Increase/
Fixed Capital Outlay	Appropriation	Request	(Decrease)
Maintenance, Repair, Renovation, and Remodeling	183,928,720	191,216,138	7,287,418
Lab Schools	2,715,022	4,798,454	2,083,432
Special Facility Construction Account	7,870,913	37,013,188	29,142,275
Debt Service	1,369,061,975	1,349,380,293	(19,681,682)
CO&DS Motor Vehicle License Revenues	28,000,000	28,000,000	1
Completed Projects	9,500,000	1	(9,500,000)
Florida College Projects	41,510,867	46,186,264	4,675,397
SUS Capital Improvement Fee	70,000,000	151,123,760	81,123,760
State University System Projects	57,495,391	62,622,030	5,126,639
Total Fixed Capital Outlay	1,770,082,888	1,870,340,127	100,257,239

Maintenance, Repair, Renovation, and Remodeling 2014-15 Overview

	2013-14	2014-15	
	Legislative	SBE	Increase/
	Appropriation	Request	(Decrease)
K-12 Public Schools	6,000,000	40,500,000	34,500,000
Charter Schools	90,604,553	90,604,553	1
Florida School for the Deaf and Blind	1,222,123	1,057,989	(164,134)
Florida College System	41,665,147	22,803,681	(18,861,466)
State University System	44,436,897	34,004,165	(10,432,732)
Public Broadcasting	-	2,245,750	2,245,750
Total	183,928,720	191,216,138	7,287,418

Special Facility Construction Account Projects 2014-15 Overview

Total	\$37.013.188
New Levy County Middle/High School	\$11,471,709
and Renovation	\$ 8,444,204
Madison County High School Repair	
New Washington County Elementary School	\$ 9,226,362
New Glades County Middle/High School	\$ 7,870,913

2014-15 Operating and Fixed Capital Outlay Legislative Budget Request Summary

	2013-14	Increase in GR		2014-15
	Legislative	and Other	Reduction in	SBE
	Appropriation	Funds	Federal Grants	Request
K-12	12,501,821,400	138,870,762	(249,826,120)	12,390,866,042
Career and Adult Education	490,161,195	5,017,278	-	495,178,473
Florida Colleges	1,118,202,135	45,728,774	-	1,163,930,909
Private Colleges & Universities	111,666,044	314,743	-	111,980,787
Student Financial Aid	473,394,959	(40,111,861)	-	433,283,098
State Board of Education	210,205,246	33,602,020	-	243,807,266
Vocational Rehabilitation	203,100,624	649,631	-	203,750,255
Blind Services	51,650,985	445,239	-	52,096,224
Total Operating	15,160,202,588	184,516,586	(249,826,120)	15,094,893,054
Fixed Capital Outlay	1,770,082,888	100,257,239	-	1,870,340,127
Total Operating and				
Fixed Capital Outlay	16,930,285,476	284,773,825	(249,826,120)	16,965,233,181