



Office of Independent Education & Parental Choice

325 West Gaines Street • Suite 522 • Tallahassee, FL • 32399-0400 • 850/245-0502 • www.floridaschoolchoice.org

FLORIDA TAX CREDIT

Scholarship Program

NOVEMBER QUARTERLY REPORT 2009

Tax Credit (CTC) Scholarship Program The Corporate was established to encourage private, voluntary contributions from corporate donors to non-profit scholarship funding organizations that award scholarships to children from low-income families. corporation can receive a dollar-for-dollar tax credit up to 75% of its state income tax liability. In 2009, the program changed its name to the Florida Tax Credit (FTC) Scholarship Program and expanded to provide credits against the insurance premium tax for contributions non-profit scholarship funding organizations. eligible maximum amount the state may award is \$118 million in credits for the 2009-2010 fiscal year. This program expands educational opportunities and school choice for children of families that have limited financial resources.

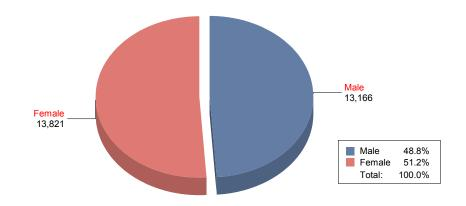
Next quarterly report will be available: February 2010

FTC Student Enrollment by District

DISTRICTID	DISTRICT NAME	SCHOOLS	<u>%</u>	<u>STUDENTS</u>	<u>%</u>
1	ALACHUA	17	1.7%	216	0.8%
2	BAKER				
3	BAY	4	0.4%	21	0.1%
4	BRADFORD	5	0.5%	163	0.6%
5	BREVARD	38	3.8%	813	3.0%
6	BROWARD	82	8.2%	1,856	6.9%
8	CHARLOTTE	7	0.7%	99	0.4%
9	CITRUS	7	0.7%	167	0.6%
10	CLAY	12	1.2%	140	0.5%
11	COLLIER	10	1.0%	78	0.3%
12	COLUMBIA	3	0.3%	78	0.3%
13	DADE	168	16.7%	6,959	25.8%
15 16	DIXIE	1	0.1%	34	0.1%
17	DUVAL ESCAMBIA	85 15	8.5% 1.5%	2,657 401	9.8% 1.5%
18	FLAGLER	2	0.2%	47	0.2%
19	FRANKLIN	1	0.2 %	19	0.1%
20	GADSDEN	3	0.3%	137	0.5%
21	GILCHRIST	1	0.1%	29	0.1%
22	GLADES	•			
24	HAMILTON	2	0.2%	28	0.1%
26	HENDRY	2	0.2%	25	0.1%
27	HERNANDO	8	0.8%	184	0.7%
28	HIGHLANDS	8	0.8%	143	0.5%
29	HILLSBOROUGH	60	6.0%	1,295	4.8%
30	HOLMES				
31	INDIAN RIVER	7	0.7%	80	0.3%
32	JACKSON	2	0.2%	17	0.1%
33	JEFFERSON	1	0.1%	15	0.1%
34	LAFAYETTE	1	0.1%	27	0.1%
35	LAKE	17	1.7%	300	1.1%
36	LEE	23	2.3%	283	1.0%
37 38	LEON	19 2	1.9%	416	1.5%
36 40	LEVY MADISON	2	0.2% 0.2%	28 36	0.1% 0.1%
41	MANATEE	14	1.4%	197	0.7%
42	MARION	17	1.7%	489	1.8%
43	MARTIN	7	0.7%	94	0.3%
44	MONROE	2	0.2%	13	0.0%
45	NASSAU	3	0.3%	53	0.2%
46	OKALOOSA	5	0.5%	168	0.6%
47	OKEECHOBEE	1	0.1%	17	0.1%
48	ORANGE	84	8.4%	3,360	12.5%
49	OSCEOLA	19	1.9%	996	3.7%
50	PALM BEACH	35	3.5%	683	2.5%
51	PASCO	16	1.6%	267	1.0%
52	PINELLAS	55	5.5%	709	2.6%
53	POLK	33	3.3%	711	2.6%
54	PUTNAM	3	0.3%	113	0.4%
55	ST. JOHNS	4	0.4%	107	0.4%
56 57	ST. LUCIE	6	0.6%	174	0.6%
57 58	SANTA ROSA SARASOTA	2 17	0.2% 1.7%	25 176	0.1% 0.7%
59	SEMINOLE	26	2.6%	563	2.1%
60	SUMTER	1	0.1%	19	0.1%
61	SUWANNEE	3	0.1%	144	0.1%
62	TAYLOR	Ŭ	0.070		3.070
64	VOLUSIA	26	2.6%	1,061	3.9%
65	WAKULLA	2	0.2%	28	0.1%
66	WALTON				
67	WASHINGTON				
TOTAL:	61	1,003	100.0%	26,987	100.0%

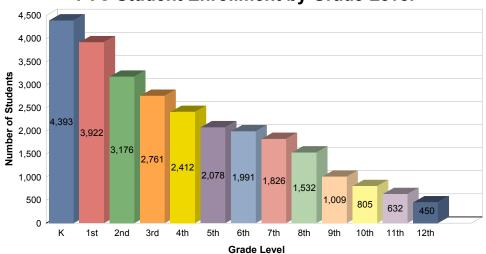
Note: Blanks indicate less than 11 students per district and are not displayed but calculated in total in order to protect student confidentiality.

FTC Student Enrollment by Gender



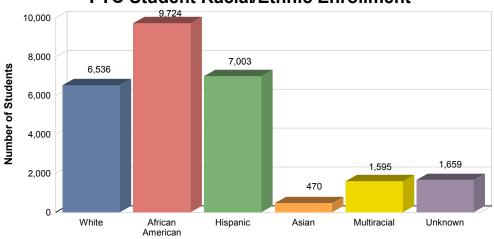
Total:	26,987	100.0%
Female	13,821	51.2%
Male	13,166	48.8%
<u>GENDER</u>	<u>STUDENTS</u>	<u>PERCENTAGE</u>

FTC Student Enrollment by Grade Level



GRADE LEVEL	<u>STUDENTS</u>	<u>PERCENTAGE</u>
K	4,393	16.3%
1st	3,922	14.5%
2nd	3,176	11.8%
3rd	2,761	10.2%
4th	2,412	8.9%
5th	2,078	7.7%
6th	1,991	7.4%
7th	1,826	6.8%
8th	1,532	5.7%
9th	1,009	3.7%
10th	805	3.0%
11th	632	2.3%
12th	450	1.7%
Total:	26,987	100.0%

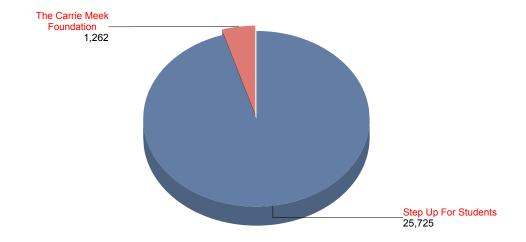
FTC Student Racial/Ethnic Enrollment



Racial/Ethnic Groups

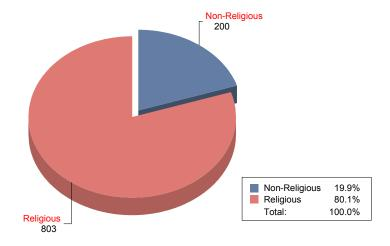
<u>RACE</u>	<u>STUDENTS</u>	<u>PERCENTAGE</u>	
White	6,536	24.2%	
African American	9,724	36.0%	
Hispanic	7,003	25.9%	
Asian	470	1.7%	
Multiracial	1,595	5.9%	
Unknown	1,659	6.1%	
Total:	26,987	100.0%	

FTC Enrollment by Scholarship Funding Organization (SFO)



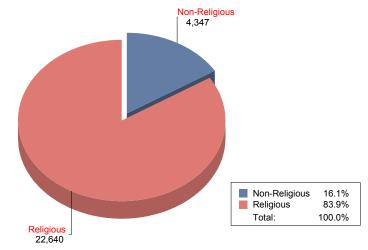
Total:	26,987	100.0%
The Carrie Meek Foundation	1,262	4.7%
Step Up For Students	25,725	95.3%
<u>SFO</u>	<u>STUDENTS</u>	PERCENTAGE

Private Schools Participating in FTC by Type



Grand Total:	1,003	100.0%
Religious	803	80.1%
Non-Religious	200	19.9%
SCHOOL TYPE	<u>SCHOOLS</u>	<u>PERCENTAGE</u>

FTC Student Enrollment by Type of Private School



Grand Total:	26,987	100.0%
Religious	22,640	83.9%
Non-Religious	4,347	16.1%
SCHOOL TYPE	<u>STUDENTS</u>	<u>PERCENTAGE</u>