

# CORPORATE TAX CREDIT

# Scholarship Program

## OCTOBER REPORT 2005

The Corporate Tax Credit Scholarship Program was established to encourage private, voluntary contributions from corporate donors to non-profit scholarship funding organizations that award scholarships to children from low-income families. A corporation can receive a dollar for dollar tax credit up to 75% of its state income tax liability, and the state may award a maximum of \$88 million in credits each year. This program expands educational opportunities and school choice for children of families that have limited financial resources.

This report is based on students who received September payments for the 2005-2006 school year.

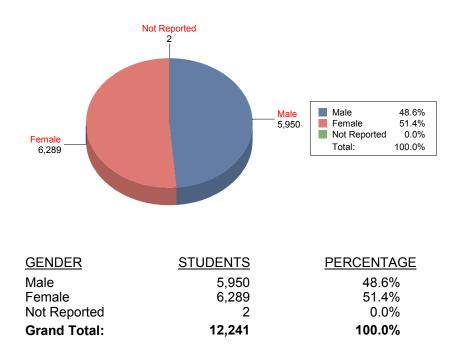
Next issue will be available: December 2005

### **CTC Student Enrollment By District**

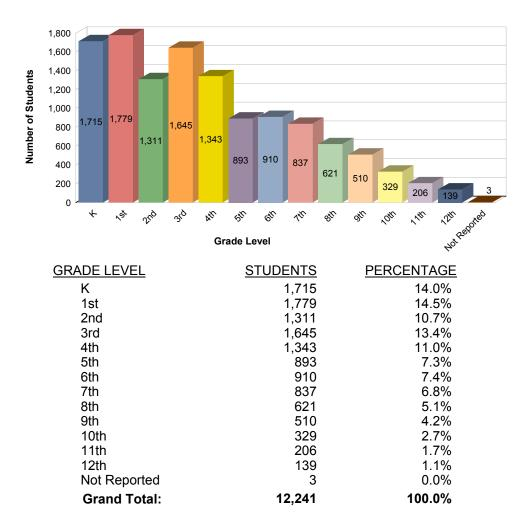
DISTRICTID 1 2	<u>DISTRICT NAME</u> ALACHUA BAKER	<u>STUDENTS</u> 116	PERCENTAGE 0.9%
		04	0.00/
3	BAY	21	0.2%
4	BRADFORD	37	0.3%
5	BREVARD	347	2.8%
6	BROWARD	652	5.3%
8	CHARLOTTE	24	0.2%
9	CITRUS	94	0.8%
10	CLAY	94	0.8%
11	COLLIER	48	0.4%
12	COLUMBIA	43	0.4%
13	DADE	2,564	20.9%
16	DUVAL	1,522	12.4%
17	ESCAMBIA	152	1.2%
18	FLAGLER	28	0.2%
19	FRANKLIN	14	0.1%
20	GADSDEN	85	0.7%
21	GILCHRIST		
24	HAMILTON	13	0.1%
27	HERNANDO	53	0.4%
28	HIGHLANDS	18	0.1%
29	HILLSBOROUGH	627	5.1%
30	HOLMES		
31	INDIAN RIVER		
32	JACKSON		
33	JEFFERSON	24	0.2%
34	LAFAYETTE	21	0.270
35	LAKE	139	1.1%
36	LEE	123	1.0%
37	LEON	244	2.0%
38	LEVY	14	0.1%
39	LIBERTY	14	0.170
40	MADISON	19	0.2%
41	MANATEE	112	0.2%
42	MARION	191	1.6%
43	MARTIN	31	0.3%
44	MONROE	22	0.2%
45	NASSAU	27	0.2%
46	OKALOOSA	70	0.2%
40	OKEECHOBEE	22	0.2%
47	ORANGE	2,242	18.3%
49	OSCEOLA	412	3.4%
49 50		255	
50	PALM BEACH PASCO	255 77	2.1% 0.6%
	PINELLAS		2.3%
52 53	PINELLAS	280 252	2.3%
53		47	
55	PUTNAM ST JOHNS	47 30	0.4%
			0.2%
56 57	ST LUCIE SANTA ROSA	76 49	0.6% 0.4%
58	SARASOTA	55	0.4%
59	SEMINOLE	384	3.1%
60			0 40/
61	SUWANNEE	55	0.4%
64	VOLUSIA	391	3.2%
65	WAKULLA		
66 67	WALTON		
67	WASHINGTON		
Grand	d Total:	12,241	100.0%

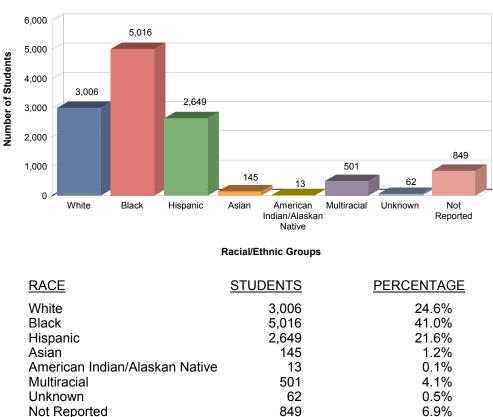
Blanks indicate less than 11 students per district and are not displayed in order to protect student confidentiality.

#### **CTC Students Enrollment by Gender**



#### **CTC Students Enrollment by Grade Level**





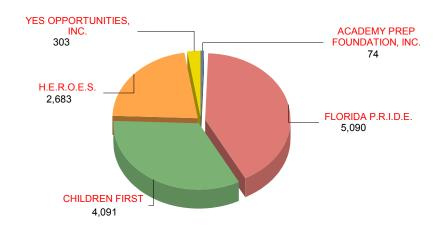
#### **CTC Students Racial/Ethnic Enrollment**

#### CTC Students Enrollment by Scholarship Funding Organization (SFO)

12,241

100.0%

Grand Total:



<u>SFO</u>	STUDENTS	PERCENTAGE
ACADEMY PREP FOUNDATION, INC.	74	0.6%
FLORIDA P.R.I.D.E.	5,090	41.6%
CHILDREN FIRST	4,091	33.4%
H.E.R.O.E.S.	2,683	21.9%
YES OPPORTUNITIES, INC.	303	2.5%
Grand Total:	12,241	100.0%