



325 West Gaines Street • Suite 522 • Tallahassee, FL • 32399-0400 • 850/245-0502 • www.floridaschoolchoice.org

CORPORATE TAX CREDIT

Scholarship Program

JUNE REPORT 2006

The Corporate Tax Credit Scholarship Program was established to encourage private, voluntary contributions from corporate donors to non-profit scholarship funding organizations that award scholarships to children from low-income families. A corporation can receive a dollar for dollar tax credit up to 75% of its state income tax liability, and the state may award a maximum of \$88 million in credits each year. This program expands educational opportunities and school choice for children of families that have limited financial resources.

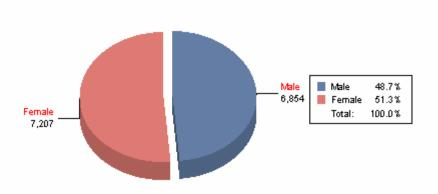
This report is based on student participation statistics through June of the 2005-2006 school year.

Next issue will be available: September 2006

CTC Student Enrollment by District

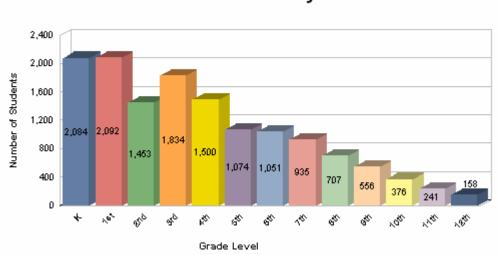
DISTRICTID	DISTRICT NAME	SCHOOLS	<u>%</u>	STUDENTS	<u>%</u>
1	ALACHUA	14	1.6%	125	0.9%
3	BAY	3	0.3%	19	0.1%
4	BRADFORD	4	0.4%	52	0.4%
5	BREVARD	34	3.8%	422	3.0%
6	BROWARD	65	7.3%	815	5.8%
8	CHARLOTTE	8	0.9%	30	0.2%
9	CITRUS	7	0.8%	99	0.7%
10	CLAY	11	1.2%	104	0.7%
11	COLLIER	9	1.0%	47	0.3%
12	COLUMBIA	4	0.4%	51	0.4%
13	DADE	141	15.8%	3,060	21.8%
14	DE SOTO			-,	
16	DUVAL	80	8.9%	1,616	11.5%
17	ESCAMBIA	14	1.6%	223	1.6%
18	FLAGLER	2	0.2%	28	0.2%
19	FRANKLIN	1	0.1%	18	0.1%
20	GADSDEN	2	0.2%	53	0.4%
24	HAMILTON	_ 1	0.1%	13	0.1%
26	HENDRY	•	0,0		011,0
27	HERNANDO	8	0.9%	61	0.4%
28	HIGHLANDS	6	0.7%	23	0.2%
29	HILLSBOROUGH	56	6.3%	657	4.7%
30	HOLMES	00	0.070	001	7.770
31	INDIAN RIVER				
32	JACKSON				
33	JEFFERSON				
35	LAKE	13	1.5%	150	1.1%
36	LEE	22	2.5%	132	0.9%
37	LEON	19	2.1%	310	2.2%
38	LEVY	1	0.1%	14	0.1%
40	MADISON	2	0.1%	26	0.1%
41	MANATEE	13	1.5%	114	0.2%
42	MARION				
		15	1.7%	176	1.3%
43	MARTIN MONROE	7	0.8%	55	0.4%
44		2	0.2%	22	0.2%
45	NASSAU	3	0.3%	23	0.2%
46	OKALOOSA	6	0.7%	87	0.6%
47	OKEECHOBEE	00	0.00/	0.540	47.00/
48	ORANGE	86	9.6%	2,518	17.9%
49	OSCEOLA	17	1.9%	543	3.9%
50	PALM BEACH	33	3.7%	303	2.2%
51	PASCO	15	1.7%	104	0.7%
52	PINELLAS	49	5.5%	443	3.2%
53	POLK	31	3.5%	305	2.2%
54	PUTNAM	4	0.4%	53	0.4%
55	ST. JOHNS	3	0.3%	27	0.2%
56	ST. LUCIE	8	0.9%	100	0.7%
58	SARASOTA	11	1.2%	62	0.4%
59	SEMINOLE	25	2.8%	431	3.1%
60	SUMTER	_			
61	SUWANNEE	3	0.3%	48	0.3%
64	VOLUSIA	26	2.9%	439	3.1%
65	WAKULLA				
66	WALTON				
Grand Total:	54	895	100.0%	14,061	100.0%



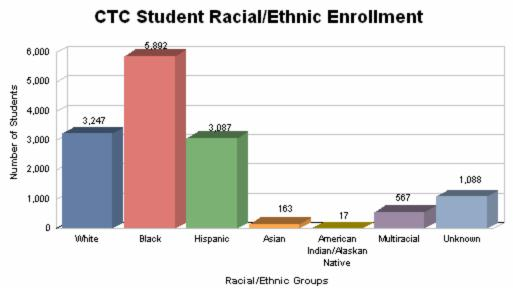


Grand Total:	14,061	100.0%
Female	7,207	51.3%
Male	6,854	48.7%
<u>GENDER</u>	<u>STUDENTS</u>	<u>PERCENTAGE</u>

CTC Student Enrollment by Grade Level



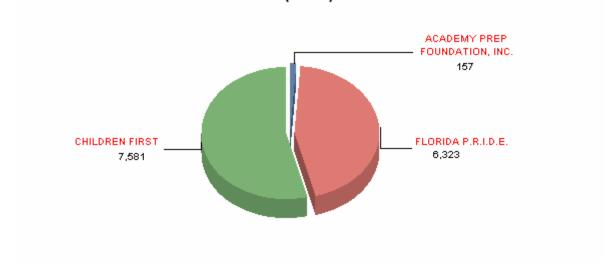
GRADE LEVEL	<u>STUDENTS</u>	PERCENTAGE
K	2,084	14.8%
1st	2,092	14.9%
2nd	1,453	10.3%
3rd	1,834	13.0%
4th	1,500	10.7%
5th	1,074	7.6%
6th	1,051	7.5%
7th	935	6.6%
8th	707	5.0%
9th	556	4.0%
10th	376	2.7%
11th	241	1.7%
12th	158	1.1%
Grand Total:	14,061	100.0%



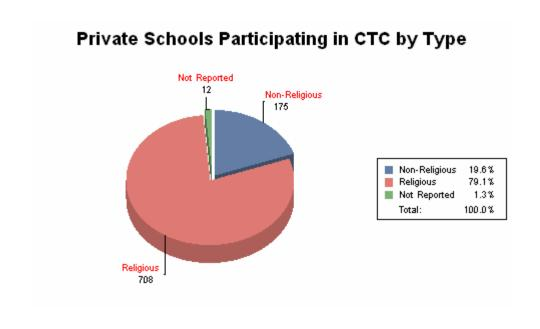
Racial/Ethnic Group:	Racia	l/Ethnic	Groups
----------------------	-------	----------	--------

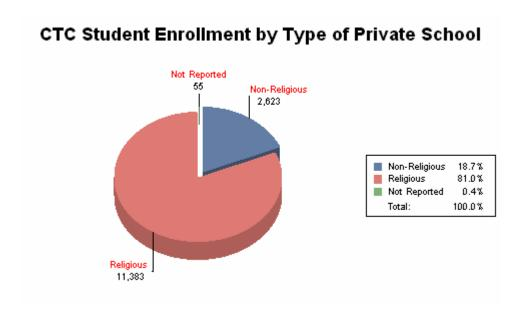
RACE	<u>STUDENTS</u>	<u>PERCENTAGE</u>
White Black Hispanic Asian	3,247 5,892 3,087 163	23.1% 41.9% 22.0% 1.2%
American Indian/Alaskan Native	17	0.1%
Multiracial	567	4.0%
Unknown	1,088	7.7%
Grand Total:	14,061	100.0%

CTC Student Enrollment by Scholarship Funding Organization (SFO)



Grand Total:	14,061	100.0%
CHILDREN FIRST	7,581	53.9%
FLORIDA P.R.I.D.E.	6,323	45.0%
ACADEMY PREP FOUNDATION, INC.	157	1.1%
<u>SFO</u>	<u>STUDENTS</u>	<u>PERCENTAGE</u>





Grand Total:	895	100.0%	14,061	100.0%
Not Reported	12	1.3%	55	0.4%
Religious	708	79.1%	11,383	81.0%
Non-Religious	175	19.6%	2,623	18.7%
SCHOOL TYPE	<u>SCHOOLS</u>	<u>%</u>	<u>STUDENTS</u>	<u>%</u>