



Office of Independent Education & Parental Choice

325 West Gaines Street • Suite 522 • Tallahassee, FL • 32399-0400 • 850/245-0502 • www.floridaschoolchoice.org

CORPORATE TAX CREDIT

Scholarship Program

FEBRUARY QUARTERLY REPORT 2009

The Corporate Tax Credit (CTC) Scholarship Program was established to encourage private, voluntary contributions from corporate donors to non-profit scholarship funding organizations that award scholarships to children from low-income families. A corporation can receive a dollar-for-dollar tax credit up to 75% of its state income tax liability, and the state may award a maximum of \$118 million in credits for the 2008-09 fiscal year. This program expands educational opportunities and school choice for children of families that have limited financial resources.

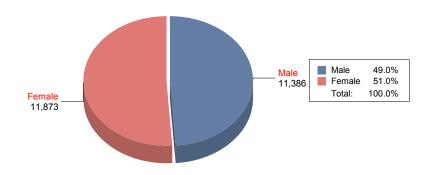
Next quarterly report will be available: July 2009

CTC Student Enrollment by District

DISTRICTID	DISTRICT NAME	SCHOOLS	<u>%</u>	<u>STUDENTS</u>	<u>%</u>
1	ALACHUA	17	1.7%	195	0.8%
2	BAKER				
3	BAY	5	0.5%	35	0.2%
4	BRADFORD	6	0.6%	94	0.4%
5	BREVARD	41	4.1%	751	3.2%
6	BROWARD	81	8.2%	1,474	6.3%
8	CHARLOTTE	8	0.8%	74	0.3%
9	CITRUS	7	0.7%	139	0.6%
10	CLAY	13	1.3%	145	0.6%
11	COLLIER	10	1.0%	49	0.2%
12	COLUMBIA	4	0.4%	110	0.5%
13	DADE	163	16.5%	5,758	24.8%
15	DIXIE	1	0.1%	26	0.1%
16	DUVAL	88	8.9%	2,651	11.4%
17	ESCAMBIA	13	1.3%	336	1.4%
18	FLAGLER	2	0.2%	34	0.1%
19	FRANKLIN				
20	GADSDEN	4	0.4%	128	0.6%
21	GILCHRIST	1	0.1%	26	0.1%
24	HAMILTON	2	0.2%	27	0.1%
26	HENDRY	1	0.1%	16	0.1%
27	HERNANDO	6	0.6%	103	0.4%
28	HIGHLANDS	8	0.8%	107	0.5%
29	HILLSBOROUGH	62	6.3%	1,088	4.7%
30	HOLMES				
31	INDIAN RIVER	6	0.6%	49	0.2%
32	JACKSON	2	0.2%	19	0.1%
33	JEFFERSON				
34	LAFAYETTE	1	0.1%	19	0.1%
35	LAKE	17	1.7%	266	1.1%
36	LEE	20	2.0%	225	1.0%
37	LEON	19	1.9%	434	1.9%
38	LEVY	3	0.3%	26	0.1%
40	MADISON	2	0.2%	34	0.1%
41	MANATEE	13	1.3%	139	0.6%
42	MARION	15	1.5%	361	1.6%
43	MARTIN	6	0.6%	86	0.4%
44	MONROE				
45	NASSAU	3	0.3%	43	0.2%
46	OKALOOSA	5	0.5%	157	0.7%
47	OKEECHOBEE	1	0.1%	20	0.1%
48	ORANGE	82	8.3%	3,138	13.5%
49	OSCEOLA	18	1.8%	962	4.1%
50	PALM BEACH	35	3.5%	534	2.3%
51	PASCO	19	1.9%	195	0.8%
52	PINELLAS	47	4.8%	572	2.5%
53	POLK	33	3.3%	547	2.4%
54	PUTNAM	7	0.7%	155	0.7%
55	ST. JOHNS	5	0.5%	82	0.4%
56	ST. LUCIE	5	0.5%	124	0.5%
57	SANTA ROSA	2	0.2%	23	0.1%
58	SARASOTA	17	1.7%	109	0.5%
59	SEMINOLE	24	2.4%	523	2.2%
60	SUMTER				
61	SUWANNEE	3	0.3%	129	0.6%
62	TAYLOR				
64	VOLUSIA	24	2.4%	865	3.7%
65	WAKULLA	2	0.2%	13	0.1%
66	WALTON				
TOTAL:	59	988	100.0%	23,259	100.0%

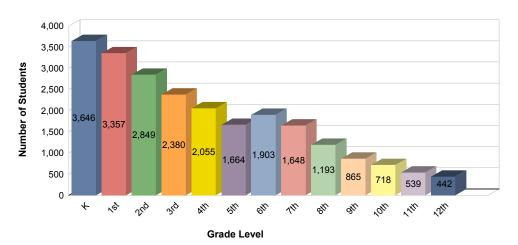
Note: Blanks indicate less than 11 students per district and are not displayed but calculated in total in order to protect student confidentiality.

CTC Student Enrollment by Gender



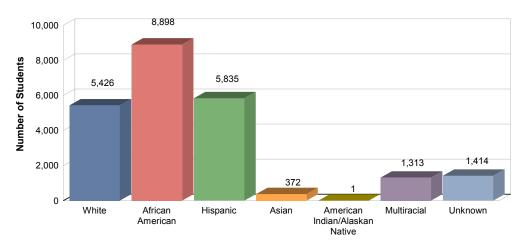
Total:	23,259	100.0%
Female	11,873	51.0%
Male	11,386	49.0%
<u>GENDER</u>	<u>STUDENTS</u>	<u>PERCENTAGE</u>

CTC Student Enrollment by Grade Level



Total:	23,259	100.0%
12th	442	1.9%
11th	539	2.3%
10th	718	3.1%
9th	865	3.7%
8th	1,193	5.1%
7th	1,648	7.1%
6th	1,903	8.2%
5th	1,664	7.2%
4th	2,055	8.8%
3rd	2,380	10.2%
2nd	2,849	12.2%
1st	3,357	14.4%
K	3,646	15.7%
GRADE LEVEL	<u>STUDENTS</u>	<u>PERCENTAGE</u>

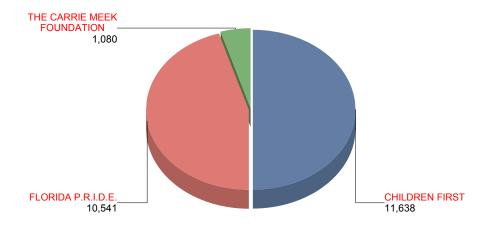
CTC Student Racial/Ethnic Enrollment



Racial/Ethnic Groups

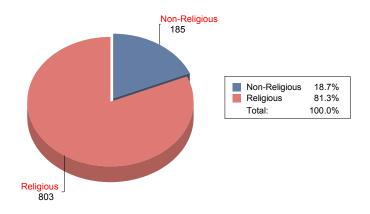
RACE	<u>STUDENTS</u>	PERCENTAGE
White	5,426	23.3%
African American	8,898	38.3%
Hispanic	5,835	25.1%
Asian	372	1.6%
American Indian/Alaskan Native	1	0.0%
Multiracial	1,313	5.6%
Unknown	1,414	6.1%
Total:	23,259	100.0%

CTC Student Enrollment by Scholarship Funding Organization (SFO)



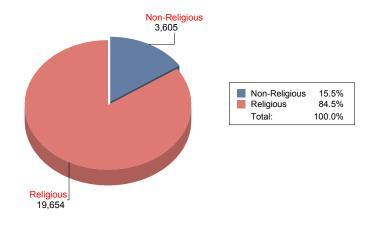
Total:	23,259	100.0%
THE CARRIE MEEK FOUNDATION	1,080	4.6%
FLORIDA P.R.I.D.E.	10,541	45.3%
CHILDREN FIRST	11,638	50.0%
<u>SFO</u>	<u>STUDENTS</u>	<u>PERCENTAGE</u>

Private Schools Participating in CTC by Type



SCHOOL TYPE	<u>SCHOOLS</u>	<u>PERCENTAGE</u>
Non-Religious	185	18.7%
Religious	803	81.3%
Total:	988	100.0%

CTC Student Enrollment by Type of Private School



Total:	23,259	100.0%
Religious	19,654	84.5%
Non-Religious	3,605	15.5%
SCHOOL TYPE	<u>STUDENTS</u>	<u>PERCENTAGE</u>