



325 West Gaines Street • Suite 522 • Tallahassee, FL • 32399-0400 • 850/245-0502 • www.floridaschoolchoice.org

# **CORPORATE TAX CREDIT**

# **Scholarship Program**

# FEBRUARY QUARTERLY REPORT 2007

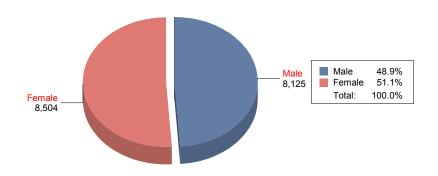
The Corporate Tax Credit (CTC) Scholarship Program was established to encourage private, voluntary contributions from corporate donors to non-profit scholarship funding organizations that award scholarships to children from low-income families. A corporation can receive a dollar for dollar tax credit up to 75% of its state income tax liability, and the state may award a maximum of \$88 million in credits each year. This program expands educational opportunities and school choice for children of families that have limited financial resources.

Next issue will be available: June 2007

# **CTC Student Enrollment by District**

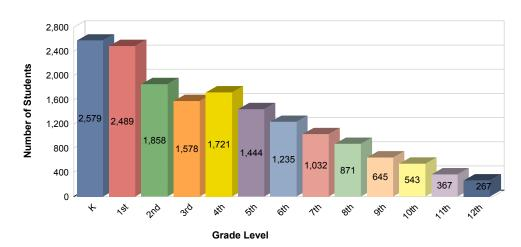
DISTRICTID	DISTRICT NAME	SCHOOLS	<u>%</u>	STUDENTS	<u>%</u>
1	ALACHUA	13	1.4%	124	0.7%
3	BAY	3	0.3%	33	0.2%
4	BRADFORD	4	0.4%	55	0.3%
5	BREVARD	35	3.8%	478	2.9%
6	BROWARD	72	7.8%	962	5.8%
8	CHARLOTTE	6	0.6%	47	0.3%
9	CITRUS	8	0.9%	99	0.6%
10	CLAY	12	1.3%	136	0.8%
11	COLLIER	7	0.8%	38	0.2%
12	COLUMBIA	4	0.4%	71	0.4%
13	DADE	149	16.1%	4,124	24.8%
14	DE SOTO				
16	DUVAL	82	8.9%	1,953	11.7%
17	ESCAMBIA	14	1.5%	233	1.4%
18	FLAGLER	2	0.2%	26	0.2%
19	FRANKLIN				
20	GADSDEN	2	0.2%	68	0.4%
21	GILCHRIST				
22	GLADES				
24	HAMILTON	1	0.1%	15	0.1%
26	HENDRY	ı	0.170	13	0.170
27	HERNANDO	7	0.8%	86	0.5%
		7			
28	HIGHLANDS		0.8%	37	0.2%
29	HILLSBOROUGH	66	7.1%	730	4.4%
30	HOLMES				
31	INDIAN RIVER	3	0.3%	12	0.1%
32	JACKSON	2	0.2%	16	0.1%
33	JEFFERSON				
35	LAKE	14	1.5%	170	1.0%
36	LEE	21	2.3%	153	0.9%
37	LEON	20	2.2%	376	2.3%
38	LEVY	2	0.2%	28	0.2%
40	MADISON	2	0.2%	23	0.1%
41	MANATEE	12	1.3%	134	0.8%
42	MARION	14	1.5%	266	1.6%
43	MARTIN	6	0.6%	55	0.3%
44	MONROE	1	0.1%	12	0.1%
45	NASSAU	3	0.3%	23	0.1%
		_		131	
46	OKALOOSA	6	0.6%	131	0.8%
47	OKEECHOBEE	0.5	0.00/	2.500	45.00/
48	ORANGE	85 43	9.2%	2,500	15.0%
49	OSCEOLA	17	1.8%	692	4.2%
50	PALM BEACH	36	3.9%	464	2.8%
51	PASCO	17	1.8%	146	0.9%
52	PINELLAS	46	5.0%	432	2.6%
53	POLK	33	3.6%	389	2.3%
54	PUTNAM	4	0.4%	70	0.4%
55	ST. JOHNS	3	0.3%	24	0.1%
56	ST. LUCIE	7	0.8%	88	0.5%
58	SARASOTA	13	1.4%	65	0.4%
59	SEMINOLE	26	2.8%	393	2.4%
60	SUMTER	1	0.1%	22	0.1%
61	SUWANNEE	3	0.3%	70	0.4%
62	TAYLOR	•	0.070	. •	2.170
64	VOLUSIA	24	2.6%	507	3.0%
65	WAKULLA	<b>∠</b> ¬	2.070	501	3.0 /0
66	WALTON				
Grand Total	al: 57	926	100.0%	16,629	100.0%

# **CTC Student Enrollment by Gender**



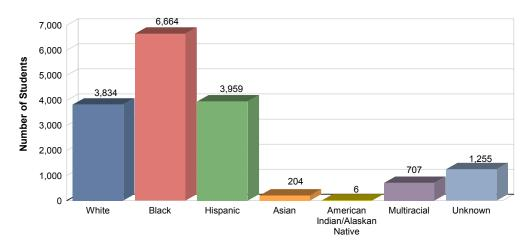
Grand Total:	16,629	100.0%
Female	8,504	51.1%
Male	8,125	48.9%
<u>GENDER</u>	<u>STUDENTS</u>	<b>PERCENTAGE</b>

## **CTC Student Enrollment by Grade Level**



<b>GRADE LEVEL</b>	<b>STUDENTS</b>	<b>PERCENTAGE</b>
K	2,579	15.5%
1st	2,489	15.0%
2nd	1,858	11.2%
3rd	1,578	9.5%
4th	1,721	10.3%
5th	1,444	8.7%
6th	1,235	7.4%
7th	1,032	6.2%
8th	871	5.2%
9th	645	3.9%
10th	543	3.3%
11th	367	2.2%
12th	267	1.6%
Grand Total:	16,629	100.0%

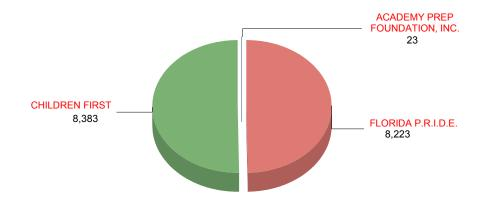
#### **CTC Student Racial/Ethnic Enrollment**



#### Racial/Ethnic Groups

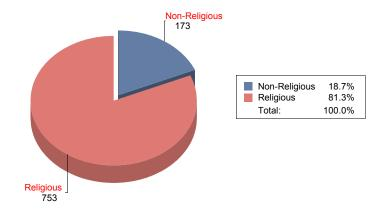
RACE	<u>STUDENTS</u>	<u>PERCENTAGE</u>
White Black	3,834 6,664	23.1% 40.1%
Hispanic	3,959	23.8%
Asian	204	1.2%
American Indian/Alaskan Native	6	0.0%
Multiracial	707	4.3%
Unknown	1,255	7.5%
Grand Total:	16,629	100.0%

# CTC Student Enrollment by Scholarship Funding Organization (SFO)



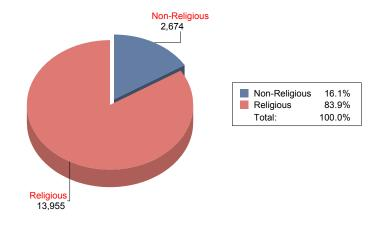
<u>SFO</u>	<u>STUDENTS</u>	<u>PERCENTAGE</u>
ACADEMY PREP FOUNDATION, INC.	23	0.1%
FLORIDA P.R.I.D.E.	8,223	49.4%
CHILDREN FIRST	8,383	50.4%
Grand Total:	16,629	100.0%

## **Private Schools Participating in CTC by Type**



SCHOOL TYPE	<u>SCHOOL</u>	<b>PERCENTAGE</b>
Non-Religious	173	18.7%
Religious	753	81.3%
<b>Grand Total:</b>	926	100.0%

## **CTC Student Enrollment by Type of Private School**



Grand Total:	16,629	100.0%	
Religious	13,955	83.9%	
Non-Religious	2,674	16.1%	
SCHOOL TYPE	<b>STUDENTS</b>	<u>PERCENTAGE</u>	