

Florida Tax Credit Scholarship Program

November 2020 Quarterly Report

The Florida Tax Credit (FTC) Scholarship Program was established in 2001 to encourage private, voluntary contributions from corporate donors to non-profit scholarship funding organizations (SFOs) that award scholarships to children from low-income families. Two Scholarship Funding Organizations (SFOs) are approved to participate for the 2020-21 school year. A corporation can receive a dollar-fordollar tax credit up to 100% of its state income tax liability. The program also includes credits against the insurance premium tax for contributions to eligible non-profit SFOs, credits against severance taxes on oil and gas production, self-accrued sales tax liabilities of direct pay permit holders, and alcoholic beverage taxes on beer, wine, and spirits. The maximum amount the state may award is \$873 million in credits for the 2020-21 fiscal year. This program expands educational opportunities and school choice for children of families that have limited financial resources.

This report contains private school and student statistics for the September 2020 and November 2020 payment periods of the 2020-21 school year. Percentages are rounded.

The next quarterly report will be available: February 2021

Office of Independent Education and Parental Choice

Phone: (850) 245-0502 Toll-free Hotline: 1(800) 447-1636 www.floridaschoolchoice.org

FIC	Student Partic	sipation and	a Fundir	ig by District	
DISTRICTID	DISTRICT NAME	STUDENTS	STU%	TOTAL FUNDED	FUND%
1	ALACHUA	881	0.88%	2,755,204	0.87%
2	BAKER	74	0.07%	248,663	0.08%
3	BAY	148	0.15%	469,324	0.15%
4	BRADFORD	145	0.14%	418,020	0.13%
5	BREVARD	2,336	2.34%	7,146,048	2.25%
6	BROWARD	9,902	9.90%	31,204,852	9.83%
7	CALHOUN				
8	CHARLOTTE	342	0.34%	1,092,996	0.34%
9	CITRUS	522	0.52%	1,642,924	0.52%
10 11	CLAY COLLIER	530 481	0.53%	1,629,404	0.51%
12	COLUMBIA	546	0.48% 0.55%	1,752,254 1,743,399	0.55% 0.55%
12	DADE	23,362	23.36%	76,547,634	24.12%
14	DESOTO	101	0.10%	316,855	0.10%
15	DIXIE	62	0.06%	197,300	0.06%
16	DUVAL	7,671	7.67%	24,276,311	7.65%
17	ESCAMBIA	1,746	1.75%	5,492,594	1.73%
18	FLAGLER	448	0.45%	1,374,683	0.43%
19	FRANKLIN	29	0.03%	54,877	0.02%
20	GADSDEN	446	0.45%	1,469,730	0.46%
21	GILCHRIST	58	0.06%	204,935	0.06%
22	GLADES	26	0.03%	84,984	0.03%
23	GULF	36	0.04%	96,463	0.03%
23	HAMILTON	130	0.13%	456,890	0.14%
25	HARDEE	35	0.03%	110,015	0.03%
26	HENDRY	258	0.26%	813,379	0.26%
27	HERNANDO	822	0.82%	2,322,425	0.73%
28	HIGHLANDS	555	0.55%	1,725,471	0.54%
29	HILLSBOROUGH	5,451	5.45%	17,115,965	5.39%
30	HOLMES	19	0.02%	52,200	0.02%
31	INDIAN RIVER	318	0.32%	1,003,520	0.32%
32	JACKSON	112	0.11%	246,276	0.08%
33	JEFFERSON	85	0.08%	294,205	0.09%
34	LAFAYETTE	41	0.04%	125,494	0.04%
35	LAKE	1,512	1.51%	4,751,710	1.50%
36	LEE	1,250	1.25%	4,050,158	1.28%
37	LEON	810	0.81%	2,437,763	0.77%
38	LEVY	226	0.23%	756,771	0.24%
39	LIBERTY				
40	MADISON	37	0.04%	118,600	0.04%
41	MANATEE	901	0.90%	2,782,558	0.88%
42	MARION	1,883	1.88%	5,796,417	1.83%
43	MARTIN	463	0.46%	1,350,912	0.43%
44	MONROE	84	0.08%	304,417	0.10%
45	NASSAU	231	0.23%	739,275	0.23%
46	OKALOOSA	442	0.44%	1,311,293	0.41%
47	OKEECHOBEE	138	0.14%	417,095	0.13%
48	ORANGE	9,224	9.22%	29,551,615	9.31%
49	OSCEOLA	3,740	3.74%	11,793,813	3.72%
50	PALM BEACH	3,334	3.33%	10,725,969	3.38%
51	PASCO	1,474	1.47%	4,452,841	1.40%
52	PINELLAS	3,539	3.54%	11,348,123	3.58%
53	POLK	3,978	3.98%	12,232,946	3.85%
54	PUTNAM	371	0.37%	1,102,402	0.35%
55	ST. JOHNS	568	0.57%	1,741,766	0.55%
56	ST. LUCIE	1,690	1.69%	5,336,934	1.68%
57	SANTA ROSA	487	0.49%	1,331,149	0.42%
58	SARASOTA	670	0.67%	2,158,880	0.68%
59	SEMINOLE	1,389	1.39%	4,386,248	1.38%
60	SUMTER	98	0.10%	314,733	0.10%
61	SUWANNEE	399	0.40%	1,276,359	0.40%
62	TAYLOR	151	0.15%	514,298	0.16%
63	UNION	34	0.03%	101,877	0.03%
64	VOLUSIA	2,968	2.97%	9,045,768	2.85%
65	WAKULLA	62	0.06%	202,209	0.06%
66	WALTON	64	0.06%	188,365	0.06%
67	WASHINGTON	83	0.08%	240,724	0.08%
TOTAL:	67	100,028	100.00%	317,379,142	100.00%

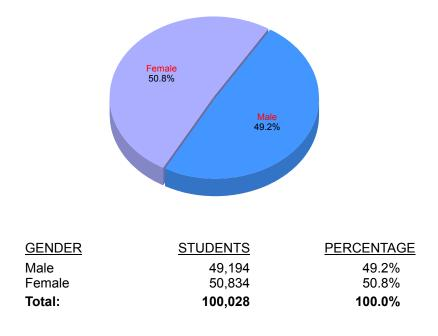
FTC Student Participation and Funding by District

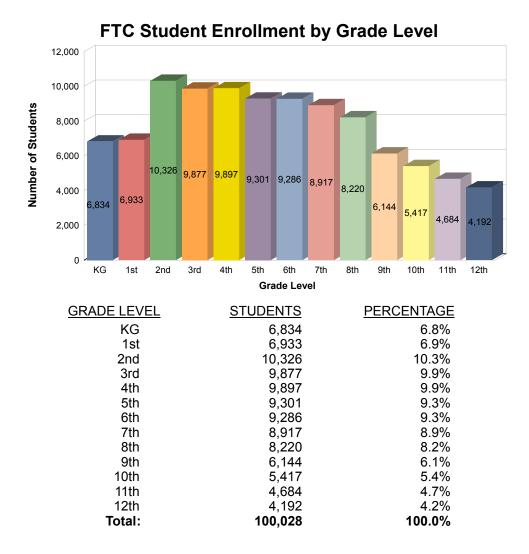
Note: Blanks indicate less than 11 students per district and are not displayed but calculated in total in order to protect student confidentiality.

Private Schools by District Serving FTC Students

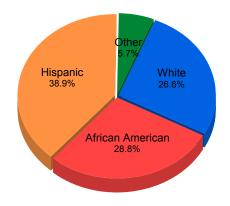
DISTRICT	DISTRICT NAME	SCHOOLS
1	ALACHUA	23
2 3	BAKER BAY	3 6
4	BRADFORD	4
5	BREVARD	59
6	BROWARD	170
7	CALHOUN	0
8	CHARLOTTE	8
9	CITRUS	7
10	CLAY	16
11	COLLIER	15
12 13	COLUMBIA DADE	10 438
13	DESOTO	430
15	DIXIE	2
16	DUVAL	108
17	ESCAMBIA	29
18	FLAGLER	6
19	FRANKLIN	1
20	GADSDEN	3 3
21 22	GILCHRIST	3 1
22	GLADES GULF	1
23	HAMILTON	1 3
25	HARDEE	1
26	HENDRY	3
27	HERNANDO	17
28	HIGHLANDS	9
29	HILLSBOROUGH	98
30	HOLMES	0
31 32	INDIAN RIVER JACKSON	9
32	JEFFERSON	2 3
34	LAFAYETTE	1
35	LAKE	33
36	LEE	29
37	LEON	26
38	LEVY	4
39	LIBERTY	1
40	MADISON	2
41 42	MANATEE MARION	21 32
43	MARTIN	8
44	MONROE	4
45	NASSAU	8
46	OKALOOSA	12
47	OKEECHOBEE	4
48	ORANGE	146
49 50	OSCEOLA	47
50 51	PALM BEACH PASCO	76 33
51	PASCO PINELLAS	33 86
53	POLK	63
54	PUTNAM	5
55	ST. JOHNS	17
56	ST. LUCIE	30
57	SANTA ROSA	10
58 50	SARASOTA	29
59 60	SEMINOLE SUMTER	43 1
61	SUWANNEE	6
62	TAYLOR	2
63	UNION	ō
64	VOLUSIA	50
65	WAKULLA	2
66	WALTON	8
67	WASHINGTON	2
TOTAL:	67	1,900

FTC Student Enrollment by Gender





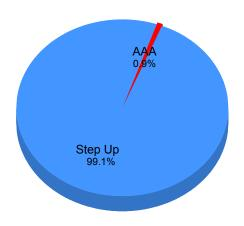
FTC Student Enrollment by Race/Ethnicity



RACE	STUDENTS	PERCENTAGE
White	26,594	26.6%
African American	28,767	28.8%
Hispanic	38,937	38.9%
Other∗	5,730	5.7%
Total:	100,028	100.0%

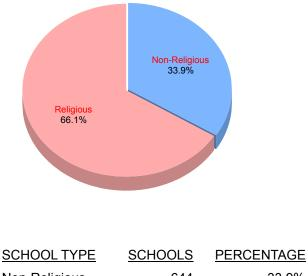
* "Other" include students who are Asian, Native American, Multiracial, and race not reported.

FTC Student Enrollment by SFO



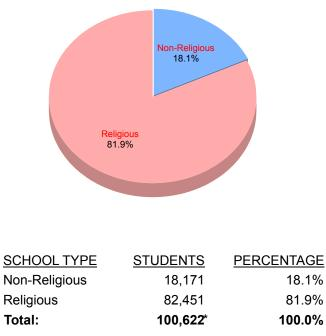
<u>SFO</u>	<u>STUDENTS</u>	PERCENTAGE
Step Up For Students	99,110	99.1%
AAA Scholarship Foundation, LLC	918	0.9%
Total:	100,028	100.0%

Private Schools Participating in FTC by Type



Non-Religious	644	33.9%
Religious	1,256	66.1%
Total:	1,900	100.0%

FTC Student Enrollment by Type of Private School



* Indicates that 594 students (duplicated) attended more than one private school (Religious and Non-Religious) during the September 2020 and November 2020 reporting periods of 2020-21 school Year.