



325 West Gaines Street • Suite 522 • Tallahassee, FL • 32399-0400 • 850/245-0502 • www.floridaschoolchoice.org

CORPORATE TAX CREDIT

Scholarship Program

SEPTEMBER QUARTERLY REPORT 2007

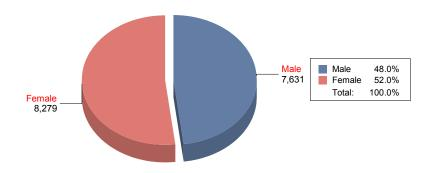
The Corporate Tax Credit (CTC) Scholarship Program was established to encourage private, voluntary contributions from corporate donors to non-profit scholarship funding organizations that award scholarships to children from low-income families. A corporation can receive a dollar-for-dollar tax credit up to 75% of its state income tax liability, and the state may award a maximum of \$88 million in credits each year. This program expands educational opportunities and school choice for children of families that have limited financial resources.

Next quarterly report will be available: November 2007

CTC Student Enrollment by District

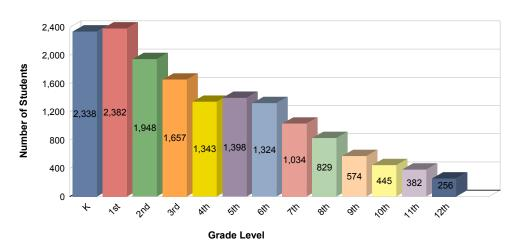
DISTRICTID	DISTRICT NAME	SCHOOLS	<u>%</u>	STUDENTS	<u>%</u>
1	ALACHUA	11	1.3%	155	1.0%
3	BAY	4	0.5%	14	0.1%
4	BRADFORD	4	0.5%	65	0.4%
5	BREVARD	31	3.7%	485	3.0%
6	BROWARD	63	7.5%	770	4.8%
8	CHARLOTTE	6	0.7%	39	0.2%
9	CITRUS	5	0.6%	88	0.6%
10	CLAY	15	1.8%	155	1.0%
11	COLLIER	6	0.7%	33	0.2%
12	COLUMBIA	4	0.5%	108	0.7%
13	DADE	128	15.2%	3,094	19.4%
14	DE SOTO				
15	DIXIE				
16	DUVAL	83	9.9%	2,189	13.8%
17	ESCAMBIA	12	1.4%	242	1.5%
18	FLAGLER	2	0.2%	39	0.2%
19	FRANKLIN				
20	GADSDEN	2	0.2%	87	0.5%
21	GILCHRIST				
24	HAMILTON	1	0.1%	17	0.1%
26	HENDRY				
27	HERNANDO	6	0.7%	70	0.4%
28	HIGHLANDS	8	1.0%	48	0.3%
29	HILLSBOROUGH	59	7.0%	653	4.1%
31	INDIAN RIVER	3	0.4%	12	0.1%
32	JACKSON	2	0.2%	26	0.2%
33	JEFFERSON	_			
34	LAFAYETTE				
35	LAKE	13	1.5%	191	1.2%
36	LEE	19	2.3%	127	0.8%
37	LEON	19	2.3%	405	2.5%
38	LEVY	2	0.2%	22	0.1%
40	MADISON	1	0.1%	17	0.1%
41	MANATEE	10	1.2%	82	0.5%
42	MARION	13	1.5%	267	1.7%
43	MARTIN	6	0.7%	63	0.4%
44	MONROE	Ü	0.770	00	0.470
45	NASSAU	3	0.4%	36	0.2%
46	OKALOOSA	6	0.7%	156	1.0%
47	OKEECHOBEE	O	0.770	100	1.070
48	ORANGE	74	8.8%	2,600	16.3%
49	OSCEOLA	17	2.0%	808	5.1%
50	PALM BEACH	29	3.5%	426	2.7%
51	PASCO	15	1.8%	144	0.9%
52	PINELLAS	37	4.4%	315	2.0%
53	POLK	31	3.7%	345	
54	PUTNAM	5	0.6%	108	2.2% 0.7%
55	ST. JOHNS	3	0.6%	36	0.7 %
56	ST. LUCIE	6	0.4%	118	0.2 %
			1.4%	67	0.7%
58 59	SARASOTA SEMINOLE	12 23	2.7%	410	2.6%
60	SUMTER	23	2.170	410	2.0%
		2	0.49/	00	O E0/
61 63	SUWANNEE	3	0.4%	82	0.5%
62	TAYLOR	25	2 00/	620	2.00/
64 65	VOLUSIA	25	3.0%	628	3.9%
65	WAKULLA				
66 Grand Total:	WALTON 57	840	100.0%	15,910	100.0%
Siana iotal.	31	070	100.0 /0	13,310	100.0 /0

CTC Student Enrollment by Gender



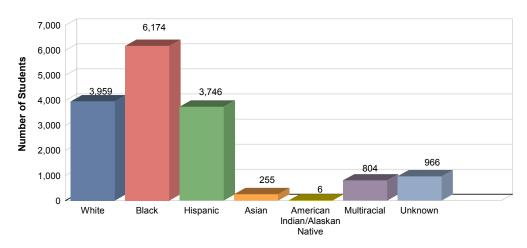
Grand Total:	15,910	100.0%
Female	8,279	52.0%
Male	7,631	48.0%
<u>GENDER</u>	<u>STUDENTS</u>	<u>PERCENTAGE</u>

CTC Student Enrollment by Grade Level



GRADE LEVEL	<u>STUDENTS</u>	PERCENTAGE
K	2,338	14.7%
1st	2,382	15.0%
2nd	1,948	12.2%
3rd	1,657	10.4%
4th	1,343	8.4%
5th	1,398	8.8%
6th	1,324	8.3%
7th	1,034	6.5%
8th	829	5.2%
9th	574	3.6%
10th	445	2.8%
11th	382	2.4%
12th	256	1.6%
Grand Total:	15.910	100.0%

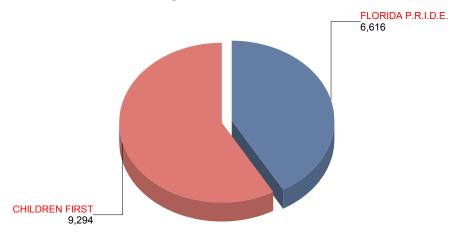
CTC Student Racial/Ethnic Enrollment



Racial/Ethnic Groups

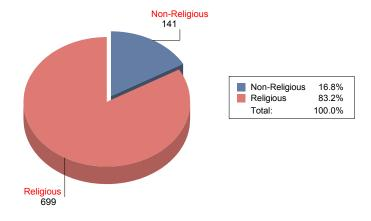
Grand Total:	15,910	100.0%
Unknown	966	6.1%
Multiracial	804	5.1%
American Indian/Alaskan Native	6	0.0%
Asian	255	1.6%
Hispanic	3,746	23.5%
Black	6,174	38.8%
White	3,959	24.9%
RACE	<u>STUDENTS</u>	PERCENTAGE

CTC Student Enrollment by Scholarship Funding Organization (SFO)



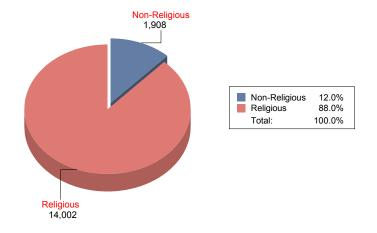
Grand Total:	15,910	100.0%
CHILDREN FIRST	9,294	58.4%
FLORIDA P.R.I.D.E.	6,616	41.6%
<u>SFO</u>	<u>STUDENTS</u>	<u>PERCENTAGE</u>

Private Schools Participating in CTC by Type



Grand Total:	840	100.0%
Religious	699	83.2%
Non-Religious	141	16.8%
SCHOOL TYPE	<u>SCHOOLS</u>	PERCENTAGE

CTC Student Enrollment by Type of Private School



Grand Total:	15,910	100.0%
Religious	14,002	88.0%
Non-Religious	1,908	12.0%
SCHOOL TYPE	<u>STUDENTS</u>	<u>PERCENTAGE</u>