



Office of Independent Education & Parental Choice

325 West Gaines Street • Suite 522 • Tallahassee, FL • 32399-0400 • 850/245-0502 • www.floridaschoolchoice.org

# **CORPORATE TAX CREDIT**

### **Scholarship Program**

# FEBRUARY QUARTERLY REPORT 2008

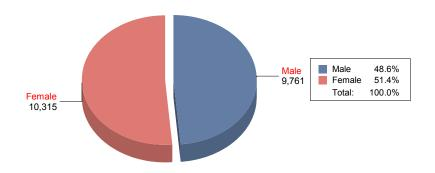
The Corporate Tax Credit (CTC) Scholarship Program was established to encourage private, voluntary contributions from corporate donors to non-profit scholarship funding organizations that award scholarships to children from low-income families. A corporation can receive a dollar-for-dollar tax credit up to 75% of its state income tax liability, and the state may award a maximum of \$88 million in credits each year. This program expands educational opportunities and school choice for children of families that have limited financial resources.

Next quarterly report will be available: June 2008

# **CTC Student Enrollment by District**

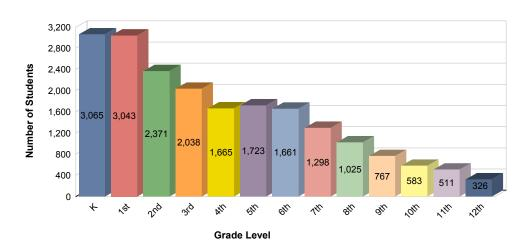
DISTRICTID	DISTRICT NAME	SCHOOLS	<u>%</u>	STUDENTS	<u>%</u>
1	ALACHUA	11	1.2%	163	0.8%
3	BAY	4	0.4%	29	0.1%
4	BRADFORD	4	0.4%	67	0.3%
5	BREVARD	31	3.4%	598	3.0%
6	BROWARD	72	7.9%	1,151	5.7%
8	CHARLOTTE	7	0.8%	75	0.4%
9	CITRUS	6	0.7%	115	0.4%
10	CLAY	14	1.5%	150	0.7%
11	COLLIER	7	0.8%	46	0.7 %
12		4			
	COLUMBIA		0.4%	110	0.5%
13	DADE	148	16.3%	4,811	24.0%
15	DIXIE	1	0.1%	13	0.1%
16	DUVAL	84	9.2%	2,368	11.8%
17	ESCAMBIA	13	1.4%	265	1.3%
18	FLAGLER	2	0.2%	38	0.2%
19	FRANKLIN				
20	GADSDEN	3	0.3%	116	0.6%
21	GILCHRIST	1	0.1%	13	0.1%
24	HAMILTON	1	0.1%	20	0.1%
26	HENDRY				
27	HERNANDO	7	0.8%	101	0.5%
28	HIGHLANDS	8	0.9%	87	0.4%
29	HILLSBOROUGH	65	7.1%	947	4.7%
30	HOLMES				
31	INDIAN RIVER	4	0.4%	19	0.1%
32	JACKSON	2	0.2%	27	0.1%
33	JEFFERSON				
34	LAFAYETTE				
35	LAKE	14	1.5%	214	1.1%
36	LEE	18	2.0%	183	0.9%
37	LEON	18	2.0%	427	2.1%
38	LEVY	2	0.2%	21	0.1%
40	MADISON	2	0.2%	24	0.1%
41	MANATEE	12	1.3%	123	0.6%
42	MARION	13	1.4%	332	1.7%
43	MARTIN	6	0.7%	68	0.3%
44	MONROE	O	0.7 /0	00	0.5 /6
45	NASSAU	3	0.3%	31	0.2%
46 46		6	0.3%	170	
	OKALOOSA	0	0.7%	170	0.8%
47	OKEECHOBEE	70	0.70/	2.005	4.4.40/
48	ORANGE	79	8.7%	2,895	14.4%
49	OSCEOLA	17	1.9%	867	4.3%
50	PALM BEACH	36	4.0%	545	2.7%
51	PASCO	18	2.0%	196	1.0%
52	PINELLAS	45	4.9%	454	2.3%
53	POLK	32	3.5%	507	2.5%
54	PUTNAM	5	0.5%	123	0.6%
55	ST. JOHNS	4	0.4%	40	0.2%
56	ST. LUCIE	6	0.7%	114	0.6%
58	SARASOTA	14	1.5%	92	0.5%
59	SEMINOLE	23	2.5%	465	2.3%
60	SUMTER				
61	SUWANNEE	3	0.3%	97	0.5%
62	TAYLOR				
64	VOLUSIA	24	2.6%	688	3.4%
65	WAKULLA				
66	WALTON				
TOTAL:	57	910	100.0%	20,076	100.0%

# CTC Student Enrollment by Gender



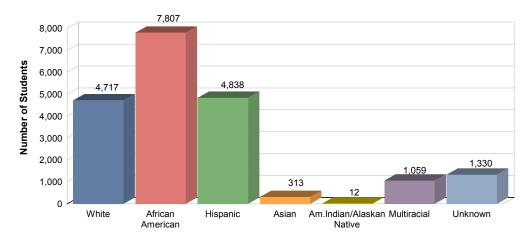
<u>GENDER</u>	<u>STUDENTS</u>	<u>PERCENTAGE</u>
Male	9,761	48.6%
Female	10,315	51.4%
TOTAL:	20,076	100.0%

# **CTC Student Enrollment by Grade Level**



GRADE LEVEL	<u>STUDENTS</u>	<u>PERCENTAGE</u>
K	3,065	15.3%
1st	3,043	15.2%
2nd	2,371	11.8%
3rd	2,038	10.2%
4th	1,665	8.3%
5th	1,723	8.6%
6th	1,661	8.3%
7th	1,298	6.5%
8th	1,025	5.1%
9th	767	3.8%
10th	583	2.9%
11th	511	2.5%
12th	326	1.6%
TOTAL:	20,076	100.0%

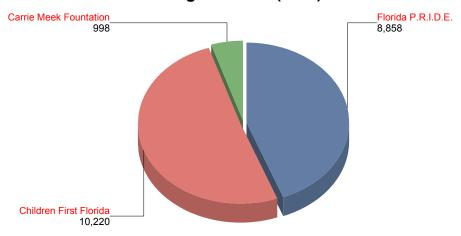
#### **CTC Student Racial/Ethnic Enrollment**



#### Racial/Ethnic Groups

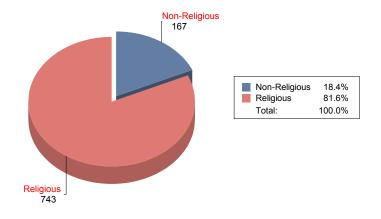
RACE	<u>STUDENTS</u>	<u>PERCENTAGE</u>
White	4,717	23.5%
African American	7,807	38.9%
Hispanic	4,838	24.1%
Asian	313	1.6%
Am.Indian/Alaskan Native	12	0.1%
Multiracial	1,059	5.3%
Unknown	1,330	6.6%
TOTAL:	20,076	100.0%

# CTC Student Enrollment by Scholarship Funding Organization (SFO)



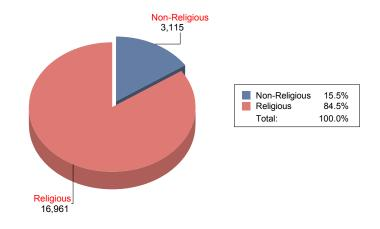
TOTAL:	20,076	100.0%
Carrie Meek Fountation	998	5.0%
Children First Florida	10,220	50.9%
Florida P.R.I.D.E.	8,858	44.1%
<u>SFO</u>	<u>STUDENTS</u>	<u>PERCENTAGE</u>

# **Private Schools Participating in CTC by Type**



TOTAL:	910	100.0%
Religious	743	81.6%
Non-Religious	167	18.4%
SCHOOL TYPE	<u>SCHOOLS</u>	<u>PERCENTAGE</u>

# **CTC Student Enrollment by Type of Private School**



TOTAL:	20,076	100.0%
Religious	16,961	84.5%
Non-Religious	3,115	15.5%
SCHOOL TYPE	<u>STUDENTS</u>	<u>PERCENTAGE</u>