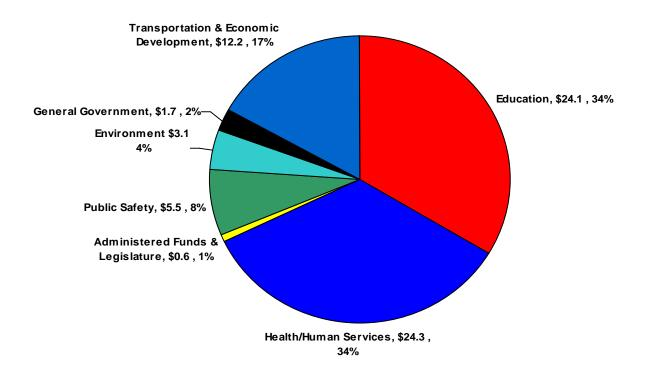
State Board of Education Budget Update June 17, 2008

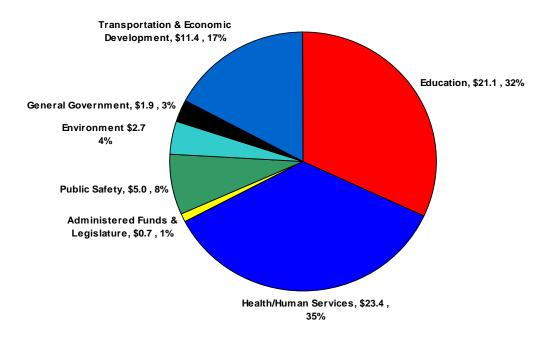


- Education Budget Overview
- Impact of Legislation on PK-12 Public Schools
- Impact on Community Colleges
- District Budget Implementation Strategies

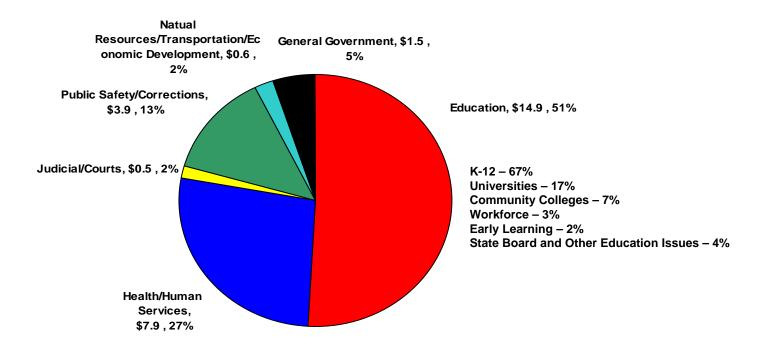
2007-08 Statewide Funds Operations and Fixed Capital Outlay = \$71.5 billion



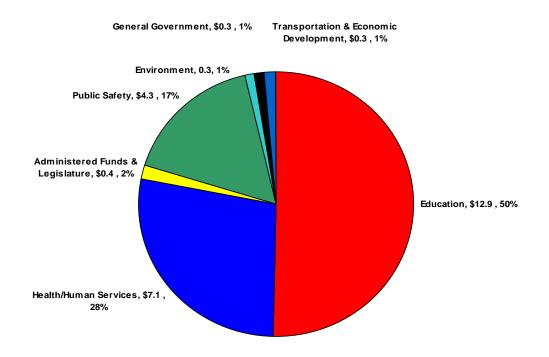
2008-09 Statewide Funds Operations and Fixed Capital Outlay = \$66.2 billion



2007-08 Statewide General Revenue Funds Operations and Fixed Capital Outlay = \$29.2 billion



2008-09 Statewide General Revenue Funds Operations and Fixed Capital Outlay = \$25.6 billion



	1				
	<u>2007-08</u>			<u>2008-09</u>	
		October	March	Conference	Cumulative
	Appropriation	Revised	Revised	Report	Difference
	-1-	-2-	-3-	-4-	-5-
Total Operating Funds	20,045,709,734	19,607,067,647	19,292,683,784	18,146,934,620	
Difference		(438,642,087)	(314,383,863)	(1,145,749,164)	(1,898,775,114)
Percent Change		-2.19%	-1.60%	-5.94%	-9.47%
Total FEFP	19,304,238,487	19,040,064,140	18,745,094,657	18,412,772,326	
Difference		(264,174,347)	(294,969,483)	(332,322,331)	(891,466,161)
Percent Change		-1.37%	-1.55%	-1.77%	-4.62%
FEFP Per Student Funding	7,305.79	7,205.81	7,126.95	6997.37	
Difference		(99.98)	(78.86)	(129.58)	(308.42)
Percent Change		-1.37%	-1.09%	-1.82%	-4.22%
Total VPK	372,529,462	350,446,171	343,749,575	354,349,575	
Difference		(22,083,291)	(6,696,596)	10,600,000	(18,179,887.00)
Percent Change		-5.93%	-1.91%	3.08%	-4.88%
VPK Per Student Funding	2,677.00	2,677.00	2,677.00	2,628.00	
Difference		0.00	0.00	(49.00)	(49.00)
Percent Change		0.00%	0.00%	-1.83%	-1.83%

March Revised Total from the 2007-08 Fourth FEFP Calculation

Revenue Estimating Conference

Total General Revenue Funds Available (\$ Millions)

From Outlook Statements

	Estimating Conferences			
	August 2007	November 2007	March 2008	
	-1-	-2-	-3-	
FY 2007-08 Funds Available	31,173.7	29,456.7	28,529.5	
Change from Previous Forecast		(1,717.0)	(927.2)	
Percent Change		-5.51%	-3.15%	
FY 2008-09 Funds Available	31,335.1	27,688.8	25,305.3	
Change from Previous Forecast		(3,646.3)	(2,383.5)	
Percent Change		-11.64%	-8.61%	
FY 2009-10 Funds Available	31,453.5	28,645.1	26,441.1	
Change from Previous Forecast		(2,808.4)	(2,204.0)	
Percent Change		-8.93%	-7.69%	
FY 2010-11 Funds Available	33,483.7	30,778.0	28,610.7	
Change from Previous Forecast		(2,705.7)	(2,167.3)	
Percent Change		-8.08%	-7.04%	
FY 2011-12 Funds Available			30,757.7	

General Revenue Projections

- March 1, 2008, General Revenue Estimating Conference - \$3.22 billion less revenue in 2008-09 (\$25.31 billion) than in 2007-08 (\$28.53 billion)
- Forecasted revenues do not return to 2007-08 levels until 2010-11 (\$28.61 billion)

2008-09 Implementing Bill (HB 5003)

- Authorizes the transfer of funds to the General Revenue to address deficits.
 - A transfer shall be made from the Budget Stabilization Fund to address a deficit before any other action is taken.
 - The transfer shall not exceed the lesser of the amount of the deficit or one-half of the cash balance in the Budget Stabilization Fund.
 - If the transfer is insufficient to address a deficit, a transfer shall be made from the Lawton Chiles Endowment Fund.

2008-09 Conforming Bill (HB 5083)

Changes to Florida Education Finance Program (FEFP)

- Calculation Changes
 - Decreases add-on FTE for AP, IB, and AICE from 0.24 to 0.16 for successful completion of full-credit, and 0.08 for successful completion of AICE half-credit.
 - Deletes bonus for middle school students who complete a high school Algebra course with a grade of C.
 - Revises provisions relating to 0.3 add-on FTE for successful completion of industry-certified career and professional academy program, caps program at \$15 Million.

2008-09 Conforming Bill (HB 5083), Cont'd.

Merit Award Program (MAP)

Extends the deadline for districts to submit a 2008-09 MAP plan to October 1, 2008.

Excellent Teaching Program

- Incentives for NBPTS certified teachers removed.
- Bonuses may be provided for initial certification up to one 10-year period.
- Deletes fee subsidy and portfolio preparation incentive, as well as requirement that teachers repay the certification fee if they fail to complete the program.
- No longer compensation for Florida Retirement System purposes.

SB 1908

Teachers Lead Program

- Funds must be distributed to districts by July 15 of each year.
- Purchases of materials and supplies only, no equipment.
- □ Options for distribution of funds to teachers.

Community College System Funding Implications 2008-2009

•Combined effect of enrollment growth and decreased FTE funding will challenge the colleges:

- Committed to open admissions
- Expansion of the class schedule
- Qualified faculty
- Growth demand could exceed 20,000 FTE
- Higher class sizes
- Expansion of online schedule

- Colleges have moved aggressively to reduce non-instructional expense.
 Examples:
 - St. Petersburg College reduced \$1.5 million in administrative and support expense.
 - Florida Community College at Jacksonville eliminated 90 non-instructional positions which included 60 layoffs.
 - Brevard Community College eliminated 21 administrative and support positions.
 - Generally, the colleges did not eliminate instructional programs as a way to balance budgets. Lake City Community College eliminated intercollegiate athletics for budgetary reasons.

District Strategies for Implementing 2008-09 Budget – See Attachment 1