



Office of Independent Education & Parental Choice

325 West Gaines Street • Suite 522 • Tallahassee, FL • 32399-0400 • 850/245-0502 • www.floridaschoolchoice.org

JOHN M. McKAY

Scholarship Program

SEPTEMBER QUARTERLY REPORT 2006

The John M. McKay Scholarships for Students with Disabilities Program allows parents of students with disabilities to choose the best academic environment for their children. Parents have the option of choosing another public school or applying for a scholarship for their child to attend an eligible private school. Over the past few years, thousands of parents have chosen the McKay Scholarship Program, making this the largest and fastest growing scholarship program in Florida.

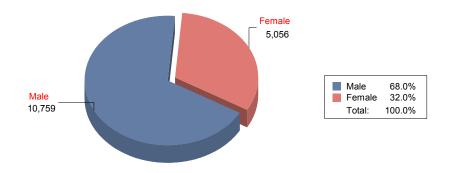
This report contains private school and student statistics for the September payment period of the 2006-2007 school year.

Next issue will be available: November 2006

McKay Student Payment by District

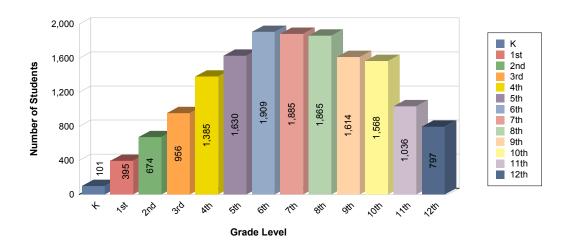
DISTRICTID	DISTRICTNAME	STUDENTS	<u>%</u>	PAYMENT AMOUNT	<u>%</u>
1	ALACHUA	99	0.63%	\$147,194.75	0.52%
2	BAKER	12	0.08%	\$19,155.75	0.07%
3	BAY	164	1.04%	\$266,429.37	0.93%
4	BRADFORD	20	0.13%	\$34,740.00	0.12%
5	BREVARD	492	3.11%	\$856,847.11	3.00%
6	BROWARD	1,591	10.06%	\$3,139,571.83	11.00%
7	CALHOUN	1,331	10.00 /0	\$5,159,571.05	11.0070
		75	0.470/	\$40E 070 E0	0.270/
8	CHARLOTTE		0.47%	\$105,979.50	0.37%
9	CITRUS	36	0.23%	\$46,329.25	0.16%
10	CLAY	216	1.37%	\$360,136.00	1.26%
11	COLLIER	119	0.75%	\$257,026.00	0.90%
12	COLUMBIA	108	0.68%	\$170,056.00	0.60%
13	DADE	3,246	20.52%	\$6,317,030.25	22.13%
14	DE SOTO				
15	DIXIE	13	0.08%	\$29,064.75	0.10%
16	DUVAL	2,215	14.01%	\$3,991,408.75	13.98%
17	ESCAMBIA	125	0.79%	\$193,122.87	0.68%
18	FLAGLER		0070	¥100,1==101	0.0070
20	GADSDEN	62	0.39%	\$90,231.18	0.32%
21	GILCHRIST	02	0.5570	ψ30,231.10	0.52 /0
23					
	GULF				
24	HAMILTON				
25	HARDEE				
26	HENDRY				
27	HERNANDO	40	0.25%	\$53,558.00	0.19%
28	HIGHLANDS	28	0.18%	\$37,736.50	0.13%
29	HILLSBOROUGH	806	5.10%	\$1,492,913.93	5.23%
31	INDIAN RIVER	31	0.20%	\$40,894.00	0.14%
32	JACKSON	19	0.12%	\$29,218.25	0.10%
33	JEFFERSON	12	0.08%	\$18,666.00	0.07%
35	LAKE	146	0.92%	\$203,479.00	0.71%
36	LEE	316	2.00%	\$618,781.99	2.17%
37		355	2.24%		2.17 %
	LEON			\$647,324.00	
38	LEVY	46	0.29%	\$60,938.50	0.21%
39	LIBERTY				
40	MADISON	22	0.14%	\$30,461.75	0.11%
41	MANATEE	306	1.93%	\$597,465.25	2.09%
42	MARION	93	0.59%	\$163,977.75	0.57%
43	MARTIN	27	0.17%	\$42,039.75	0.15%
44	MONROE	14	0.09%	\$22,984.50	0.08%
45	NASSAU	26	0.16%	\$38,875.00	0.14%
46	OKALOOSA	172	1.09%	\$297,025.25	1.04%
47	OKEECHOBEE			, , , , ,	
48	ORANGE	1,157	7.32%	\$2,071,951.49	7.26%
49	OSCEOLA	177	1.12%	\$258,207.75	0.90%
50	PALM BEACH	831	5.25%	\$1,358,644.50	4.76%
50 51		254			1.63%
	PASCO		1.61%	\$463,849.49 \$4,376,500,00	
52 53	PINELLAS	794	5.02%	\$1,376,500.90 \$467.878.50	4.82%
53	POLK	296	1.87%	\$467,878.50	1.64%
54	PUTNAM	24	0.15%	\$34,771.00	0.12%
55	ST. JOHNS	77	0.49%	\$148,780.25	0.52%
56	ST. LUCIE	123	0.78%	\$196,790.75	0.69%
57	SANTA ROSA	16	0.10%	\$22,683.75	0.08%
58	SARASOTA	261	1.65%	\$545,145.50	1.91%
59	SEMINOLE	345	2.18%	\$570,080.50	2.00%
60	SUMTER	16	0.10%	\$23,629.75	0.08%
61	SUWANNEE	53	0.34%	\$68,105.25	0.24%
62	TAYLOR	12	0.08%	\$16,754.25	0.06%
63	UNION	_	3.0070	+,- • ··-•	2.2070
64	VOLUSIA	228	1.44%	\$358,052.49	1.25%
65	WAKULLA	20	0.13%	\$26,811.06	0.09%
66	WALTON	12	0.13%	\$26,611.06 \$16,691.50	0.09%
		14	0.0070	φ10,091.5U	0.00%
72 73	FAU LAB SCH				
73 75	FSU LAB SCH				
75	UF LAB SCH				
Grand Total:	65	15,815	100.00%	\$28,544,365.96	100.00%
		- ,		. ,- ,- ,-	

McKay Student Enrollment by Gender



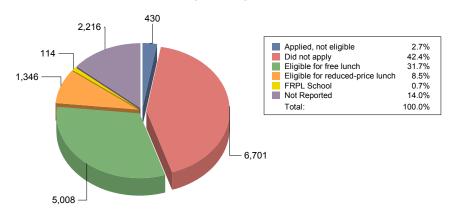
<u>GENDER</u>	<u>STUDENTS</u>	PERCENTAGE
Male	10,759	68.0%
Female	5,056	32.0%
Grand Total:	15,815	100.0%

McKay Student Enrollment by Grade Level



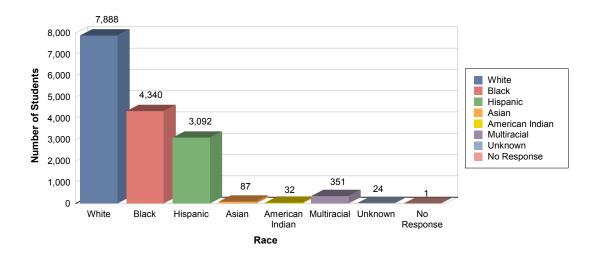
GRADE LEVEL	STUDENTS	PERCENTAGE
K	101	0.6%
1st	395	2.5%
2nd	674	4.3%
3rd	956	6.0%
4th	1,385	8.8%
5th	1,630	10.3%
6th	1,909	12.1%
7th	1,885	11.9%
8th	1,865	11.8%
9th	1,614	10.2%
10th	1,568	9.9%
11th	1,036	6.6%
12th	797	5.0%
Grand Total:	15,815	100.0%

McKay Student Eligiblility for Free and Reduced-Price Lunch (FRPL)



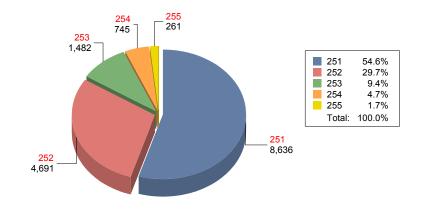
LUNCH PROGRAMS	STUDENTS	PERCENTAGE
Applied, not eligible	430	2.7%
Did not apply	6,701	42.4%
Eligible for free lunch	5,008	31.7%
Eligible for reduced-price lunch	า 1,346	8.5%
FRPL School	114	0.7%
Not Reported	2,216	14.0%
Grand Total:	15,815	100.0%

McKay Student Racial/Ethnic Enrollment



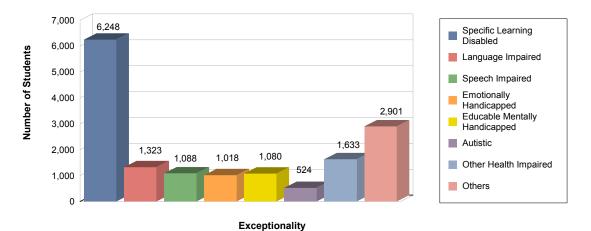
RACE	<u>STUDENTS</u>	<u>PERCENTAGE</u>
White	7,888	49.9%
Black	4,340	27.4%
Hispanic	3,092	19.6%
Asian	87	0.6%
American Indian	32	0.2%
Multiracial	351	2.2%
Unknown	24	0.2%
No Response	1	0.0%
Grand Total:	15,815	100.0%

McKay Student Enrollment by Matrix of Services



<u>MATRIX</u>	<u>STUDENTS</u>	<u>PERCENTAGE</u>
251	8,636	54.6%
252	4,691	29.7%
253	1,482	9.4%
254	745	4.7%
255	261	1.7%
Grand Total:	15,815	100.0%

McKay Student Enrollment by Primary Exceptionality

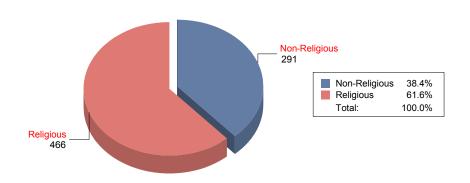


PRIMARY EXCEPTIONALITY	<u>STUDENTS</u>	<u>PERCENTAGE</u>
Specific Learning Disabled	6,248	39.5%
Language Impaired	1,323	8.4%
Speech Impaired	1,088	6.9%
Emotionally Handicapped	1,018	6.4%
Educable Mentally Handicapped	1,080	6.8%
Autistic	524	3.3%
Other Health Impaired	1,633	10.3%
Others	2,901	18.3%
Grand Total:	15,815	100.0%

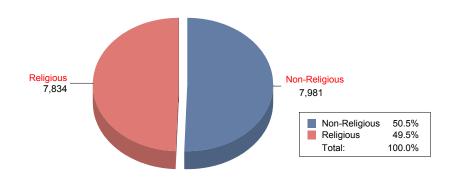
Private Schools by District Serving McKay Students

51 52 53	PASCO PINELLAS POLK	14 44 24
52	PINELLAS	44
50 51	PALM BEACH PASCO	39 14
49 50	OSCEOLA	15
48	ORANGE	53
47	OKEECHOBEE	1
46	OKALOOSA	9
45	NASSAU	2
44	MONROE	1
43	MARTIN	4
42	MARION	8
40 41	MANATEE	10
38 40	MADISON	1
37 38	LEVY	1
36 37	LEE	21
35 36	LAKE LEE	11 18
33	JEFFERSON	1
32	JACKSON	1
31	INDIAN RIVER	5
29	HILLSBOROUGH	49
28	HIGHLANDS	7
27	HERNANDO	4
20 24	HAMILTON	3 1
17 20	ESCAMBIA GADSDEN	9
16	DUVAL	60
15	DIXIE	1
14	DE SOTO	1
13	DADE	112
12	COLLIER	3
10 11	CLAY COLLIER	8 10
9	CITRUS	3
8	CHARLOTTE	7
6	BROWARD	70
5	BREVARD	29
4	BRADFORD	4
2 3	BAY	3
	BAKER	1
1	ALACHUA	11
DISTRICTID	DISTRICTNAME	SCHOOLS

Private Schools by Type Participating in McKay Scholarship Program



McKay Student Enrollment by Type of Private School



SCHOOL TYPE	<u>SCHOOLS</u>	<u>%</u>	<u>STUDENTS</u>	<u>%</u>
Non-Religious	291	38.4%	7,981	50.5%
Religious	466	61.6%	7,834	49.5%
Grand Total:	757	100.0%	15,815	100.0%