

325 West Gaines Street • Suite 522 • Tallahassee, FL • 32399-0400 • 850/245-0502 • www.floridaschoolchoice.org

JOHN M. MCKAY Scholarship Program

NOVEMBER QUARTERLY REPORT 2006

The John M. McKay Scholarships for Students with Disabilities Program allows parents of students with disabilities to choose the best academic environment for their children. Parents have the option of choosing another public school or applying for a scholarship for their child to attend an eligible private school. Over the past few years, thousands of parents have chosen the McKay Scholarship Program, making this the largest and fastest growing scholarship program in Florida.

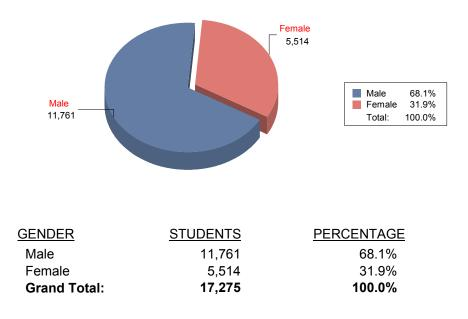
This report contains private school and student statistics for the September and November payment periods of the 2006-2007 school year.

Next issue will be available: February 2007

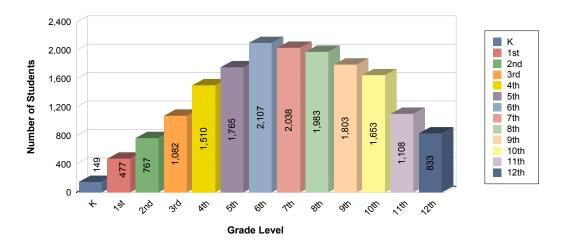
McKay Student Payment by District

DISTRICTID	DISTRICTNAME	STUDENTS	<u>%</u>	PAYMENT AMOUNT	<u>%</u>
1	ALACHUA	116	0.67%	\$336,106.75	0.57%
2	BAKER	12	0.07%	\$36,405.25	0.06%
3	BAY	177	1.02%	\$538,729.12	0.92%
4	BRADFORD	22	0.13%	\$70,173.75	0.12%
5	BREVARD	546	3.16%	\$1,783,207.01	3.03%
6	BROWARD	1,733	10.03%	\$6,397,565.00	10.87%
7	CALHOUN	.,		<i>, , , ,</i>	
8	CHARLOTTE	89	0.52%	\$227,168.00	0.39%
9	CITRUS	37	0.21%	\$93,198.25	0.16%
10	CLAY	235	1.36%	\$744,257.75	1.26%
11	COLLIER	127	0.74%	\$521,660.50	0.89%
12	COLUMBIA	117	0.68%	\$348,158.00	0.59%
13	DADE	3,645	21.10%	\$13,259,981.51	22.53%
14	DE SOTO	0,010	21.1070	<i><i><i>t</i>:0,200,001101</i></i>	22.0070
15	DIXIE	13	0.08%	\$58,129.50	0.10%
16	DUVAL	2,416	13.99%	\$8,178,281.79	13.89%
17	ESCAMBIA	135	0.78%	\$398,967.50	0.68%
18	FLAGLER	12	0.07%	\$45,607.50	0.08%
20	GADSDEN	67	0.39%	\$180,936.87	0.31%
20	GILCHRIST	12	0.07%	\$30,693.00	0.05%
23	GULF		0.07 /0	\$00,000.00	0.0070
20	HAMILTON				
25	HARDEE				
26	HENDRY				
20	HERNANDO	43	0.25%	\$109,437.00	0.19%
28	HIGHLANDS	32	0.23 %	\$75,254.75	0.13%
20	HILLSBOROUGH				
29 31		863 33	5.00%	\$3,055,204.37	5.19%
	INDIAN RIVER		0.19%	\$83,976.25 \$50,887,75	0.14%
32	JACKSON	20	0.12%	\$59,887.75	0.10%
33	JEFFERSON	13	0.08%	\$40,024.00	0.07%
34	LAFAYETTE	450	0.000/	* * * * * * * * * *	0 700/
35	LAKE	153	0.89%	\$412,758.25	0.70%
36	LEE	351	2.03%	\$1,280,899.50	2.18%
37	LEON	375	2.17%	\$1,312,516.85	2.23%
38	LEVY	48	0.28%	\$121,502.00	0.21%
39	LIBERTY	• •	a 4 4 6 4		
40	MADISON	24	0.14%	\$60,537.50	0.10%
41	MANATEE	335	1.94%	\$1,248,432.10	2.12%
42	MARION	97	0.56%	\$325,872.50	0.55%
43	MARTIN	29	0.17%	\$86,383.50	0.15%
44	MONROE	14	0.08%	\$45,969.00	0.08%
45	NASSAU	28	0.16%	\$80,448.75	0.14%
46	OKALOOSA	183	1.06%	\$602,188.16	1.02%
47	OKEECHOBEE				
48	ORANGE	1,254	7.26%	\$4,252,535.35	7.22%
49	OSCEOLA	192	1.11%	\$540,450.00	0.92%
50	PALM BEACH	900	5.21%	\$2,814,865.50	4.78%
51	PASCO	270	1.56%	\$930,960.75	1.58%
52	PINELLAS	858	4.97%	\$2,844,478.58	4.83%
53	POLK	331	1.92%	\$963,187.50	1.64%
54	PUTNAM	29	0.17%	\$74,125.00	0.13%
55	ST. JOHNS	80	0.46%	\$292,438.50	0.50%
56	ST. LUCIE	133	0.77%	\$407,772.50	0.69%
57	SANTA ROSA	18	0.10%	\$48,031.50	0.08%
58	SARASOTA	275	1.59%	\$1,116,423.25	1.90%
59	SEMINOLE	363	2.10%	\$1,141,285.00	1.94%
60	SUMTER	16	0.09%	\$45,961.75	0.08%
61	SUWANNEE	57	0.33%	\$139,329.50	0.24%
62	TAYLOR	18	0.10%	\$43,772.50	0.07%
63	UNION			-	
64	VOLUSIA	243	1.41%	\$727,997.50	1.24%
65	WAKULLA	21	0.12%	\$52,294.12	0.09%
66	WALTON	12	0.07%	\$33,560.16	0.06%
72	FAU LAB SCH			-	
73	FSU LAB SCH				
75	UF LAB SCH				
Grand Total:	66	17,275	100.00%	\$58,860,138.99	100.00%
		•			

Note: Blanks indicate less than 11 students per district and are not displayed but calculated in total in order to protect student confidentiality.

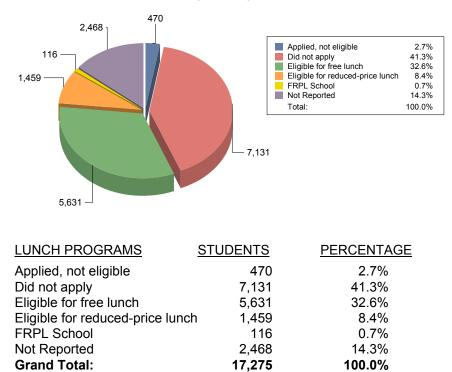


McKay Student Enrollment by Grade Level

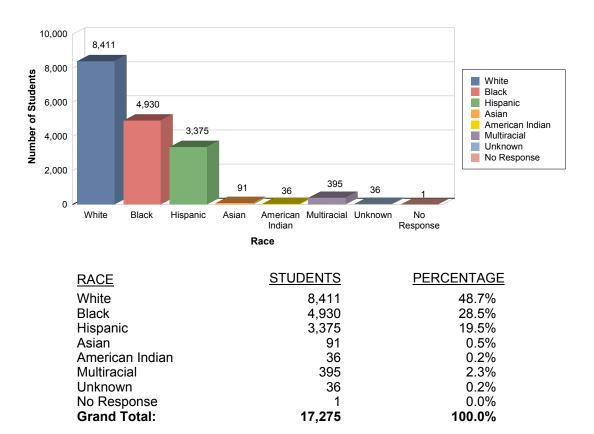


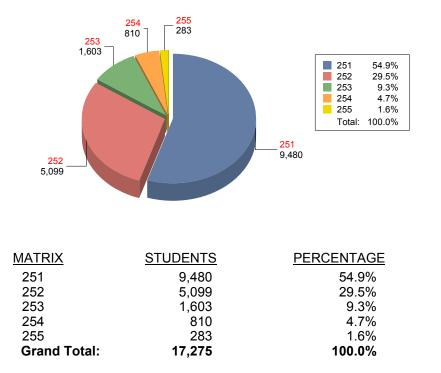
GRADE LEVEL	STUDENTS	PERCENTAGE
K	149	0.9%
1st	477	2.8%
2nd	767	4.4%
3rd	1,082	6.3%
4th	1,510	8.7%
5th	1,765	10.2%
6th	2,107	12.2%
7th	2,038	11.8%
8th	1,983	11.5%
9th	1,803	10.4%
10th	1,653	9.6%
11th	1,108	6.4%
12th	833	4.8%
Grand Total:	17,275	100.0%

McKay Student Eligiblility for Free and Reduced-Price Lunch (FRPL)

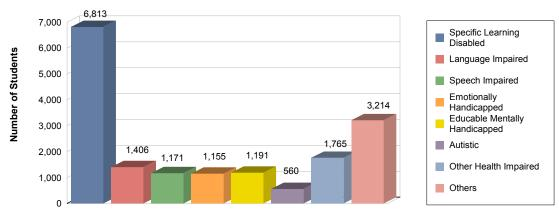


McKay Student Racial/Ethnic Enrollment





McKay Student Enrollment by Primary Exceptionality





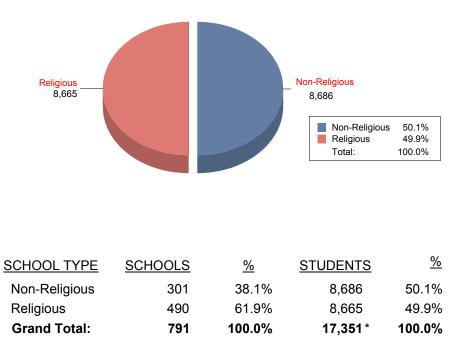
PRIMARY EXCEPTIONALITY	STUDENTS	PERCENTAGE
Specific Learning Disabled	6,813	39.4%
Language Impaired	1,406	8.1%
Speech Impaired	1,171	6.8%
Emotionally Handicapped	1,155	6.7%
Educable Mentally Handicapped	1,191	6.9%
Autistic	560	3.2%
Other Health Impaired	1,765	10.2%
Others	3,214	18.6%
Grand Total:	17,275	100.0%

Private Schools by District Serving McKay Students

DISTRICTID 1 2 3 4 5 6 8 9 10 11 12 13 14 15 16 17 20 24 27 28 29 31 32 33 35 36 37 38 40 41 42 43	DISTRICTNAME ALACHUA BAKER BAY BRADFORD BREVARD BROWARD CHARLOTTE CITRUS CLAY COLLIER COLUMBIA DADE DE SOTO DIXIE DUVAL ESCAMBIA GADSDEN HAMILTON HERNANDO HIGHLANDS HILLSBOROUGH INDIAN RIVER JACKSON JEFFERSON LAKE LEE LEON LEVY MADISON MANATEE MARION MARTIN	SCHOOLS 13 1 3 4 30 70 8 3 11 10 3 118 1 10 3 118 1 1 62 9 3 1 4 7 52 5 1 1 1 1 1 9 22 2 1 1 9 6 5 5 1 1 9 22 2 1 1 9 6 5 5 1 1 9 22 2 1 1 9 6 5 5 1 1 9 22 2 1 1 9 6 5 5 1 1 1 9 22 2 1 1 9 6 5 5 1 1 1 9 22 2 1 1 9 22 2 1 1 9 22 2 1 1 1 9 22 2 1 1 1 9 22 2 1 1 1 9 22 2 1 1 1 9 22 2 1 1 1 1 9 22 2 1 1 1 1 1 1 1 1 1 1 1 1 1
45 46 47 48 49 50 51 52 53 54 55 56 57 58 59 60 61 62 63 64 65 66 Grand Total:	NASSAU OKALOOSA OKEECHOBEE ORANGE OSCEOLA PALM BEACH PASCO PINELLAS POLK PUTNAM ST. JOHNS ST. LUCIE SANTA ROSA SARASOTA SEMINOLE SUMTER SUWANNEE TAYLOR UNION VOLUSIA WAKULLA WALTON 55	2 9 1 54 15 40 15 47 25 4 2 7 1 22 23 1 22 23 1 3 2 1 12 1 1 2 7 7 1 22 23 1 3 2 7 1 22 23 1 3 2 1 12 15 4 7 7 7 7 1 25 4 7 7 7 7 7 7 7 7 7 7 7 7 7 7 7 7 7 7

Private Schools by Type Participating in McKay Scholarship Program

McKay Student Enrollment by Type of Private School



* Indicates 76 students attended more than one school during the September and November 2006 payment periods.