



Office of Independent Education & Parental Choice

325 West Gaines Street • Suite 522 • Tallahassee, FL • 32399-0400 • 850/245-0502 • www.floridaschoolchoice.org

JOHN M. McKAY

Scholarship Program

FEBRUARY QUARTERLY REPORT 2007

The John M. McKay Scholarships for Students with Disabilities Program allows parents of students with disabilities to choose the best academic environment for their children. Parents have the option of choosing another public school or applying for a scholarship for their child to attend an eligible private school. Over the past few years, thousands of parents have chosen the McKay Scholarship Program, making this the largest and fastest growing scholarship program in Florida.

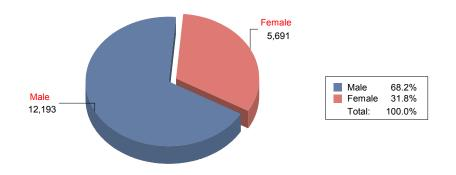
This report contains private school and student statistics for the September, November, and February payment periods of the 2006-2007 school year.

Next issue will be available: June 2007

McKay Student Payment by District

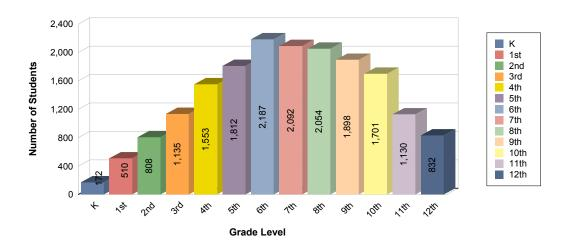
DISTRICTID	DISTRICTNAME	STUDENTS	<u>%</u>	PAYMENT AMOUNT	<u>%</u>
1	ALACHUA	122	0.68%	\$510,358.25	0.58%
2	BAKER	15	0.08%	\$57,795.50	0.07%
3	BAY	188	1.05%	\$803,762.62	0.07 %
4	BRADFORD	24	0.13%	\$109,846.25	0.12%
5	BREVARD	592	3.31%	\$2,727,772.71	3.07%
6	BROWARD	1,804	10.09%	\$9,702,970.14	10.93%
7	CALHOUN	.,	10.0070	40 ,1 02 ,0 1 0 11 1	10.0070
8	CHARLOTTE	92	0.51%	\$337,950.75	0.38%
9	CITRUS	37	0.21%	\$142,881.50	0.16%
10	CLAY	246	1.38%	\$1,122,562.75	1.27%
11	COLLIER	130	0.73%	\$788,647.40	0.89%
12	COLUMBIA	121	0.68%	\$524,080.00	0.59%
13	DADE	3,742	20.92%	\$19,985,664.50	22.52%
14	DE SOTO				
15	DIXIE	14	0.08%	\$87,991.50	0.10%
16	DUVAL	2,461	13.76%	\$12,299,917.10	13.86%
17	ESCAMBIA	140	0.78%	\$592,415.13 \$66,564.75	0.67%
18	FLAGLER	12	0.07%	\$66,561.75	0.08%
20 21	GADSDEN	68 13	0.38%	\$273,814.07 \$44.664.25	0.31%
23	GILCHRIST GULF	13	0.07%	\$44,664.25	0.05%
24	HAMILTON				
25	HARDEE				
26	HENDRY				
27	HERNANDO	46	0.26%	\$165,598.75	0.19%
28	HIGHLANDS	32	0.18%	\$112,773.00	0.13%
29	HILLSBOROUGH	900	5.03%	\$4,614,852.94	5.20%
31	INDIAN RIVER	33	0.18%	\$121,418.75	0.14%
32	JACKSON	20	0.11%	\$90,719.75	0.10%
33	JEFFERSON	13	0.07%	\$59,918.75	0.07%
34	LAFAYETTE				
35	LAKE	157	0.88%	\$612,663.00	0.69%
36	LEE	362	2.02%	\$1,913,698.26	2.16%
37	LEON	383	2.14%	\$1,983,042.99	2.23%
38	LEVY	51	0.29%	\$186,493.50	0.21%
39	LIBERTY	0.4	0.400/	\$70.00F.F0	0.000/
40	MADISON	24	0.13%	\$78,805.50	0.09%
41 42	MANATEE MARION	347 104	1.94% 0.58%	\$1,894,603.20 \$497,072.75	2.14% 0.56%
43	MARTIN	31	0.17%	\$127,804.75	0.36%
44	MONROE	18	0.10%	\$76,000.25	0.09%
45	NASSAU	30	0.17%	\$120,120.00	0.14%
46	OKALOOSA	185	1.03%	\$906,209.03	1.02%
47	OKEECHOBEE			,	
48	ORANGE	1,291	7.22%	\$6,370,377.09	7.18%
49	OSCEOLA	198	1.11%	\$820,531.50	0.92%
50	PALM BEACH	947	5.30%	\$4,268,755.75	4.81%
51	PASCO	285	1.59%	\$1,410,575.38	1.59%
52	PINELLAS	883	4.94%	\$4,279,811.45	4.82%
53	POLK	354	1.98%	\$1,483,631.00	1.67%
54	PUTNAM	36	0.20%	\$122,985.75	0.14%
55	ST. JOHNS	83	0.46%	\$430,588.00	0.49%
56 57	ST. LUCIE	137	0.77%	\$604,106.00	0.68%
57 50	SANTA ROSA	18	0.10%	\$73,379.25	0.08%
58 50	SARASOTA	288 270	1.61%	\$1,680,636.25 \$4,695,914,50	1.89%
59 60	SEMINOLE SUMTER	370 18	2.07% 0.10%	\$1,695,911.50 \$71,940.00	1.91% 0.08%
61	SUWANNEE	60	0.34%	\$71,940.00 \$202,348.50	0.08%
62	TAYLOR	18	0.10%	\$66,332.75	0.23%
63	UNION		0.1070	¥00,00±.10	3.01 /0
64	VOLUSIA	252	1.41%	\$1,082,506.01	1.22%
65	WAKULLA	21	0.12%	\$75,129.43	0.08%
66	WALTON	13	0.07%	\$51,730.78	0.06%
72	FAU LAB SCH			•	
73	FSU LAB SCH				
75	UF LAB SCH				
Grand Total:	66	17,884	100.00%	\$88,733,218.98	100.00%

McKay Student Enrollment by Gender



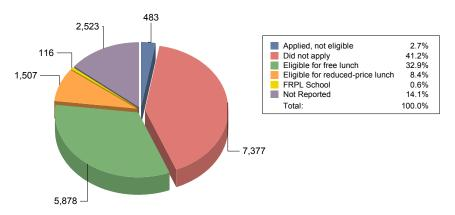
<u>GENDER</u>	<u>STUDENTS</u>	<u>PERCENTAGE</u>	
Male	12,193	68.2%	
Female	5,691	31.8%	
Grand Total:	17,884	100.0%	

McKay Student Enrollment by Grade Level



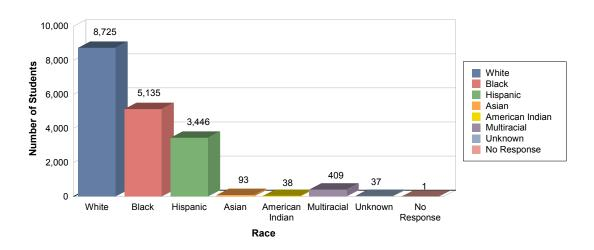
GRADE LEVEL	STUDENTS	PERCENTAGE
K	172	1.0%
1st	510	2.9%
2nd	808	4.5%
3rd	1,135	6.3%
4th	1,553	8.7%
5th	1,812	10.1%
6th	2,187	12.2%
7th	2,092	11.7%
8th	2,054	11.5%
9th	1,898	10.6%
10th	1,701	9.5%
11th	1,130	6.3%
12th	832	4.7%
Grand Total:	17,884	100.0%

McKay Student Eligiblility for Free and Reduced-Price Lunch (FRPL)



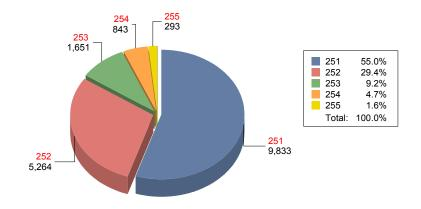
LUNCH PROGRAMS	<u>STUDENTS</u>	<u>PERCENTAGE</u>
Applied, not eligible	483	2.7%
Did not apply	7,377	41.2%
Eligible for free lunch	5,878	32.9%
Eligible for reduced-price lunch	n 1,507	8.4%
FRPL School	116	0.6%
Not Reported	2,523	14.1%
Grand Total:	17,884	100.0%

McKay Student Racial/Ethnic Enrollment



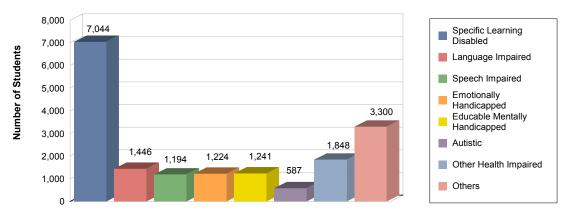
RACE	<u>STUDENTS</u>	<u>PERCENTAGE</u>
White	8,725	48.8%
Black	5,135	28.7%
Hispanic	3,446	19.3%
Asian	93	0.5%
American Indian	38	0.2%
Multiracial	409	2.3%
Unknown	37	0.2%
No Response	1	0.0%
Grand Total:	17,884	100.0%

McKay Student Enrollment by Matrix of Services



<u>MATRIX</u>	<u>STUDENTS</u>	<u>PERCENTAGE</u>
251	9,833	55.0%
252	5,264	29.4%
253	1,651	9.2%
254	843	4.7%
255	293	1.6%
Grand Total:	17,884	100.0%

McKay Student Enrollment by Primary Exceptionality



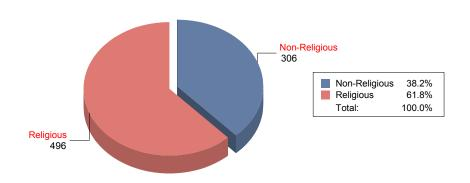
Exceptionality

PRIMARY EXCEPTIONALITY	<u>STUDENTS</u>	PERCENTAGE
Specific Learning Disabled	7,044	39.4%
Language Impaired	1,446	8.1%
Speech Impaired	1,194	6.7%
Emotionally Handicapped	1,224	6.8%
Educable Mentally Handicapped	1,241	6.9%
Autistic	587	3.3%
Other Health Impaired	1,848	10.3%
Others	3,300	18.5%
Grand Total:	17,884	100.0%

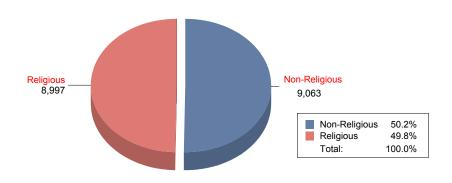
Private Schools by District Serving McKay Students

DISTRICTID	DISTRICTNAME	<u>SCHOOLS</u>
1	ALACHUA	14
2	BAKER	1
3	BAY	3
4	BRADFORD	4
5	BREVARD	30
6	BROWARD	71
8 9	CHARLOTTE	7
10	CITRUS CLAY	3 11
11	COLLIER	10
12	COLUMBIA	3
13	DADE	117
14	DE SOTO	1
15	DIXIE	1
16	DUVAL	62
17	ESCAMBIA	9
20	GADSDEN	3
24	HAMILTON	1
27	HERNANDO	4
28	HIGHLANDS	7
29 31	HILLSBOROUGH INDIAN RIVER	53 5
32	JACKSON	5 1
33	JEFFERSON	1
35	LAKE	11
36	LEE	19
37	LEON	22
38	LEVY	2
40	MADISON	1
41	MANATEE	11
42	MARION	9
43 44	MARTIN MONROE	6 1
45	NASSAU	2
46	OKALOOSA	9
47	OKEECHOBEE	1
48	ORANGE	55
49	OSCEOLA	15
50	PALM BEACH	44
51	PASCO	15
52	PINELLAS	47
53	POLK	26
54 55	PUTNAM ST. JOHNS	5 2
56	ST. LUCIE	7
57	SANTA ROSA	1
58	SARASOTA	23
59	SEMINOLE	24
60	SUMTER	1
61	SUWANNEE	3
62	TAYLOR	2
63	UNION	1
64 65	VOLUSIA	13
65 66	WAKULLA WALTON	1 1
Grand Total:	55	802

Private Schools by Type Participating in McKay Scholarship Program



McKay Student Enrollment by Type of Private School



Grand Total:	802	100.0%	18,060*	100.0%
Religious	496	61.8%	8,997	49.8%
Non-Religious	306	38.2%	9,063	50.2%
SCHOOL TYPE	<u>SCHOOLS</u>	<u>%</u>	<u>STUDENTS</u>	<u>%</u>

^{*} Indicates 176 students attended more than one school during the September 2006, November 2006, and February 2007 payment periods.