



Office of Independent Education & Parental Choice

325 West Gaines Street • Suite 522 • Tallahassee, FL • 32399-0400 • 850/245-0502 • www.floridaschoolchoice.org

### JOHN M. McKAY

### **Scholarship Program**

## JUNE QUARTERLY REPORT 2007

The John M. McKay Scholarships for Students with Disabilities Program allows parents of students with disabilities to choose the best academic environment for their children. Parents have the option of choosing another public school or applying for a scholarship for their child to attend an eligible private school. Over the past few years, thousands of parents have chosen the McKay Scholarship Program, making this the largest and fastest growing scholarship program in Florida.

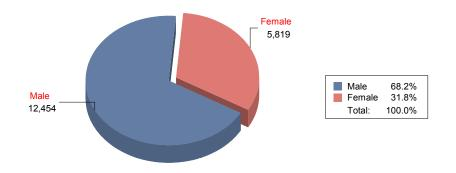
This report contains private school and student statistics for the September, November, February, and April payment periods of the 2006-2007 school year.

Next quarterly report will be available: September 2007

### **McKay Student Payment by District**

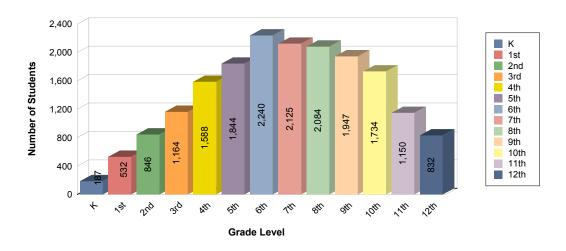
DISTRICTID	DISTRICTNAME	STUDENTS	<u>%</u>	PAYMENT AMOUNT	<u>%</u>
1	ALACHUA	123	0.67%	\$690,103.75	0.58%
2	BAKER	16	0.09%	\$80,564.25	0.07%
3	BAY	190	1.04%	\$1,045,631.87	0.88%
4	BRADFORD	25	0.14%	\$148,812.50	0.12%
5	BREVARD	610	3.34%	\$3,685,514.99	3.09%
6	BROWARD	1,834	10.04%	\$13,029,972.86	10.94%
7	CALHOUN	00	0.540/	<b>\$440.040.00</b>	0.000/
8	CHARLOTTE	93	0.51%	\$448,849.00 \$400.040.75	0.38%
9	CITRUS	37	0.20%	\$189,818.75	0.16%
10	CLAY	249	1.36%	\$1,492,388.50	1.25%
11	COLLIER	134	0.73%	\$1,055,112.75	0.89%
12	COLUMBIA	128	0.70%	\$702,456.25	0.59%
13	DADE	3,824	20.93%	\$26,860,392.60	22.55%
14	DE SOTO	47	0.000/	\$404.055.00	0.440/
15	DIXIE	17	0.09%	\$131,955.00	0.11%
16	DUVAL	2,505	13.71%	\$16,473,807.41	13.83%
17	ESCAMBIA	147	0.80%	\$787,400.77	0.66%
18	FLAGLER	12	0.07%	\$87,516.00	0.07%
20	GADSDEN	67	0.37%	\$365,355.53	0.31%
21	GILCHRIST	13	0.07%	\$58,635.50	0.05%
23	GULF				
24	HAMILTON				
25	HARDEE				
26	HENDRY				
27	HERNANDO	47	0.26%	\$224,670.50	0.19%
28	HIGHLANDS	34	0.19%	\$151,516.25	0.13%
29	HILLSBOROUGH	928	5.08%	\$6,210,830.21	5.22%
31	INDIAN RIVER	33	0.18%	\$158,861.25	0.13%
32	JACKSON	20	0.11%	\$120,931.75	0.10%
33	JEFFERSON	14	0.08%	\$81,159.50	0.07%
34	LAFAYETTE				
35	LAKE	162	0.89%	\$813,278.00	0.68%
36	LEE	361	1.98%	\$2,510,127.79	2.11%
37	LEON	389	2.13%	\$2,648,167.22	2.22%
38	LEVY	52	0.28%	\$252,572.00	0.21%
39	LIBERTY				
40	MADISON	24	0.13%	\$126,322.50	0.11%
41	MANATEE	354	1.94%	\$2,541,164.55	2.13%
42	MARION	105	0.57%	\$669,582.00	0.56%
43	MARTIN	32	0.18%	\$170,579.75	0.14%
44	MONROE	19	0.10%	\$103,382.00	0.09%
45	NASSAU	32	0.18%	\$162,484.75	0.14%
46	OKALOOSA	188	1.03%	\$1,211,657.91	1.02%
47	OKEECHOBEE				
48	ORANGE	1,310	7.17%	\$8,569,112.58	7.20%
49	OSCEOLA	210	1.15%	\$1,107,283.50	0.93%
50	PALM BEACH	968	5.30%	\$5,807,643.75	4.88%
51	PASCO	299	1.64%	\$1,892,374.54	1.59%
52	PINELLAS	906	4.96%	\$5,735,962.51	4.82%
53	POLK	364	1.99%	\$1,994,705.25	1.67%
54	PUTNAM	36	0.20%	\$166,874.25	0.14%
55	ST. JOHNS	83	0.45%	\$569,507.00	0.48%
56	ST. LUCIE	138	0.76%	\$797,221.25	0.67%
57	SANTA ROSA	18	0.10%	\$97,395.00	0.08%
58	SARASOTA	298	1.63%	\$2,263,271.00	1.90%
59	SEMINOLE	374	2.05%	\$2,257,018.50	1.90%
60	SUMTER	21	0.11%	\$91,923.50	0.08%
61	SUWANNEE	61	0.33%	\$277,209.25	0.23%
62	TAYLOR	18	0.10%	\$88,893.00	0.07%
63	UNION	- <del></del>	,,v	+, <b>3</b>	
64	VOLUSIA	259	1.42%	\$1,439,919.04	1.21%
65	WAKULLA	21	0.11%	\$96,645.00	0.08%
66	WALTON	13	0.07%	\$69,901.41	0.06%
72	FAU LAB SCH	. •	2.3. /0	+,	2.00,0
73	FSU LAB SCH				
75	UF LAB SCH				
-					
Grand Total:	66	18,273	100.00%	\$119,092,631.54	100.00%
		,		Ţ,. <b></b>	

### McKay Student Enrollment by Gender



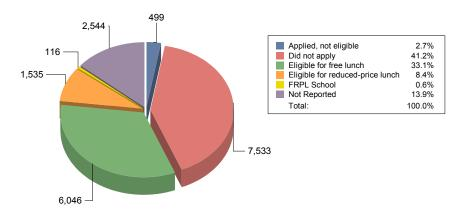
Grand Total:	18,273	100.0%
Female	5,819	31.8%
Male	12,454	68.2%
<u>GENDER</u>	<u>STUDENTS</u>	<u>PERCENTAGE</u>

### McKay Student Enrollment by Grade Level



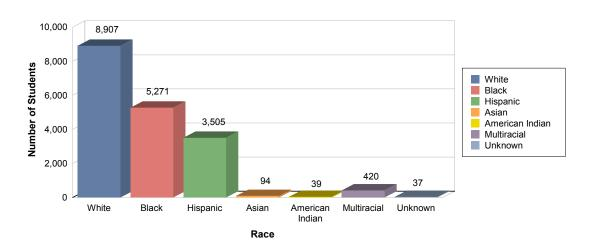
<b>GRADE LEVEL</b>	STUDENTS	PERCENTAGE
K	187	1.0%
1st	532	2.9%
2nd	846	4.6%
3rd	1,164	6.4%
4th	1,588	8.7%
5th	1,844	10.1%
6th	2,240	12.3%
7th	2,125	11.6%
8th	2,084	11.4%
9th	1,947	10.7%
10th	1,734	9.5%
11th	1,150	6.3%
12th	832	4.6%
Grand Total:	18,273	100.0%

## McKay Student Eligiblility for Free and Reduced-Price Lunch (FRPL)



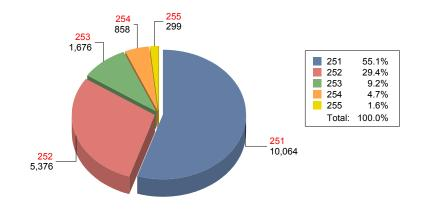
LUNCH PROGRAMS	<u>STUDENTS</u>	<b>PERCENTAGE</b>
Applied, not eligible	499	2.7%
Did not apply	7,533	41.2%
Eligible for free lunch	6,046	33.1%
Eligible for reduced-price lunch	n 1,535	8.4%
FRPL School	116	0.6%
Not Reported	2,544	13.9%
Grand Total:	18,273	100.0%

### **McKay Student Racial/Ethnic Enrollment**



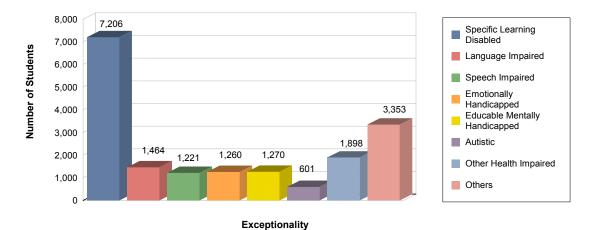
<b>STUDENTS</b>	<b>PERCENTAGE</b>
8,907	48.7%
5,271	28.8%
3,505	19.2%
94	0.5%
39	0.2%
420	2.3%
37	0.2%
18,273	100.0%
	8,907 5,271 3,505 94 39 420 37

#### **McKay Student Enrollment by Matrix of Services**



<u>MATRIX</u>	<u>STUDENTS</u>	<u>PERCENTAGE</u>
251	10,064	55.1%
252	5,376	29.4%
253	1,676	9.2%
254	858	4.7%
255	299	1.6%
<b>Grand Total:</b>	18,273	100.0%

#### **McKay Student Enrollment by Primary Exceptionality**

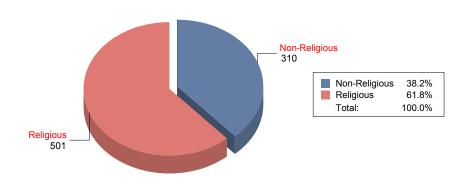


<u>STUDENTS</u>	<u>PERCENTAGE</u>
7,206	39.4%
1,464	8.0%
1,221	6.7%
1,260	6.9%
1,270	7.0%
601	3.3%
1,898	10.4%
3,353	18.3%
18,273	100.0%
	7,206 1,464 1,221 1,260 1,270 601 1,898 3,353

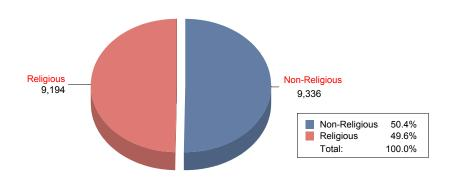
### **Private Schools by District Serving McKay Students**

DISTRICTID	<u>DISTRICTNAME</u>	<u>SCHOOLS</u>
1	ALACHUA	14
2	BAKER	1
3	BAY	3
4	BRADFORD	4
5	BREVARD	30
6	BROWARD	71
8	CHARLOTTE	7
9 10	CITRUS	3
10	CLAY COLLIER	11 11
12	COLUMBIA	3
13	DADE	119
14	DE SOTO	1
15	DIXIE	1
16	DUVAL	62
17	ESCAMBIA	9
20	GADSDEN	3
24	HAMILTON	1
27	HERNANDO	4
28	HIGHLANDS	8
29	HILLSBOROUGH	54
31	INDIAN RIVER	5
32 33	JACKSON JEFFERSON	1
35	LAKE	11
36	LEE	19
37	LEON	22
38	LEVY	2
40	MADISON	1
41	MANATEE	11
42	MARION	9
43	MARTIN	6
44	MONROE	1
45 46	NASSAU	2
46 47	OKALOOSA OKEECHOBEE	9
48	ORANGE	57
49	OSCEOLA	15
50	PALM BEACH	45
51	PASCO	16
52	PINELLAS	47
53	POLK	26
54	PUTNAM	5
55	ST. JOHNS	2
56	ST. LUCIE	7
57 59	SANTA ROSA	1
58 59	SARASOTA SEMINOLE	23 24
60	SUMTER	1
61	SUWANNEE	3
62	TAYLOR	2
63	UNION	1
64	VOLUSIA	13
65	WAKULLA	1
66	WALTON	1
Grand Total:	55	811

## Private Schools by Type Participating in McKay Scholarship Program



# McKay Student Enrollment by Type of Private School



Grand Total:	811	100.0%	18.530*	100.0%
Religious	501	61.8%	9,194	49.6%
Non-Religious	310	38.2%	9,336	50.4%
SCHOOL TYPE	<u>SCHOOLS</u>	<u>%</u>	<u>STUDENTS</u>	<u>%</u>

<sup>\*</sup> Indicates 257 students attended more than one school during the September 2006, November 2006, February 2007, and April 2007 payment periods.