



Office of Independent Education & Parental Choice

325 West Gaines Street • Suite 522 • Tallahassee, FL • 32399-0400 • 850/245-0502 • www.floridaschoolchoice.org

JOHN M. McKAY

Scholarship Program

SEPTEMBER QUARTERLY REPORT 2007

The John M. McKay Scholarships for Students with Disabilities Program allows parents of students with disabilities to choose the best academic environment for their children. Parents have the option of choosing another public school or applying for a scholarship for their child to attend an eligible private school. Over the past few years, thousands of parents have chosen the McKay Scholarship Program, making this the largest scholarship program in Florida.

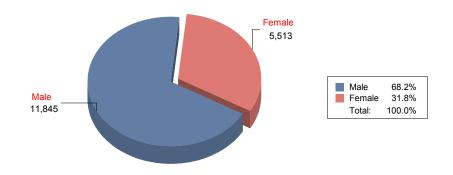
This report contains private school and student statistics for the September payment period of the 2007-2008 school year.

Next quarterly report will be available: November 2007

McKay Student Payment by District

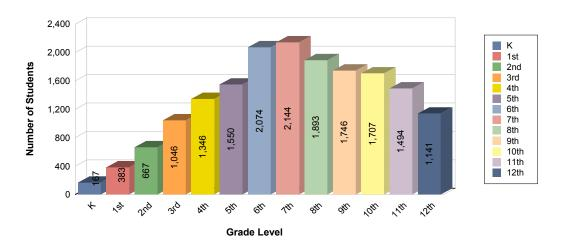
DISTRICTID	DISTRICTNAME	STUDENTS	<u>%</u>	PAYMENT AMOUNT	<u>%</u>
1	ALACHUA	125	0.72%	\$196,353.00	0.61%
2	BAKER	13	0.07%	\$20,694.25	0.06%
3	BAY	137	0.79%	\$203,684.75	0.63%
4	BRADFORD	19	0.11%	\$32,203.00	0.10%
5	BREVARD	674	3.88%	\$1,176,738.36	3.65%
6	BROWARD	1,869	10.77%	\$3,843,120.85	11.93%
7	CALHOUN	,		, , , , , , , , , , , , , , , , , , , ,	
8	CHARLOTTE	75	0.43%	\$110,407.87	0.34%
9	CITRUS	33	0.19%	\$45,966.50	0.14%
10	CLAY	232	1.34%	\$398,648.05	1.24%
11	COLLIER	115	0.66%	\$271,386.50	0.84%
12	COLUMBIA	131	0.75%	\$205,721.50	0.64%
13	DADE	3,619	20.85%	\$7,120,124.00	22.10%
14	DE SOTO				
15	DIXIE	23	0.13%	\$52,298.25	0.16%
16	DUVAL	2,457	14.15%	\$4,510,207.25	14.00%
17	ESCAMBIA	129	0.74%	\$204,501.50	0.63%
18	FLAGLER				
20	GADSDEN	50	0.29%	\$72,389.75	0.22%
21	GILCHRIST				
22	GLADES				
23	GULF				
24	HAMILTON				
25	HARDEE				
26	HENDRY	45	0.000/	¢00 700 50	0.040/
27	HERNANDO	45	0.26%	\$68,783.50 \$40,730.00	0.21%
28 29	HIGHLANDS	28	0.16%	\$40,720.00 \$4,653,463,05	0.13%
31	HILLSBOROUGH INDIAN RIVER	879 28	5.06% 0.16%	\$1,653,163.05 \$36,540.40	5.13%
32	JACKSON	28 28	0.16%	\$36,519.10 \$44,618.50	0.11% 0.14%
33	JEFFERSON	12	0.07%	\$18,093.50	0.14%
35 35	LAKE	150	0.86%	\$225,814.25	0.70%
36	LEE	297	1.71%	\$586,667.50	1.82%
37	LEON	359	2.07%	\$652,283.37	2.02%
38	LEVY	62	0.36%	\$93,804.50	0.29%
39	LIBERTY		0.0070	400,00	0.20 / 0
40	MADISON	19	0.11%	\$25,194.50	0.08%
41	MANATEE	331	1.91%	\$663,809.50	2.06%
42	MARION	113	0.65%	\$199,050.75	0.62%
43	MARTIN	36	0.21%	\$64,072.50	0.20%
44	MONROE				
45	NASSAU	34	0.20%	\$51,240.90	0.16%
46	OKALOOSA	167	0.96%	\$298,573.00	0.93%
47	OKEECHOBEE				
48	ORANGE	1,215	7.00%	\$2,287,904.00	7.10%
49	OSCEOLA	226	1.30%	\$368,397.25	1.14%
50	PALM BEACH	927	5.34%	\$1,598,514.75	4.96%
51	PASCO	302	1.74%	\$568,595.50	1.76%
52	PINELLAS	754	4.34%	\$1,354,686.34	4.20%
53	POLK	296	1.71%	\$498,376.00	1.55%
54 55	PUTNAM	30	0.17%	\$45,545.75 \$400.550.75	0.14%
55	ST. JOHNS	61	0.35%	\$126,553.75	0.39%
56 57	ST. LUCIE	138	0.80%	\$225,402.50	0.70%
57 50	SANTA ROSA	16	0.09%	\$23,364.50	0.07%
58 50	SARASOTA	288	1.66%	\$608,525.25 \$638,700.25	1.89%
59 60	SEMINOLE	371	2.14%	\$638,790.25	1.98%
60 61	SUMTER SUWANNEE	67	0.39%	\$87,008.50	0.27%
62	TAYLOR	67 12	0.39%	\$67,008.50 \$17,944.50	0.27%
63	UNION	14	0.07 70	φ 1 <i>1</i> ,344.30	0.00%
64	VOLUSIA	252	1.45%	\$413,540.70	1.28%
65	WAKULLA	16	0.09%	\$21,968.52	0.07%
66	WALTON	14	0.08%	\$21,566.52 \$20,256.50	0.06%
72	FAU LAB SCH	17	J.00 /0	Ψ20,200.00	0.0070
73	FSU LAB SCH				
75	UF LAB SCH				
Grand Total:	66	17,358	100.00%	\$32,223,954.61	100.00%
2 u i otuli		,000		+02,220,004.01	

McKay Student Enrollment by Gender



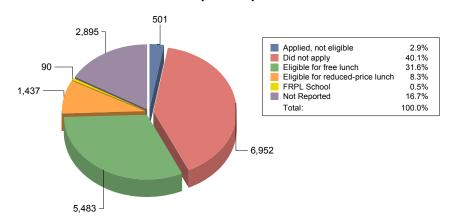
Grand Total:	17,358	100.0%
Female	5,513	31.8%
Male	11,845	68.2%
<u>GENDER</u>	<u>STUDENTS</u>	<u>PERCENTAGE</u>

McKay Student Enrollment by Grade Level



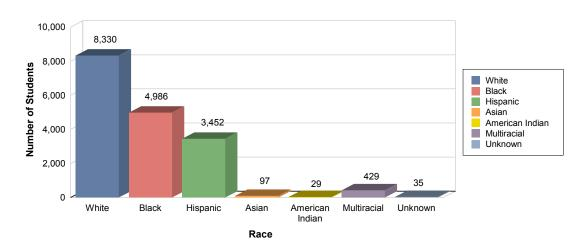
GRADE LEVEL	STUDENTS	PERCENTAGE
K	167	1.0%
1st	383	2.2%
2nd	667	3.8%
3rd	1,046	6.0%
4th	1,346	7.8%
5th	1,550	8.9%
6th	2,074	11.9%
7th	2,144	12.4%
8th	1,893	10.9%
9th	1,746	10.1%
10th	1,707	9.8%
11th	1,494	8.6%
12th	1,141	6.6%
Grand Total:	17,358	100.0%

McKay Student Eligiblility for Free and Reduced-Price Lunch (FRPL)



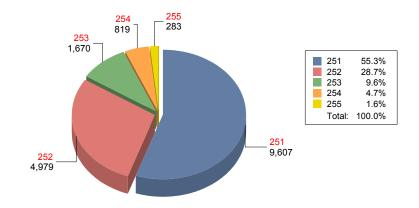
LUNCH PROGRAMS	STUDENTS	<u>PERCENTAGE</u>
Applied, not eligible	501	2.9%
Did not apply	6,952	40.1%
Eligible for free lunch	5,483	31.6%
Eligible for reduced-price lunch	1,437	8.3%
FRPL School	90	0.5%
Not Reported	2,895	16.7%
Grand Total:	17,358	100.0%

McKay Student Racial/Ethnic Enrollment



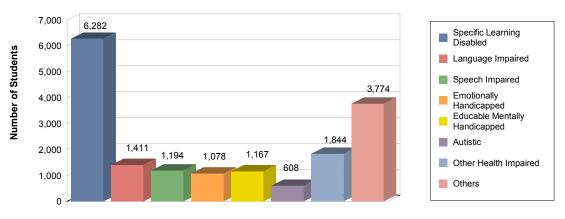
RACE	<u>STUDENTS</u>	<u>PERCENTAGE</u>
White	8,330	48.0%
Black	4,986	28.7%
Hispanic	3,452	19.9%
Asian	97	0.6%
American Indian	29	0.2%
Multiracial	429	2.5%
Unknown	35	0.2%
Grand Total:	17,358	100.0%

McKay Student Enrollment by Matrix of Services



<u>MATRIX</u>	<u>STUDENTS</u>	PERCENTAGE
251	9,607	55.3%
252	4,979	28.7%
253	1,670	9.6%
254	819	4.7%
255	283	1.6%
Grand Total:	17,358	100.0%

McKay Student Enrollment by Primary Exceptionality



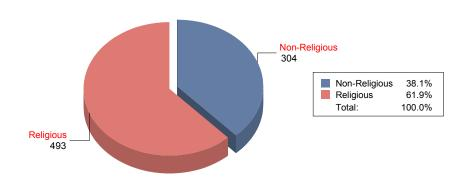
Exceptionality

Grand Total:	17,358	100.0%
Others	3,774	21.7%
Other Health Impaired	1,844	10.6%
Autistic	608	3.5%
Educable Mentally Handicapped	1,167	6.7%
Emotionally Handicapped	1,078	6.2%
Speech Impaired	1,194	6.9%
Language Impaired	1,411	8.1%
Specific Learning Disabled	6,282	36.2%
PRIMARY EXCEPTIONALITY	<u>STUDENTS</u>	PERCENTAGE

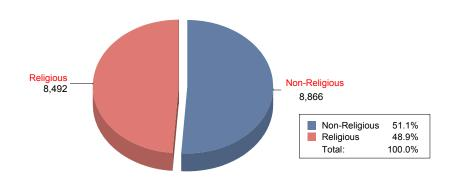
Private Schools by District Serving McKay Students

DISTRICTIO	DISTRICTNAME	60H001 6
DISTRICTID	DISTRICTNAME ALACHUA	SCHOOLS
1 2	BAKER	12 1
3	BAY	3
4	BRADFORD	4
5	BREVARD	32
6 8	BROWARD CHARLOTTE	67 7
9	CITRUS	3
10	CLAY	11
11	COLLIER	12
12 13	COLUMBIA DADE	3 120
14	DE SOTO	120
15	DIXIE	1
16	DUVAL	62
17 20	ESCAMBIA GADSDEN	10 3
20 21	GILCHRIST	ა 1
24	HAMILTON	1
27	HERNANDO	4
28	HIGHLANDS	8
29 31	HILLSBOROUGH INDIAN RIVER	48 5
32	JACKSON	1
33	JEFFERSON	1
35 36	LAKE	12
36 37	LEE LEON	17 21
38	LEVY	2
40	MADISON	1
41	MANATEE	12
42 43	MARION MARTIN	9 4
45	NASSAU	3
46	OKALOOSA	9
47 48	OKEECHOBEE ORANGE	1 55
40 49	OSCEOLA	15
50	PALM BEACH	44
51	PASCO	17
52 53	PINELLAS POLK	45 24
53 54	PUTNAM	5
55	ST. JOHNS	2 5
56	ST. LUCIE	5
57 58	SANTA ROSA SARASOTA	1 24
59	SEMINOLE	25 25
60	SUMTER	1
61	SUWANNEE	3
62 63	TAYLOR UNION	2 1
64	VOLUSIA	14
65	WAKULLA	1
66	WALTON	1
Grand Total:	55	797

Private Schools by Type Participating in McKay Scholarship Program



McKay Student Enrollment by Type of Private School



Grand Total:	797	100.0%	17,358	100.0%
Religious	493	61.9%	8,492	48.9%
Non-Religious	304	38.1%	8,866	51.1%
SCHOOL TYPE	<u>SCHOOLS</u>	<u>%</u>	<u>STUDENTS</u>	<u>%</u>