



Office of Independent Education & Parental Choice

325 West Gaines Street • Suite 522 • Tallahassee, FL • 32399-0400 • 850/245-0502 • www.floridaschoolchoice.org

JOHN M. McKAY

Scholarship Program

NOVEMBER QUARTERLY REPORT 2007

The John M. McKay Scholarships for Students with Disabilities Program allows parents of students with disabilities to choose the best academic environment for their children. Parents have the option of choosing another public school or applying for a scholarship for their child to attend an eligible private school. Over the past few years, thousands of parents have chosen the McKay Scholarship Program, making this the largest scholarship program in Florida.

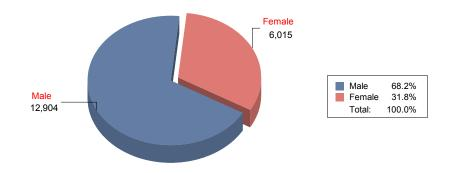
This report contains private school and student statistics for the September and November payment periods of the 2007-2008 school year.

Next quarterly report will be available: February 2008

McKay Student Payment by District

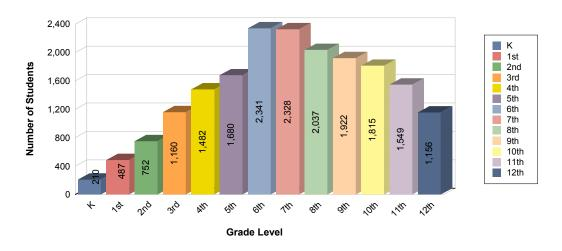
DISTRICTID	DISTRICTNAME	<u>STUDENTS</u>	<u>%</u>	PAYMENT AMOUNT	<u>%</u>
1	ALACHUA	132	0.70%	\$397,904.00	0.60%
2	BAKER	16	0.08%	\$47,114.50	0.07%
3	BAY	148	0.78%	\$427,310.75	0.64%
4	BRADFORD	24	0.13%	\$70,201.50	0.11%
5	BREVARD	783	4.14%	\$2,507,374.12	3.77%
6	BROWARD	2,305	12.18%	\$8,625,967.90	12.97%
7	CALHOUN				
8	CHARLOTTE	85	0.45%	\$227,605.00	0.34%
9	CITRUS	34	0.18%	\$92,379.75	0.14%
10	CLAY	248	1.31%	\$812,777.85	1.22%
11	COLLIER	121	0.64%	\$527,064.50	0.79%
12	COLUMBIA	145	0.77%	\$432,335.25	0.65%
13	DADE	3,807	20.12%	\$14,244,335.19	21.42%
14	DE SOTO				
15	DIXIE	24	0.13%	\$99,905.50	0.15%
16	DUVAL	2,580	13.64%	\$9,036,607.29	13.59%
17	ESCAMBIA	146	0.77%	\$433,069.50	0.65%
18	FLAGLER				
20	GADSDEN	54	0.29%	\$148,837.75	0.22%
21	GILCHRIST				
22	GLADES				
23	GULF				
24	HAMILTON				
25	HARDEE				
26	HENDRY				
27	HERNANDO	50	0.26%	\$140,945.50	0.21%
28	HIGHLANDS	35	0.18%	\$90,813.25	0.14%
29	HILLSBOROUGH	897	4.74%	\$3,273,213.75	4.92%
31	INDIAN RIVER	33	0.17%	\$80,069.70	0.12%
32	JACKSON	30	0.16%	\$88,285.25	0.13%
33	JEFFERSON	12	0.06%	\$30,218.00	0.05%
35	LAKE	157	0.83%	\$449,904.25	0.68%
36	LEE	340	1.80%	\$1,258,991.00	1.89%
37	LEON	378	2.00%	\$1,321,418.54	1.99%
38	LEVY	65	0.34%	\$189,594.50	0.29%
39	LIBERTY				
40	MADISON	21	0.11%	\$54,736.50	0.08%
41	MANATEE	356	1.88%	\$1,353,715.56	2.04%
42	MARION	115	0.61%	\$397,603.50	0.60%
43	MARTIN	42	0.22%	\$131,240.50	0.20%
44	MONROE	14	0.07%	\$39,827.50	0.06%
45	NASSAU	37	0.20%	\$107,573.30	0.16%
46	OKALOOSA	185	0.98%	\$630,759.25	0.95%
47	OKEECHOBEE				
48	ORANGE	1,384	7.32%	\$4,938,085.75	7.43%
49	OSCEOLA	251	1.33%	\$758,635.25	1.14%
50	PALM BEACH	953	5.04%	\$3,176,517.75	4.78%
51	PASCO	322	1.70%	\$1,134,684.00	1.71%
52	PINELLAS	839	4.43%	\$2,889,557.86	4.34%
53	POLK	335	1.77%	\$1,070,997.75	1.61%
54	PUTNAM	32	0.17%	\$92,395.75	0.14%
55	ST. JOHNS	71	0.38%	\$271,456.25	0.41%
56	ST. LUCIE	150	0.79%	\$463,144.25	0.70%
57	SANTA ROSA	17	0.09%	\$48,112.25	0.07%
58	SARASOTA	304	1.61%	\$1,239,689.25	1.86%
59	SEMINOLE	372	1.97%	\$1,252,775.25	1.88%
60	SUMTER				
61	SUWANNEE	72	0.38%	\$181,881.00	0.27%
62	TAYLOR	12	0.06%	\$35,889.00	0.05%
63	UNION				
64	VOLUSIA	264	1.40%	\$841,795.40	1.27%
65	WAKULLA	17	0.09%	\$45,272.32	0.07%
66	WALTON	14	0.07%	\$40,513.00	0.06%
72	FAU LAB SCH				
73	FSU LAB SCH				
75	UF LAB SCH				
Grand Total:	66	18,919	100.00%	\$66,505,736.53	100.00%

McKay Student Enrollment by Gender



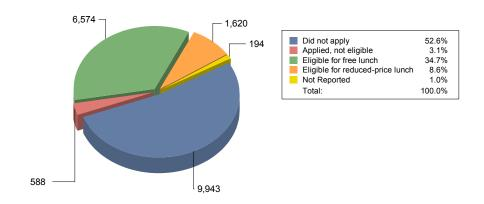
Grand Total:	18,919	100.0%	
Female	6,015	31.8%	
Male	12,904	68.2%	
<u>GENDER</u>	<u>STUDENTS</u>	<u>PERCENTAGE</u>	

McKay Student Enrollment by Grade Level



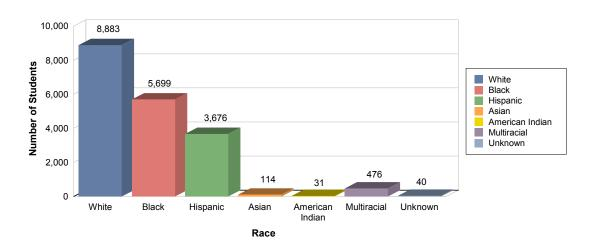
GRADE LEVEL	<u>STUDENTS</u>	PERCENTAGE
K	210	1.1%
1st	487	2.6%
2nd	752	4.0%
3rd	1,160	6.1%
4th	1,482	7.8%
5th	1,680	8.9%
6th	2,341	12.4%
7th	2,328	12.3%
8th	2,037	10.8%
9th	1,922	10.2%
10th	1,815	9.6%
11th	1,549	8.2%
12th	1,156	6.1%
Grand Total:	18,919	100.0%

McKay Student Eligiblility for Free and Reduced-Price Lunch (FRPL)



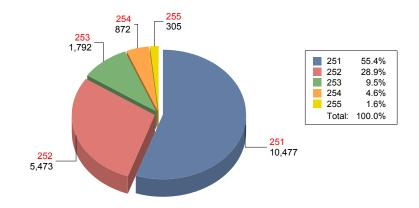
LUNCH PROGRAMS	<u>STUDENTS</u>	<u>PERCENTAGE</u>
Did not apply	9,943	52.6%
Applied, not eligible	588	3.1%
Eligible for free lunch	6,574	34.7%
Eligible for reduced-price lunc	ch 1,620	8.6%
Not Reported	194	1.0%
Grand Total:	18,919	100.0%

McKay Student Racial/Ethnic Enrollment



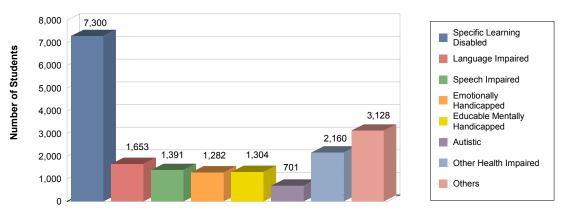
RACE	<u>STUDENTS</u>	<u>PERCENTAGE</u>
White	8,883	47.0%
Black	5,699	30.1%
Hispanic	3,676	19.4%
Asian	114	0.6%
American Indian	31	0.2%
Multiracial	476	2.5%
Unknown	40	0.2%
Grand Total:	18,919	100.0%

McKay Student Enrollment by Matrix of Services



<u>MATRIX</u>	<u>STUDENTS</u>	<u>PERCENTAGE</u>
251	10,477	55.4%
252	5,473	28.9%
253	1,792	9.5%
254	872	4.6%
255	305	1.6%
Grand Total:	18,919	100.0%

McKay Student Enrollment by Primary Exceptionality



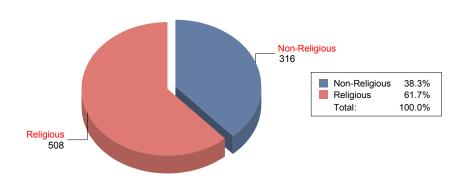
Exceptionality

PRIMARY EXCEPTIONALITY	<u>STUDENTS</u>	PERCENTAGE
Specific Learning Disabled	7,300	38.6%
Language Impaired	1,653	8.7%
Speech Impaired	1,391	7.4%
Emotionally Handicapped	1,282	6.8%
Educable Mentally Handicapped	1,304	6.9%
Autistic	701	3.7%
Other Health Impaired	2,160	11.4%
Others	3,128	16.5%
Grand Total:	18,919	100.0%

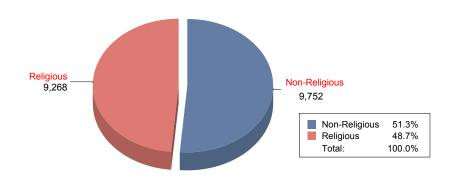
Private Schools by District Serving McKay Students

DISTRICTID	DISTRICTNAME	<u>SCHOOLS</u>
1	ALACHUA	13
2	BAKER	1
3	BAY	3
4	BRADFORD	4
5	BREVARD	32
6	BROWARD	68
8	CHARLOTTE	7
9	CITRUS	3
10	CLAY	12
11	COLLIER	12
12	COLUMBIA	3
13	DADE	127
14	DE SOTO	1
15	DIXIE	1
16	DUVAL	64
17	ESCAMBIA	10
20	GADSDEN	3
21	GILCHRIST	1
24	HAMILTON	1
27	HERNANDO	4
28	HIGHLANDS	8
29	HILLSBOROUGH	49
31	INDIAN RIVER	5
32	JACKSON	1
33	JEFFERSON	1
35	LAKE	14
36	LEE	18
37	LEON	20
38	LEVY	2
40	MADISON	2
41	MANATEE	12
42	MARION	9
43	MARTIN	5
44	MONROE	1
45	NASSAU	3
46	OKALOOSA	9
47	OKEECHOBEE	1
48	ORANGE	58
49	OSCEOLA	16
50	PALM BEACH	45
51 52	PASCO	17
52 53	PINELLAS	47 24
53 54	POLK PUTNAM	
55 55	ST. JOHNS	5 2
56	ST. LUCIE	5
57	SANTA ROSA	2
58	SARASOTA	24
59	SEMINOLE	26
60	SUMTER	1
61	SUWANNEE	3
62	TAYLOR	2
63	UNION	1
64	VOLUSIA	14
65	WAKULLA	1
66	WALTON	1
Grand Total:	56	824

Private Schools by Type Participating in McKay Scholarship Program



McKay Student Enrollment by Type of Private School



Grand Total:	824	100.0%	19,020*	100.0%
Religious	508	61.7%	9,268	48.7%
Non-Religious	316	38.3%	9,752	51.3%
SCHOOL TYPE	<u>SCHOOLS</u>	<u>%</u>	<u>STUDENTS</u>	<u>%</u>

^{*} Indicates 101 students attended more than one school during the September 2007 and the November 2007 payment periods.