

325 West Gaines Street • Suite 522 • Tallahassee, FL • 32399-0400 • 850/245-0502 • www.floridaschoolchoice.org

JOHN M. McKAY

Scholarship Program

FEBRUARY QUARTERLY REPORT 2008

The John M. McKay Scholarships for Students with Disabilities Program allows parents of students with disabilities to choose the best academic environment for their children. Parents have the option of choosing another public school or applying for a scholarship for their child to attend an eligible private school. Over the past few years, thousands of parents have chosen the McKay Scholarship Program for their children's education.

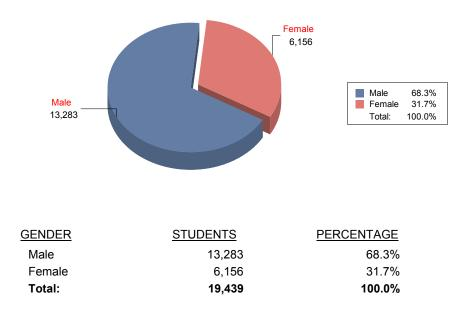
This report contains private school and student statistics for the September, November, and February payment periods of the 2007-2008 school year.

Next quarterly report will be available: June 2008

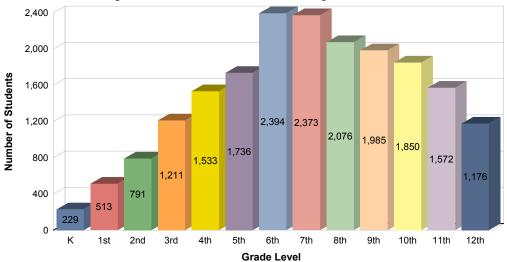
McKay Student Payment by District

DISTRICTID	DISTRICTNAME	STUDENTS	<u>%</u>	PAYMENT AMOUNT	<u>%</u>
1	ALACHUA	136	0.70%	\$599,334.00	0.60%
2	BAKER	19	0.10%	\$76,402.00	0.08%
3	BAY	154	0.79%	\$634,987.75	0.64%
4	BRADFORD	26	0.13%	\$109,335.75	0.11%
5	BREVARD	819	4.21%	\$3,804,649.77	3.83%
6	BROWARD	2,351	12.09%	\$12,770,042.10	12.87%
7	CALHOUN				
8	CHARLOTTE	86	0.44%	\$341,767.13	0.34%
9	CITRUS	35	0.18%	\$136,795.75	0.14%
10	CLAY	259	1.33%	\$1,217,696.40	1.23%
11	COLLIER	124	0.64%	\$765,356.25	0.77%
12 13	COLUMBIA DADE	146	0.75%	\$642,008.75	0.65%
13	DE SOTO	3,898	20.05%	\$21,251,270.51	21.42%
15	DIXIE	29	0.15%	\$155,745.50	0.16%
16	DUVAL	2,638	13.57%	\$13,538,271.46	13.65%
17	ESCAMBIA	157	0.81%	\$669,896.50	0.68%
18	FLAGLER	13	0.07%	\$67,776.75	0.07%
20	GADSDEN	61	0.31%	\$233,827.00	0.24%
21	GILCHRIST	13	0.07%	\$43,713.50	0.04%
22	GLADES			<i>•</i> ••••••	
23	GULF				
24	HAMILTON				
25	HARDEE				
26	HENDRY				
27	HERNANDO	52	0.27%	\$208,689.75	0.21%
28	HIGHLANDS	36	0.19%	\$134,251.50	0.14%
29	HILLSBOROUGH	918	4.72%	\$4,841,403.76	4.88%
31	INDIAN RIVER	34	0.17%	\$122,227.75	0.12%
32	JACKSON	30	0.15%	\$128,157.00	0.13%
33	JEFFERSON	12	0.06%	\$46,693.00	0.05%
35	LAKE	161	0.83%	\$658,188.75	0.66%
36	LEE	356	1.83%	\$1,894,453.00	1.91%
37	LEON	381	1.96%	\$1,961,811.97	1.98%
38	LEVY	65	0.33%	\$280,778.25	0.28%
39	LIBERTY				
40	MADISON	22	0.11%	\$79,712.75	0.08%
41	MANATEE	370	1.90%	\$2,056,091.31	2.07%
42	MARION	117	0.60%	\$589,216.00	0.59%
43	MARTIN	42	0.22%	\$195,933.75	0.20%
44	MONROE	15	0.08%	\$63,200.25	0.06%
45	NASSAU	37	0.19%	\$160,462.70	0.16%
46	OKALOOSA	187	0.96%	\$942,031.25	0.95%
47	OKEECHOBEE	4 400	7.050/		7 400/
48	ORANGE	1,409	7.25%	\$7,357,730.75	7.42%
49 50		269	1.38%	\$1,160,810.00	1.17%
50 51	PALM BEACH PASCO	986	5.07% 1.71%	\$4,748,224.25	4.79% 1.69%
52	PINELLAS	332 861	4.43%	\$1,681,261.75 \$4,288,754,00	4.32%
52	POLK	346	1.78%	\$4,288,754.09 \$1,592,346.75	4.32%
54	PUTNAM	346	0.17%	\$1,592,546.75	0.14%
55	ST. JOHNS	72	0.37%	\$407,474.00	0.41%
56	ST. LUCIE	156	0.80%	\$692,366.25	0.70%
57	SANTA ROSA	17	0.09%	\$71,142.25	0.07%
58	SARASOTA	318	1.64%	\$1,855,551.25	1.87%
59	SEMINOLE	386	1.99%	\$1,853,684.75	1.87%
60	SUMTER	12	0.06%	\$36,634.25	0.04%
61	SUWANNEE	72	0.37%	\$267,462.75	0.27%
62	TAYLOR	14	0.07%	\$54,843.00	0.06%
63	UNION				
64	VOLUSIA	265	1.36%	\$1,216,463.60	1.23%
65	WAKULLA	18	0.09%	\$69,473.99	0.07%
66	WALTON	14	0.07%	\$60,381.75	0.06%
72	FAU LAB SCH				
73	FSU LAB SCH				
75	UF LAB SCH				
Total:	66	19,439	100.00%	\$99,212,622.04	100.00%

Note: Blanks indicate less than 11 students per district and are not displayed but calculated in total in order to protect student confidentiality.

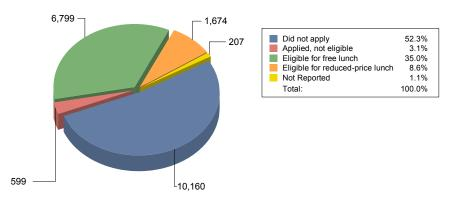


McKay Student Enrollment by Grade Level

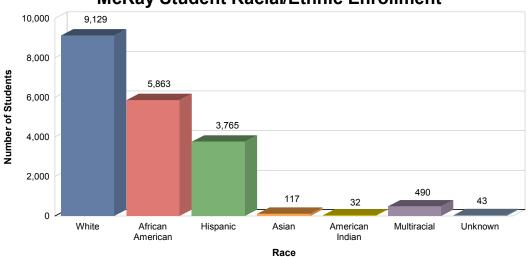


GRADE LEVEL	STUDENTS	PERCENTAGE
К	229	1.2%
1st	513	2.6%
2nd	791	4.1%
3rd	1,211	6.2%
4th	1,533	7.9%
5th	1,736	8.9%
6th	2,394	12.3%
7th	2,373	12.2%
8th	2,076	10.7%
9th	1,985	10.2%
10th	1,850	9.5%
11th	1,572	8.1%
12th	1,176	6.0%
Total:	19,439	100.0%

McKay Student Eligiblility for Free and Reduced-Price Lunch (FRPL)

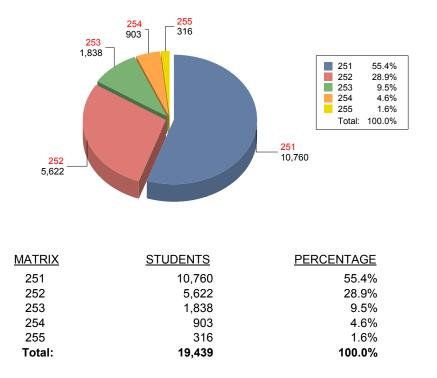


LUNCH PROGRAMS	STUDENTS	<u>PERCENTAGE</u>
Did not apply	10,160	52.3%
Applied, not eligible	599	3.1%
Eligible for free lunch	6,799	35.0%
Eligible for reduced-price lunch	1,674	8.6%
Not Reported	207	1.1%
Total:	19,439	100.0%

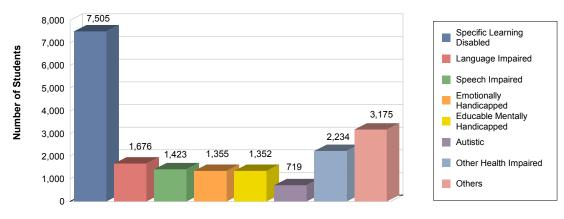


McKay Student Racial/Ethnic Enrollment

RACE	STUDENTS	PERCENTAGE
White	9,129	47.0%
African American	5,863	30.2%
Hispanic	3,765	19.4%
Asian	117	0.6%
American Indian	32	0.2%
Multiracial	490	2.5%
Unknown	43	0.2%
Total:	19,439	100.0%



McKay Student Enrollment by Primary Exceptionality



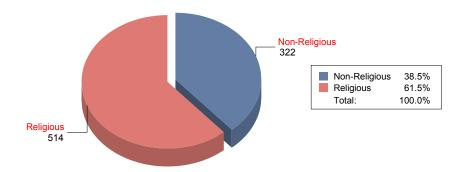


PRIMARY EXCEPTIONALITY	STUDENTS	PERCENTAGE
Specific Learning Disabled	7,505	38.6%
Language Impaired	1,676	8.6%
Speech Impaired	1,423	7.3%
Emotionally Handicapped	1,355	7.0%
Educable Mentally Handicapped	1,352	7.0%
Autistic	719	3.7%
Other Health Impaired	2,234	11.5%
Others	3,175	16.3%
Total:	19,439	100.0%

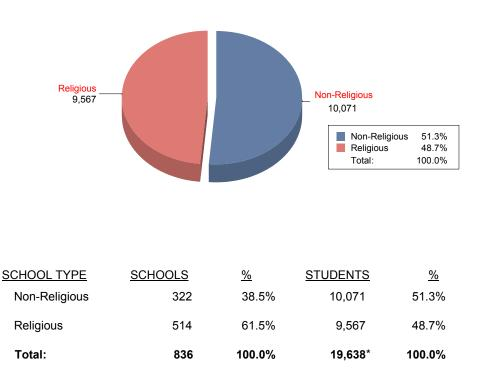
Private Schools by District Serving McKay Students

DISTRICTID	DISTRICTNAME	<u>SCHOOLS</u>
1	ALACHUA	13
2 3	BAKER	1
3 4	BAY BRADFORD	3 4
4 5	BREVARD	33
6	BROWARD	68
8	CHARLOTTE	7
9	CITRUS	3
10	CLAY	12
11	COLLIER	12
12	COLUMBIA	3
13	DADE	130
14	DE SOTO	1
15	DIXIE	1
16	DUVAL	65
17	ESCAMBIA	10
20	GADSDEN	4
21	GILCHRIST	1
24	HAMILTON	1
27	HERNANDO	4
28	HIGHLANDS	8
29	HILLSBOROUGH	49
31	INDIAN RIVER	5
32	JACKSON	1
33	JEFFERSON	1
35	LAKE	14
36	LEE	19
37 38	LEON LEVY	20 2
38 40	MADISON	2
40	MANATEE	12
42	MARION	10
43	MARTIN	5
44	MONROE	1
45	NASSAU	3
46	OKALOOSA	9
47	OKEECHOBEE	1
48	ORANGE	59
49	OSCEOLA	16
50	PALM BEACH	46
51	PASCO	17
52	PINELLAS	48
53	POLK	25
54	PUTNAM	5
55	ST. JOHNS	2
56 57	ST. LUCIE	5 2
57 58	SANTA ROSA SARASOTA	24
59	SEMINOLE	24
60	SUMTER	1
61	SUWANNEE	3
62	TAYLOR	2
63	UNION	_ 1
64	VOLUSIA	14
65	WAKULLA	1
66	WALTON	1
Total:	56	836
i otal.	~~	030

Private Schools by Type Participating in McKay Scholarship Program



McKay Student Enrollment by Type of Private School



* Indicates 199 students attended more than one school during the September 2007, the November 2007, and the February 2008 payment periods.