



Office of Independent Education & Parental Choice

325 West Gaines Street • Suite 522 • Tallahassee, FL • 32399-0400 • 850/245-0502 • www.floridaschoolchoice.org

JOHN M. McKAY

Scholarship Program

SEPTEMBER QUARTERLY REPORT 2008

The John M. McKay Scholarships for Students with Disabilities Program allows parents of students with disabilities to choose the best academic environment for their children. Parents have the option of choosing another public school or applying for a scholarship for their child to attend an eligible private school. Over the past few years, thousands of parents have chosen the McKay Scholarship Program for their children's education.

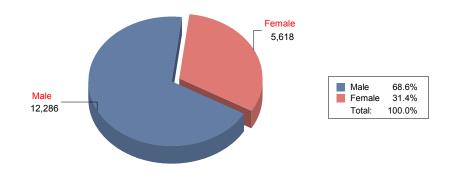
This report contains private school and student statistics for the September payment period of the 2008-2009 school year.

Next quarterly report will be available: November 2008

McKay Student Payment by District

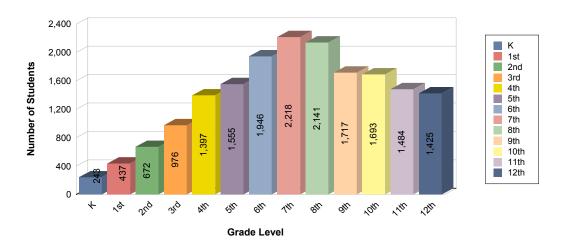
DISTRICTID	DISTRICTNAME	<u>STUDENTS</u>	<u>%</u>	PAYMENT AMOUNT	<u>%</u>
1	ALACHUA	134	0.75%	\$208,647.50	0.64%
2	BAKER	14	0.08%	\$20,795.75	0.06%
3	BAY	145	0.81%	\$246,267.75	0.76%
4	BRADFORD	45	0.25%	\$75,155.75	0.23%
5	BREVARD	783	4.37%	\$1,350,047.83	4.15%
6	BROWARD	2,116	11.82%	\$4,166,191.00	12.81%
7	CALHOUN	,		, , ,	
8	CHARLOTTE	68	0.38%	\$103,467.75	0.32%
9	CITRUS	40	0.22%	\$55,085.00	0.17%
10	CLAY	243	1.36%	\$397,765.60	1.22%
11	COLLIER	112	0.63%	\$260,022.00	0.80%
12	COLUMBIA	120	0.67%	\$183,010.50	0.56%
13	DADE	3,546	19.81%	\$6,826,619.91	20.98%
14	DE SOTO	3,340	13.0170	\$0,020,019.91	20.3070
15	DIXIE	31	0.17%	\$50.050.75	0.18%
16	DUVAL		13.40%	\$59,950.75 \$4,977,994,97	13.15%
17	ESCAMBIA	2,400 140	0.78%	\$4,277,224.97	0.68%
18		140	0.7676	\$220,222.87	0.00 /6
	FLAGLER		0.240/	* 77.040.75	0.040/
20	GADSDEN	55	0.31%	\$77,843.75	0.24%
21	GILCHRIST	18	0.10%	\$29,373.75	0.09%
22	GLADES				
23	GULF				
24	HAMILTON	15	0.08%	\$22,019.75	0.07%
26	HENDRY				
27	HERNANDO	41	0.23%	\$59,391.50	0.18%
28	HIGHLANDS	39	0.22%	\$55,104.23	0.17%
29	HILLSBOROUGH	829	4.63%	\$1,526,252.00	4.69%
30	HOLMES				
31	INDIAN RIVER	39	0.22%	\$54,825.00	0.17%
32	JACKSON	27	0.15%	\$38,719.00	0.12%
33	JEFFERSON				
35	LAKE	158	0.88%	\$228,389.50	0.70%
36	LEE	311	1.74%	\$611,275.75	1.88%
37	LEON	340	1.90%	\$586,263.73	1.80%
38	LEVY	72	0.40%	\$103,356.00	0.32%
39	LIBERTY			,,	
40	MADISON	16	0.09%	\$20,604.75	0.06%
41	MANATEE	338	1.89%	\$691,164.49	2.12%
42	MARION	132	0.74%	\$222,974.50	0.69%
43	MARTIN	44	0.25%	\$72,601.50	0.22%
44	MONROE	**	0.2070	ψ. <u>2,00</u> 00	0.2270
45	NASSAU	42	0.23%	\$67,576.75	0.21%
46	OKALOOSA	133	0.74%	\$229,442.25	0.71%
47	OKEECHOBEE	133	0.7 4 /0	\$229,442.23	0.7 1 70
48	ORANGE	1 424	7.94%	\$2,640,404,60	8.12%
49		1,421	1.72%	\$2,640,404.69	1.53%
	OSCEOLA	308		\$498,053.00	4.52%
50 51	PALM BEACH	844	4.71%	\$1,471,775.92	
51 52	PASCO	294	1.64%	\$554,130.75	1.70%
52	PINELLAS	749	4.18%	\$1,316,037.11	4.04%
53	POLK	277	1.55%	\$433,666.50	1.33%
54	PUTNAM	38	0.21%	\$58,230.25	0.18%
55	ST. JOHNS	69	0.39%	\$143,252.75	0.44%
56	ST. LUCIE	144	0.80%	\$226,606.75	0.70%
57	SANTA ROSA	21	0.12%	\$32,105.25	0.10%
58	SARASOTA	281	1.57%	\$578,628.75	1.78%
59	SEMINOLE	419	2.34%	\$745,463.75	2.29%
60	SUMTER	13	0.07%	\$18,133.50	0.06%
61	SUWANNEE	65	0.36%	\$82,672.50	0.25%
62	TAYLOR				
63	UNION				
64	VOLUSIA	264	1.47%	\$425,672.08	1.31%
65	WAKULLA	19	0.11%	\$24,146.25	0.07%
66	WALTON	13	0.07%	\$18,230.75	0.06%
72	FAU LAB PBCH				
73	FSU LAB LEON				
Total:	65	17,904	100.00%	\$32,535,652.43	100.00%

McKay Student Enrollment by Gender



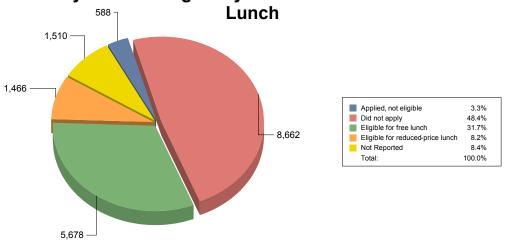
<u>GENDER</u>	<u>STUDENTS</u>	<u>PERCENTAGE</u>
Male	12,286	68.6%
Female	5,618	31.4%
Total:	17,904	100.0%

McKay Student Enrollment by Grade Level



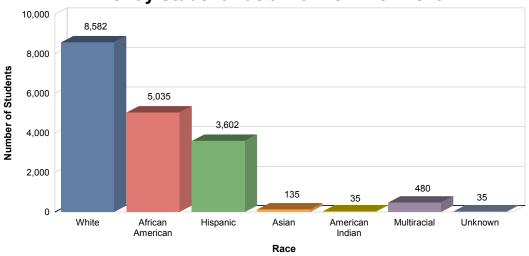
GRADE LEVEL	STUDENTS	<u>PERCENTAGE</u>
K	243	1.4%
1st	437	2.4%
2nd	672	3.8%
3rd	976	5.5%
4th	1,397	7.8%
5th	1,555	8.7%
6th	1,946	10.9%
7th	2,218	12.4%
8th	2,141	12.0%
9th	1,717	9.6%
10th	1,693	9.5%
11th	1,484	8.3%
12th	1,425	8.0%
Total:	17,904	100.0%

McKay Student Eligiblility for Free and Reduced-Price



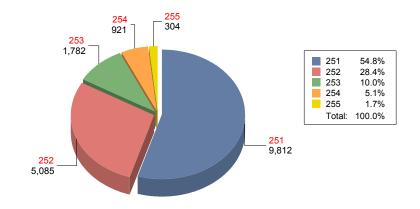
Total:	17,904	100.0%
Not Reported	1,510	8.4%
Eligible for reduced-price lunch	1,466	8.2%
Eligible for free lunch	5,678	31.7%
Did not apply	8,662	48.4%
Applied, not eligible	588	3.3%
<u>LUNCH PROGRAMS</u>	<u>STUDENTS</u>	PERCENTAGE

McKay Student Racial/Ethnic Enrollment



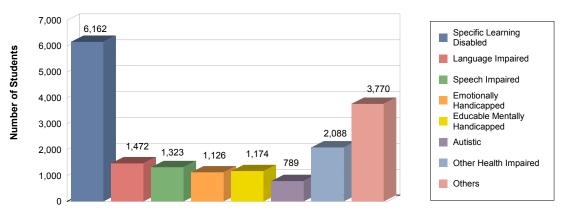
<u>RACE</u>	<u>STUDENTS</u>	<u>PERCENTAGE</u>
White	8,582	47.9%
African American	5,035	28.1%
Hispanic	3,602	20.1%
Asian	135	0.8%
American Indian	35	0.2%
Multiracial	480	2.7%
Unknown	35	0.2%
Total:	17,904	100.0%

McKay Student Enrollment by Matrix of Services



<u>MATRIX</u>	STUDENTS	PERCENTAGE
251	9,812	54.8%
252	5,085	28.4%
253	1,782	10.0%
254	921	5.1%
255	304	1.7%
Total:	17.904	100.0%

McKay Student Enrollment by Primary Exceptionality



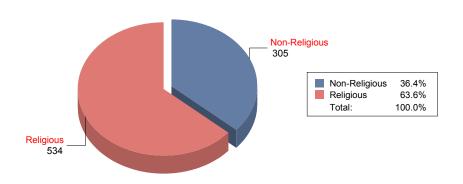
Exceptionality

Total:	17,904	100.0%
Total	47.004	100.0%
Others	3,770	21.1%
Other Health Impaired	2,088	11.7%
Autistic	789	4.4%
Educable Mentally Handicapped	1,174	6.6%
Emotionally Handicapped	1,126	6.3%
Speech Impaired	1,323	7.4%
Language Impaired	1,472	8.2%
Specific Learning Disabled	6,162	34.4%
PRIMARY EXCEPTIONALITY	<u>STUDENTS</u>	<u>PERCENTAGE</u>

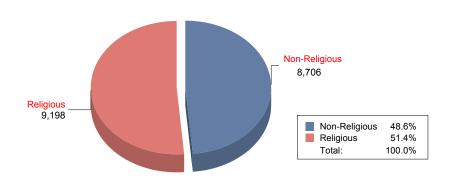
Private Schools by District Serving McKay Students

DISTRICTID	DISTRICTNAME	<u>SCHOOLS</u>
1	ALACHUA	15
2	BAKER	1
3	BAY	4
4	BRADFORD	5
5	BREVARD	35
6	BROWARD	76
8	CHARLOTTE	7
9	CITRUS	3
10 11	CLAY COLLIER	11 10
12	COLLIER	3
13	DADE	125
14	DE SOTO	1 1
15	DIXIE	1
16	DUVAL	66
17	ESCAMBIA	10
20	GADSDEN	4
21	GILCHRIST	1
24	HAMILTON	2
27	HERNANDO	4
28	HIGHLANDS	6
29	HILLSBOROUGH	50
30	HOLMES INDIAN RIVER	1
31 32	JACKSON	5 1
32 33	JEFFERSON	1
34	LAFAYETTE	1
35	LAKE	17
36	LEE	18
37	LEON	22
38	LEVY	3
40	MADISON	2
41	MANATEE	13
42	MARION	10
43	MARTIN	6
45	NASSAU	3
46	OKALOOSA	6
47	OKEECHOBEE ORANGE	1
48 49	OSCEOLA	57 15
50	PALM BEACH	40
51	PASCO	19
52	PINELLAS	45
53	POLK	23
54	PUTNAM	5
55	ST. JOHNS	3
56	ST. LUCIE	6
57	SANTA ROSA	3
58	SARASOTA	22
59	SEMINOLE	28
60 61	SUMTER	1
61 62	SUWANNEE TAYLOR	2
63	UNION	1
64	VOLUSIA	16
65	WAKULLA	10
66	WALTON	1
Total:	57	839

Private Schools by Type Participating in McKay Scholarship Program



McKay Student Enrollment by Type of Private School



Non-Religious Religious	305 534	36.4% 63.6%	8,706 9.198	48.6% 51.4%
Religious	534	63.6%	9,198	51.4%
Total:	839	100.0%	17 904	100.0%