

325 West Gaines Street • Suite 522 • Tallahassee, FL • 32399-0400 • 850/245-0502 • www.floridaschoolchoice.org

JOHN M. McKAY

Scholarship Program

NOVEMBER QUARTERLY REPORT 2008

The John M. McKay Scholarships for Students with Disabilities Program allows parents of students with disabilities to choose the best academic environment for their children. Parents have the option of choosing another public school or applying for a scholarship for their child to attend an eligible private school. Over the past few years, thousands of parents have chosen the McKay Scholarship Program for their children's education.

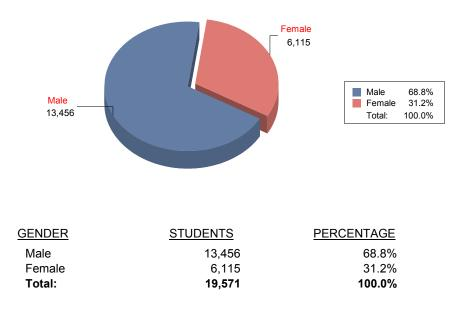
This report contains private school and student statistics for the September and November payment periods of the 2008-2009 school year.

Next quarterly report will be available: March 2009

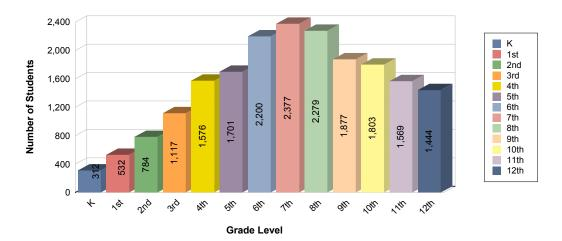
McKay Student Payment by District

1 ALACHUA 146 0.75% 543265.25 0.04% 2 BAKER 21 0.11% S55,317.5 0.08% 3 BAY 161 0.82% S505,764.00 0.75% 4 BRADFORD 52 0.27% S156,555.00 0.23% 5 BROWARD 2.312 1.181% S205,141.75 0.03% 6 BROWARD 2.312 1.181% S16,552.70 1.18% 7 CALHOUN 7 2.205,141.75 0.03% 9 CITRUS 41 0.21% S16,852.87.27 1.18% 10 CLLPY 2.99 1.27% S386,657.20 0.03% 11 COLLIER 133 0.68% S380,853.72 0.03% 12 COLLIER 3.846 18.65% S110,442.20 20.27% 14 DE SOTO 0.15% S16,442.00 0.27% 0.28% 15 DIVAL 2.649 15.443 20.60% S206,141.75	DISTRICTID	DISTRICTNAME	STUDENTS	<u>%</u>	PAYMENT AMOUNT	<u>%</u>
3 BAY 161 0.82% S305,764.00 0.75% 4 BRADPORD 52 0.27% S156,956,50 0.23% 5 BREVARD 2.312 11.81% S1,592,207,50 0.27% 6 BROWARD 2.312 11.81% S1,592,207,50 0.27% 8 CHARLOTTE 73 0.37% S205,141,75 0.30% 9 CITRUS 41 0.21% S785,727,70 0.16% 10 CLUER 23 0.65% S369,659,75 0.65% 11 COLURE 30 0.65% S369,659,75 0.65% 13 DADE 3.466 19.65% S140,84,220 0.07% 14 DE SOTO 30 32% S172,731,50 0.26% 14 DE SOTO 30 32% S172,731,50 0.26% 15 DIXE 30 0.32% S172,731,50 0.26% 20 GADEN 63 0.32% S110,84,740,74 0	1	ALACHUA	146	0.75%	\$432,956.25	0.64%
4 BRADPORD 52 0.27% \$156,556,50 0.23% 5 BREVARD 2,312 11.81% \$2,756,646,44 4,00% 6 BROWARD 2,312 11.81% \$2,756,646,44 4,00% 7 CALHOUN 12.73% \$205,141,75 0.03% 9 CITRUS 41 0.21% \$108,871,50 0.06% 10 CLAY 249 1.27% \$778,728,70 0.03% 11 COLUMBIA 128 0.65% \$538,659,75 0.05% 13 DADE 3.846 19.65% \$14,04,242,20 20.87% 14 DE SOTO 30 0.15% \$14,412,00 0.17% 16 DUVAL 2,649 13.54% \$9.083,491.35 3.46% 20 GADSPEN 63 0.32% \$172,731.60 0.22% 21 GLORIS 51 0.06% \$42,730.25 0.06% 22 GLAR 51 0.08% \$143,290.00 0.21% <td>2</td> <td>BAKER</td> <td>21</td> <td>0.11%</td> <td>\$55,381.75</td> <td>0.08%</td>	2	BAKER	21	0.11%	\$55,381.75	0.08%
5 BREVARD 863 4.41% \$2,765,845.44 4.10% 6 BROWARD 2,312 11.131% \$8,992,207.50 12.73% 7 CALHOUN 73 0.037% \$205,4147.5 0.037% 9 CITRUS 41 0.21% \$708,572.87 0.16% 10 CLLY 249 12.73% \$755,727.70 0.15% 11 COLLUER 133 0.68% \$358,872.55 0.55% 12 COLUMBIA 128 0.65% \$314,084,242.20 20.87% 14 DESOTO 3.846 19.65% \$314,084,242.20 20.87% 15 DIXIE 30 0.15% \$316,842,50 0.72% 16 DUXAL 2.649 13.54% \$39,083,491.35 13.46% 16 DUXE 30 0.32% \$172,731.50 0.26% 21 GLOER 63 0.32% \$172,731.50 0.26% 22 GLIF 30 0.13% \$432,00.		BAY	161		\$505,764.00	
6 BROWARD 2,312 11.81% \$8,592.207.50 12.73% 7 CALHOUN 73 0.37% \$205,141.76 0.30% 9 CITRUS 44 0.21% \$108.871.50 0.16% 10 CLAY 249 1.27% \$778.572.870 0.13% 11 COLLIER 133 0.65% \$366.987.5 0.55% 12 COLUMEIA 12.8 0.65% \$144.084.242.20 20.87% 14 DE SOTO 11 0.15% \$116.412.00 0.17% 15 DIVAL 2.649 13.54% \$9.083.491.35 13.46% 16 DIVAL 2.649 13.54% \$9.083.491.35 13.46% 16 DIVAL 2.649 13.54% \$9.083.491.35 13.46% 17 ELSOLER 13 0.32% \$70.249.76 0.02% 21 GLICHRIST 26 0.27% \$141.920.00.29% 0.21% 22 GLADES 30 0.15% <t< td=""><td></td><td>BRADFORD</td><td>52</td><td>0.27%</td><td>\$156,956.50</td><td>0.23%</td></t<>		BRADFORD	52	0.27%	\$156,956.50	0.23%
7 CALHOUN State State 8 CHARLOTTE 73 0.37% \$205,141,75 0.30% 9 CITRUS 41 0.21% \$108,871,85 0.48% 10 CLAY 249 1.27% \$765,728,70 1.16% 11 COLUMBIA 128 0.65% \$3566,69,72.5 0.83% 12 COLUMBIA 128 0.65% \$3566,69,72.5 0.83% 13 DADE 3.846 19.65% \$14,044,242.2 0.208% 14 DE SOTO 11 DIVIE 30 0.15% \$116,412.00 0.17% 15 DIVAL 2,649 13.34% \$9,038,491.35 10.42% 20 GADSDEN 63 0.32% \$172,731.60 0.26% 21 GLICHRIST 26 0.13% \$70,249.75 0.10% 22 GLADES 0.15% \$114,041.20 0.17% 23 GULF 2 0.27% \$144,290.00 0.21%		BREVARD	863	4.41%	\$2,766,646.44	4.10%
8 CHARLOTTE 73 0.37% \$205,141,75 0.30% 9 CITRUS 44 0.21% \$765,728,70 0.16% 10 CLAV 249 1.27% \$756,728,70 0.63% 11 COLLUMBIA 128 0.65% \$546,859,75 0.63% 12 COLLUMBIA 128 0.65% \$546,659,75 0.55% 13 DADE 3,846 19.65% \$14,664,242,20 0.75% 14 DE SOTO 0 15% \$116,412,00 0.17% 15 DIVAE 30 0.15% \$116,412,00 0.17% 16 DUVAL 2.649 1.354% \$30,3491,35 13,46% 16 DUVAL 2.649 1.354% \$30,3491,35 13,46% 17 ESCAMBIA 167 0.06% \$42,730,25 0.06% 21 GILCHRIST 26 0.7% \$41,320,00 0.1% 22 GLADES 20,7% \$141,42,00 0.1%		BROWARD	2,312	11.81%	\$8,592,207.50	12.73%
9 CITRUS 41 0.21% \$106,871,80 0.16% 10 CLAV 249 1.27% \$786,728,70 1.16% 11 COLUMBIA 128 0.68% \$\$698,927,50 0.83% 12 COLUMBIA 128 0.65% \$\$14,064,242.20 20.87% 14 DE 30 0.15% \$116,412.00 0.17% 15 DIXIE 30 0.15% \$\$10,834,91.30 0.26% 17 ESCAMBIA 127 0.45% \$\$488,492.50 0.72% 18 FLAGLER - - 0.46% \$\$12,731.50 0.26% 20 GADSDEN 63 0.32% \$\$172,731.50 0.26% 21 GLICHRIST 26 0.13% \$\$10,229 0.16% 22 GLADES - - 12 0.17% 23 GULF - - 131,2002.99 4.43% 24 HAMILTON 15 0.06% \$142,2002.99		CALHOUN				
10 CLAY 249 1.27% \$755,728,70 1.16% 11 COLLIMBIA 128 0.65% \$540,659,75 0.65% 13 DADE 3,846 19.65% \$540,659,75 0.55% 14 DE SOTO 0.15% \$14,642,422,00 0.17% 15 DIXIE 30 0.15% \$14,642,422,00 0.17% 16 DUVAL 2.649 3.54% \$9,883,491,35 13.46% 17 ESCAMBIA 167 0.85% \$488,492,50 0.72% 18 FLAGLER 0.01% \$70,249,75 0.10% 22 20 GADSDEN 63 0.32% \$172,731,60 0.26% 21 GILCHRIST 26 0.27% \$143,290,00 0.21% 22 GLADES 0.11% \$3,128,00,29 4.63% 23 GULF 111,604,123,202,99 4.63% 24 HAMILTON 15 0.06% \$42,730,25 0.16% 24 HA		CHARLOTTE			\$205,141.75	
11 COLLIER 13 0.68% S568,387.25 0.63% 12 COLUMBIA 128 0.65% S14,084,242.20 20.87% 14 DE 30 0.15% S116,412.00 0.17% 15 DIXIE 30 0.15% S16,847.22 20.87% 15 DIXIE 30 0.15% S16,847.22 20.87% 16 DUVAL 2,649 13,344% S9,083,491.32 13.46% 20 GADSDEN 63 0.32% S172,731.50 0.26% 21 GILCHRIST 26 0.13% S70,249.75 0.10% 22 GLADES 0.27% S143,290.00 0.21% 24 HAMITON 15 0.08% S42,730.25 0.06% 23 GULF 30 0.15% S14,629.00 0.21% 24 HAMITON 15 0.08% S42,730.25 0.16% 24 HAMITON 16 0.22% S114,629.25 0.17%					\$108,871.50	
12 COLUMBIA 128 0.65% S389.657.5 0.55% 13 DADE 3,846 19.65% \$14,084,242.20 20.87% 15 DIXIE 30 0.15% \$116,412.00 0.17% 16 DUVAL 2.649 13.54% \$9,083,491.35 13.46% 17 ESCAMBIA 167 0.85% \$488,492.50 0.72% 18 FLAGLER 0.13% \$70,248.75 0.26% 20 GADSDEN 63 0.32% \$172,731.50 0.26% 21 GLCHRIST 26 0.13% \$70,248.75 0.10% 22 GLADES 0.06% \$42,730.25 0.06% 23 GULF 14 0.22% \$111,800.12 0.17% 24 HAMILTON 15 0.06% \$42,730.25 0.06% 24 HENDRY 51 0.21% \$111,800.12 0.17% 25 HILLANDS 44 0.22% \$111,804.12 0.17%					\$785,728.70	
13 DADE 3,846 19.65% \$14,06,242.20 20.87% 14 DE SOTO 30 0.15% \$116,412.00 0.17% 15 DIXIE 30 0.15% \$116,412.00 0.17% 16 DUVAL 2,649 13.54% \$9,083,417.35 13.46% 17 ESCAMBIA 167 0.85% \$428,422.50 0.72% 20 GADSDEN 63 0.32% \$172,731.50 0.26% 21 GLICHRIST 26 0.13% \$70,248.75 0.10% 22 GLADES 2 3111.804.12 0.17% 23 GULF 2 17% \$143,290.00 0.21% 24 HAMILTON 15 0.08% \$42,730.25 0.06% 24 HAMILTON 15 0.08% \$142,032.00 0.21% 29 HILSBOROUGH 903 4.61% \$31,280.00 0.17% 31 INDIAN RIVER 42 0.21% \$141,952.25 0.16% <td></td> <td></td> <td></td> <td></td> <td>\$558,387.25</td> <td></td>					\$558,387.25	
14 DE SOTO 15 DIXIE 30 0.15% \$116,412.00 0.17% 16 DUVAL 2,649 13,54% \$9,083,491,35 13,46% 17 ESCAMBIA 167 0.85% \$488,492,50 0.72% 18 FLAGLER 0.13% \$70,248,75 0.10% 20 GADSDEN 63 0.32% \$172,731,50 0.26% 21 GLADES 0.13% \$70,248,75 0.10% 22 GLADES 0.01% \$42,730,25 0.06% 23 GULF - - - - 24 HAMILTON 15 0.08% \$42,730,25 0.06% 26 HENNNDO 52 0.27% \$143,220,00 0.21% 31 INDIAN RIVER 42 0.21% \$116,412,00 0.41% 33 JEFFERSON 30 0.15% \$145,622,25 0.16% 33 LAKE 163 0.83% \$435,002,00 0.44%					\$369,659.75	
15 DIXIE 30 0.15% \$116,412,00 0.17% 16 DUVAL 2,649 13.54% \$9,083,491.35 13.46% 17 ESCAMBIA 167 0.85% \$486,492.50 0.72% 18 FLAGLER - - - - 20 GADSDEN 63 0.32% \$172,731.50 0.26% 21 GLICHRIST 26 0.13% \$70,248.75 0.10% 22 GLADES - - - - 23 GULF - - - - 24 HAMILTON 15 0.08% \$42,730.25 0.06% 26 HENDRY - - - - 27 HERNANDO 52 0.27% \$113,864.12 0.17% 36 HIGHLANDS 44 0.28% \$114,864.12 0.17% 37 ILIBERNON 30 0.15% \$114,874.40 1.48% 37 LEON </td <td></td> <td></td> <td>3,846</td> <td>19.65%</td> <td>\$14,084,242.20</td> <td>20.87%</td>			3,846	19.65%	\$14,084,242.20	20.87%
16 DUVAL 2,649 13,54% \$9,083,491,35 13,46% 17 ESCAMBIA 167 0.85% \$488,492,50 0.72% 20 GADSDEN 63 0.32% \$172,715.0 0.26% 21 GILCHRIST 26 0.13% \$70,249,75 0.10% 22 GLADES 3 0.27% \$143,290,00 0.21% 23 GULF 4 4AMILTON 15 0.08% \$42,730,25 0.06% 24 HAMILTON 15 0.08% \$143,290,00 0.21% 28 HIGHLANDS 44 0.22% \$111,804,12 0.17% 29 HILLSBOROUGH 90 4.61% \$31,2802,29 0.16% 31 INDIAN RIVER 42 0.21% \$110,529,25 0.16% 33 JEFFERSON 30 1.6% \$1,424,745,00 1.84% 33 JEFFERSON 363 1.85% \$1,443,745,00 1.84% 34 LEON 363 <td></td> <td></td> <td></td> <td></td> <td></td> <td></td>						
17 ESCAMBIA 167 0.85% \$488,492.50 0.72% 18 FLAGLER 63 0.32% \$172,731.50 0.26% 21 GILCHRIST 26 0.13% \$70,249.75 0.10% 22 GULF					· ·	
18 FLAGLER 5172,731.50 0.26% 20 GADSDEN 63 0.32% \$172,731.50 0.26% 21 GILCHRIST 26 0.13% \$70,249.75 0.10% 22 GLADES 300 570,249.75 0.10% 542,730.25 0.06% 24 HAMILTON 15 0.08% \$42,730.25 0.06% 26 HENDRY 5143,290.00 0.21% \$111,804.12 0.17% 28 HIGHLANDS 44 0.22% \$111,804.12 0.17% 29 HILLSBOROUGH 90 4.61% \$110,529.25 0.16% 31 INDIAN RIVER 42 0.21% \$110,529.25 0.16% 33 JEFFERSON 30 0.15% \$81,629.75 0.12% 34 LEON 363 1.85% \$1,447,474.01 1.77% 38 LIEF 30 1.69% \$43,364.25 0.06% 40 MADISON 18 0.09% \$43,364.25 <			,			
20 GADSDEN 63 0.32% \$172,731.50 0.28% 21 GILCHRIST 26 0.13% \$70,249.75 0.10% 22 GULF			167	0.85%	\$488,492.50	0.72%
21 GLCHRIST 26 0.13% \$70,249,75 0.10% 22 GLADES				0.000/		0.000/
22 GLADES 23 GULF 24 HAMILTON 15 0.08% \$42,730.25 0.06% 26 HENDRY 2 143,280.00 0.21% 27 HERNANDO 52 0.27% \$143,290.00 0.21% 28 HIGHLANDS 44 0.22% \$111,804.12 0.17% 29 HILSBOROUGH 903 4.61% \$312,800.299 4.63% 31 INDIAN RIVER 42 0.21% \$110,522.5 0.16% 32 JACKSON 30 0.15% \$81,629.75 0.12% 35 LAKE 163 0.83% \$435,002.00 0.64% 36 LEF 330 1.69% \$11,427,474 1.77% 38 LEVY 78 0.40% \$207,679.50 0.31% 40 MADISON 18 0.09% \$43,364.25 0.06% 41 MANATTEE 359 1.83% \$14,513.24.3 2.10% 42						
23 GULF 24 HAMILTON 15 0.08% \$42,730.25 0.06% 26 HERNANDO 52 0.27% \$113,804,12 0.17% 27 HERNANDO 52 0.27% \$111,804,12 0.17% 28 HIGLANDS 44 0.22% \$111,804,12 0.17% 29 HILLSBOROUGH 903 4.61% \$31,220,002.99 4.63% 31 INDIAN RIVER 42 0.21% \$110,529.25 0.16% 33 JEFFERSON 30 0.15% \$31,629,75 0.12% 35 LAKE 163 0.83% \$435,002.00 0.64% 36 LEE 330 1.69% \$1,243,745.00 1.84% 37 LEON 363 1.85% \$1,194,749.74 1.77% 38 LEVY 78 0.40% \$207,679.50 0.31% 41 MANDISON 18 0.09% \$43,364.25 0.06% 42 MARION <t< td=""><td></td><td></td><td>26</td><td>0.13%</td><td>\$70,249.75</td><td>0.10%</td></t<>			26	0.13%	\$70,249.75	0.10%
24 HAMILTON 15 0.08% \$42,730.25 0.06% 26 HENDRY 27 HERNANDO 52 0.27% \$143,290.00 0.21% 27 HERNANDO 52 0.27% \$143,290.00 0.21% 28 HIGHLANDS 44 0.22% \$111,804.12 0.17% 29 HILLSBORDUGH 903 4.61% \$31,128,002.99 4.63% 31 INDIAN RIVER 42 0.21% \$110,529.25 0.16% 32 JACKSON 30 0.15% \$31,629.75 0.12% 35 LAKE 163 0.83% \$41,435,002.00 0.64% 36 LEE 330 1.69% \$1,243,745.00 1.84% 36 LEN 363 1.85% \$1,194,749.74 1.77% 38 LEVY 78 0.40% \$20,7679.50 0.31% 40 MADISON 18 0.09% \$43,364.25 0.06% 41 MARION 140						
26 HENDRY 27 HERNANDO 52 0.27% \$143,290.00 0.21% 28 HIGHLANDS 44 0.22% \$111,804.12 0.17% 29 HILLSBOROUGH 903 4.61% \$3,128,002.99 4.63% 31 INDIAN RIVER 42 0.21% \$110,529.25 0.16% 32 JACKSON 30 0.15% \$811,629.75 0.12% 33 JEFFERSON 30 1.69% \$1,243,745.00 1.84% 37 LEON 363 1.85% \$1,194,749.74 1.77% 38 LEEY 78 0.40% \$207,675.50 0.31% 40 MADISON 18 0.09% \$43,364.25 0.06% 41 MANATEE 359 1.83% \$1,415,322.43 2.10% 42 MARIN 51 0.26% \$152,252.50 0.23% 43 MARTIN 51 0.26% \$146,531.75 0.22% 44 MONROE			45	0.000/	* 40 700 05	0.000/
27 HERNANDO 52 0.27% \$143,290.00 0.21% 28 HIGHLANDS 44 0.22% \$111,804.12 0.17% 29 HILLSBOROUGH 903 4.61% \$31,202.99 4.63% 31 INDIAN RIVER 42 0.21% \$111,604.12 0.17% 32 JACKSON 30 0.15% \$81,622.75 0.12% 33 JEFFERSON			15	0.08%	\$42,730.25	0.06%
28 HIGHLANDS 44 0.22% \$111,800.4.12 0.17% 29 HILLSBOROUGH 903 4.61% \$31,228,002.99 4.63% 31 INDIAN RIVER 42 0.21% \$100,529.25 0.16% 32 JACKSON 30 0.15% \$81,629.75 0.12% 33 JEFFERSON				0.070/	* 4 40 000 00	0.040/
29 HILLSBOROUGH 903 4.61% \$3,128,002,99 4.63% 31 INDIAN RIVER 42 0.21% \$110,529,25 0.16% 32 JACKSON 30 0.15% \$81,629,75 0.12% 33 JEFFERSON 51 \$435,002,00 0.64% 36 LEE 330 1.69% \$1,243,745,00 0.84% 37 LEON 363 1.85% \$1,194,749,74 1.77% 38 LEVY 78 0.40% \$207,679,50 0.31% 39 LIBERTY 0 MADISON 18 0.09% \$43,364,25 0.06% 41 MANATEE 359 1.83% \$1,415,322,43 2.10% \$243,664,25 0.23% 44 MONOE 140 0.72% \$456,679.00 0.68% 43 MARTIN 51 0.26% \$162,252.50 0.23% 44 MONOE 70% \$1,415,324.70 0.77% 45 NASSAU 47						
31 INDIAN RIVER 42 0.21% \$110,529.25 0.16% 32 JACKSON 30 0.15% \$81,629.75 0.12% 35 LAKE 163 0.83% \$435,002.00 0.64% 36 LEE 330 1.69% \$1,243,745.00 1.84% 37 LEON 363 1.85% \$1,144,749.74 1.77% 38 LEVY 78 0.40% \$207,679.50 0.31% 39 LIBERTY 78 0.40% \$207,679.50 0.66% 41 MANTEE 359 1.83% \$1,415,322.43 2.10% 42 MARIN 51 0.22% \$456,679.00 0.66% 43 MARTIN 51 0.22% \$165,31.75 0.22% 44 MONROE 155 0.79% \$164,616 7.96% 45 NASSAU 47 0.24% \$145,51.75 0.22% 46 OKALOOSA 155 0.79% \$168,617.00 0.77%					· ·	
32 JACKSON 30 0.15% \$81,629.75 0.12% 33 JEFFERSON 163 0.83% \$435,002.00 0.64% 36 LEE 330 1.69% \$1,243,745.00 1.84% 37 LEON 363 1.85% \$1,194,749,74 1.77% 38 LEVY 78 0.40% \$207,679.50 0.31% 39 LIBERTY 0 MADISON 18 0.09% \$43,364.25 0.06% 41 MANATEE 359 1.83% \$1,415,322.43 2.10% 42 MARION 140 0.72% \$456,679.00 0.68% 43 MARTIN 51 0.26% \$152,252.50 0.23% 44 MONROE 22% 0.68% 45 NASSAU 47 0.24% \$146,531.75 0.22% 46 OKALOOSA 155 0.79% \$51,039,634.50 1.54% 50 PALM BEACH 946 4.33%						
33 JEFFERSON 35 LAKE 163 0.83% \$435,002.00 0.64% 36 LEE 330 1.69% \$1,243,745.00 1.84% 37 LEON 363 1.85% \$1,194,749.74 1.77% 38 LEVY 78 0.40% \$207,679.50 0.31% 39 LIBERTY 78 0.40% \$207,679.50 0.68% 40 MADISON 18 0.09% \$43,364.25 0.06% 41 MANATEE 359 1.83% \$1,415,322.43 2.10% 42 MARION 140 0.72% \$466,679.00 0.66% 43 MARTIN 51 0.26% \$152,252.50 0.23% 44 MONROE 47 0.24% \$146,531.75 0.22% 45 NASSAU 47 0.24% \$146,531.75 0.22% 46 OKALOOSA 155 0.79% \$516,817.00 0.7% 47 OKECHOBEE 1527 7.80% \$51,375,046.16 7.96% 50 PALM BEACH <						
35 LAKE 163 0.83% \$435,002.00 0.64% 36 LEE 330 1.69% \$1,243,745.00 1.84% 37 LEON 363 1.85% \$1,194,749.74 1.77% 38 LEVY 78 0.40% \$207,679.50 0.31% 39 LIBERTY 0 0.09% \$43,364.25 0.06% 41 MANATEE 359 1.83% \$1,415,322.43 2.10% 42 MARION 140 0.72% \$456,679.00 0.68% 43 MARTIN 51 0.26% \$152,252.50 0.23% 44 MONROE 44 MONROE 45 NASSAU 47 0.24% \$146,531.75 0.22% 46 OKALOOSA 155 0.79% \$516,817.00 0.7% 47 OKECHOBEE 1.527 7.80% \$51,376,046.16 7.96% 49 OSCEOLA 342 1.75% \$1,398,634.50 1.54% 50 PA			30	0.15%	\$01,029.75	0.1270
36 LEE 330 1.69% \$1,243,745.00 1.84% 37 LEON 363 1.85% \$1,194,749.74 1.77% 38 LEVY 78 0.40% \$207,679.50 0.31% 39 LIBERTY			462	0 93%	£435.002.00	0.64%
37 LEON 363 1.85% \$1,194,749.74 1.77% 38 LEVY 78 0.40% \$207,679.50 0.31% 39 LIBERTY 78 0.40% \$207,679.50 0.31% 40 MADISON 18 0.09% \$43,364.25 0.06% 41 MANATEE 359 1.83% \$1,415,322.43 2.10% 42 MARION 140 0.72% \$456,679.00 0.68% 43 MARTIN 51 0.26% \$152,252.50 0.23% 44 MONROE 47 0.24% \$146,531.75 0.22% 46 OKALOOSA 155 0.79% \$516,817.00 0.77% 47 OKEECHOBEE 155 0.79% \$51,391,302,47.46 4.64% 51 PASCO 324 1.66% \$1,185,911.50 1.76% 52 PINELLAS 822 4.20% \$27,755,298.99 4.08% 53 POLK 324 1.66% \$3130,277.25 </td <td></td> <td></td> <td></td> <td></td> <td>· ·</td> <td></td>					· ·	
38 LEVY 78 0.40% \$207,679,50 0.31% 39 LIBERTY						
39 LIBERTY 40 MADISON 18 0.09% \$43,364.25 0.06% 41 MANATEE 359 1.83% \$1,415,322.43 2.10% 42 MARION 140 0.72% \$466,679.00 0.68% 43 MARTIN 51 0.26% \$152,252.50 0.23% 44 MONROE						
40 MADISON 18 0.09% \$43,364.25 0.06% 41 MANATEE 359 1.83% \$1,415,322.43 2.10% 42 MARION 140 0.72% \$456,679.00 0.68% 43 MARTIN 51 0.26% \$152,252.50 0.23% 44 MONROE			70	0.4070	\$207,679.30	0.0170
41 MANATEE 359 1.83% \$1,415,322.43 2.10% 42 MARION 140 0.72% \$456,679.00 0.68% 43 MARTIN 51 0.26% \$152,252.50 0.23% 44 MONROE			18	0.09%	\$43 364 25	0.06%
42 MARION 140 0.72% \$456,679.00 0.68% 43 MARTIN 51 0.26% \$152,252.50 0.23% 44 MONROE						
43 MARTIN 51 0.26% \$152,252.50 0.23% 44 MONROE 47 0.24% \$146,531.75 0.22% 45 NASSAU 47 0.24% \$146,531.75 0.22% 46 OKALOOSA 155 0.79% \$516,817.00 0.77% 47 OKEECHOBEE 7.80% \$5,375,046.16 7.96% 48 ORANGE 1,527 7.80% \$5,375,046.16 7.96% 49 OSCEOLA 342 1.75% \$1,039,634.50 1.54% 50 PALM BEACH 946 4.83% \$3,130,247.46 4.64% 51 PASCO 324 1.66% \$1,185,911.50 1.76% 52 PINELLAS 822 4.20% \$2,755,298.99 4.08% 53 POLK 324 1.66% \$938,851.50 1.39% 54 PUTNAM 39 0.20% \$110,675.00 0.16% 55 ST. JOHNS 77 0.39% \$302,772.25 <						
44 MONROE 45 NASSAU 47 0.24% \$146,531.75 0.22% 46 OKALOOSA 155 0.79% \$516,817.00 0.77% 47 OKEECHOBEE						
45 NASSAU 47 0.24% \$146,531.75 0.22% 46 OKALOOSA 155 0.79% \$516,817.00 0.77% 47 OKEECHOBEE			•	0.2070	* 102,202100	0.2070
46 OKALOOSA 155 0.79% \$516,817.00 0.77% 47 OKEECHOBEE			47	0.24%	\$146.531.75	0.22%
47 OKEECHOBEE 48 ORANGE 1,527 7.80% \$5,375,046.16 7.96% 49 OSCEOLA 342 1.75% \$1,039,634.50 1.54% 50 PALM BEACH 946 4.83% \$3,130,247.46 4.64% 51 PASCO 324 1.66% \$1,185,911.50 1.76% 52 PINELLAS 822 4.20% \$2,755,298.99 4.08% 53 POLK 324 1.66% \$938,851.50 1.39% 54 PUTNAM 39 0.20% \$110,675.00 0.16% 55 ST. JOHNS 77 0.39% \$302,772.25 0.45% 56 ST. LUCIE 163 0.83% \$498,691.00 0.74% 57 SANTA ROSA 26 0.13% \$68,812.50 0.10% 58 SARASOTA 302 1.54% \$1,182,608.25 1.75% 59 SEMINOLE 440 2.25% \$1,152,152.75 2.25% 60 SUMTER 16 0.08% \$41,368.00 0.06% 61						
48 ORANGE 1,527 7.80% \$5,375,046.16 7.96% 49 OSCEOLA 342 1.75% \$1,039,634.50 1.54% 50 PALM BEACH 946 4.83% \$3,130,247.46 4.64% 51 PASCO 324 1.66% \$1,185,911.50 1.76% 52 PINELLAS 822 4.20% \$2,755,298.99 4.08% 53 POLK 324 1.66% \$938,851.50 1.39% 54 PUTNAM 39 0.20% \$110,675.00 0.16% 55 ST. JOHNS 77 0.39% \$302,772.25 0.45% 56 ST. LUCIE 163 0.83% \$498,691.00 0.74% 57 SANTA ROSA 26 0.13% \$68,812.50 0.10% 58 SARASOTA 302 1.54% \$1,182,608.25 1.75% 59 SEMINOLE 440 2.25% \$1,521,152.75 2.25% 60 SUMANNEE 69 0.35% \$168,025.00 0.25% 61 SUWANNEE 69 0.35%					· · · · · · · · · · · · · · · · · · ·	••••
49 OSCEOLA 342 1.75% \$1,039,634.50 1.54% 50 PALM BEACH 946 4.83% \$3,130,247.46 4.64% 51 PASCO 324 1.66% \$1,185,911.50 1.76% 52 PINELLAS 822 4.20% \$2,755,298.99 4.08% 53 POLK 324 1.66% \$938,851.50 1.39% 54 PUTNAM 39 0.20% \$110,675.00 0.16% 55 ST. JOHNS 77 0.39% \$302,772.25 0.45% 56 ST. LUCIE 163 0.83% \$448,691.00 0.74% 57 SANTA ROSA 26 0.13% \$68,812.50 0.10% 58 SARASOTA 302 1.54% \$1,182,608.25 1.75% 59 SEMINOLE 440 2.25% \$1,521,152.75 2.25% 60 SUMTER 16 0.08% \$443,68.00 0.06% 61 SUWANNEE 69 0.35% \$168,025.00 0.25% 62 TAYLOR 145% \$866,981.16			1.527	7.80%	\$5.375.046.16	7.96%
50 PALM BEACH 946 4.83% \$3,130,247.46 4.64% 51 PASCO 324 1.66% \$1,185,911.50 1.76% 52 PINELLAS 822 4.20% \$2,755,298.99 4.08% 53 POLK 324 1.66% \$938,851.50 1.39% 54 PUTNAM 39 0.20% \$110,675.00 0.16% 55 ST. JOHNS 77 0.39% \$302,772.25 0.45% 56 ST. LUCIE 163 0.83% \$498,691.00 0.74% 57 SANTA ROSA 26 0.13% \$68,812.50 0.10% 58 SARASOTA 302 1.54% \$1,182,608.25 1.75% 59 SEMINOLE 440 2.25% \$1,521,152.75 2.25% 60 SUMATER 16 0.08% \$41,368.00 0.06% 61 SUWANNEE 69 0.35% \$168,025.00 0.25% 62 TAYLOR 30 0.10% \$48,292.50 0.07% 64 VOLUSIA 284 1.45% \$8						
51 PASCO 324 1.66% \$1,185,911.50 1.76% 52 PINELLAS 822 4.20% \$2,755,298.99 4.08% 53 POLK 324 1.66% \$938,851.50 1.39% 54 PUTNAM 39 0.20% \$110,675.00 0.16% 55 ST. JOHNS 77 0.39% \$302,772.25 0.45% 56 ST. LUCIE 163 0.83% \$498,691.00 0.74% 57 SANTA ROSA 26 0.13% \$68,812.50 0.10% 58 SARASOTA 302 1.54% \$1,182,608.25 1.75% 59 SEMINOLE 440 2.25% \$1,521,152.75 2.25% 60 SUMTER 16 0.08% \$41,368.00 0.06% 61 SUWANNEE 69 0.35% \$168,025.00 0.25% 62 TAYLOR 1.45% \$866,981.16 1.28% 65 WAKULLA 20 0.10% \$48,292.50 0.07% 66 WALTON 13 0.07% \$36,461.50 0.0	50	PALM BEACH				
52 PINELLAS 822 4.20% \$2,755,298.99 4.08% 53 POLK 324 1.66% \$938,851.50 1.39% 54 PUTNAM 39 0.20% \$110,675.00 0.16% 55 ST. JOHNS 77 0.39% \$302,772.25 0.45% 56 ST. LUCIE 163 0.83% \$498,691.00 0.74% 57 SANTA ROSA 26 0.13% \$68,812.50 0.10% 58 SARASOTA 302 1.54% \$1,182,608.25 1.75% 59 SEMINOLE 440 2.25% \$1,521,152.75 2.25% 60 SUMTER 16 0.08% \$41,368.00 0.06% 61 SUWANNEE 69 0.35% \$168,025.00 0.25% 62 TAYLOR 64 VOLUSIA 284 1.45% \$866,981.16 1.28% 65 WAKULLA 20 0.10% \$48,292.50 0.07% 66 WALTON 13 0.07% \$36,461.50 0.05% 72 FAU LAB PBCH 73 <td></td> <td></td> <td></td> <td></td> <td></td> <td></td>						
53 POLK 324 1.66% \$938,851.50 1.39% 54 PUTNAM 39 0.20% \$110,675.00 0.16% 55 ST. JOHNS 77 0.39% \$302,772.25 0.45% 56 ST. LUCIE 163 0.83% \$498,691.00 0.74% 57 SANTA ROSA 26 0.13% \$68,812.50 0.10% 58 SARASOTA 302 1.54% \$1,182,608.25 1.75% 59 SEMINOLE 440 2.25% \$1,521,152.75 2.25% 60 SUMTER 16 0.08% \$41,368.00 0.06% 61 SUWANNEE 69 0.35% \$168,025.00 0.25% 62 TAYLOR 64 VOLUSIA 284 1.45% \$866,981.16 1.28% 65 WAKULLA 20 0.10% \$48,292.50 0.07% 66 WALTON 13 0.07% \$36,461.50 0.05% 72 FAU LAB PBCH 73 FSU LAB LEON 50 50.05%	52	PINELLAS	822	4.20%		4.08%
55 ST. JOHNS 77 0.39% \$302,772.25 0.45% 56 ST. LUCIE 163 0.83% \$498,691.00 0.74% 57 SANTA ROSA 26 0.13% \$68,812.50 0.10% 58 SARASOTA 302 1.54% \$1,182,608.25 1.75% 59 SEMINOLE 440 2.25% \$1,521,152.75 2.25% 60 SUMTER 16 0.08% \$41,368.00 0.06% 61 SUWANNEE 69 0.35% \$168,025.00 0.25% 62 TAYLOR 63 UNION 444 1.45% \$866,981.16 1.28% 65 WAKULLA 20 0.10% \$48,292.50 0.07% 66 WALTON 13 0.07% \$36,461.50 0.05% 72 FAU LAB PBCH 73 FSU LAB LEON 140.07% \$36,461.50 0.05%	53	POLK	324	1.66%		1.39%
56 ST. LUCIE 163 0.83% \$498,691.00 0.74% 57 SANTA ROSA 26 0.13% \$68,812.50 0.10% 58 SARASOTA 302 1.54% \$1,182,608.25 1.75% 59 SEMINOLE 440 2.25% \$1,521,152.75 2.25% 60 SUMTER 16 0.08% \$41,368.00 0.06% 61 SUWANNEE 69 0.35% \$168,025.00 0.25% 62 TAYLOR 63 UNION 64 VOLUSIA 284 1.45% \$866,981.16 1.28% 65 WAKULLA 20 0.10% \$48,292.50 0.07% 66 WALTON 13 0.07% \$36,461.50 0.05% 72 FAU LAB PBCH 73 FSU LAB LEON 140.07% \$36,461.50 0.05%	54	PUTNAM	39	0.20%	\$110,675.00	0.16%
57 SANTA ROSA 26 0.13% \$68,812.50 0.10% 58 SARASOTA 302 1.54% \$1,182,608.25 1.75% 59 SEMINOLE 440 2.25% \$1,521,152.75 2.25% 60 SUMTER 16 0.08% \$41,368.00 0.06% 61 SUWANNEE 69 0.35% \$168,025.00 0.25% 62 TAYLOR	55	ST. JOHNS	77	0.39%	\$302,772.25	0.45%
58 SARASOTA 302 1.54% \$1,182,608.25 1.75% 59 SEMINOLE 440 2.25% \$1,521,152.75 2.25% 60 SUMTER 16 0.08% \$41,368.00 0.06% 61 SUWANNEE 69 0.35% \$168,025.00 0.25% 62 TAYLOR	56	ST. LUCIE	163	0.83%	\$498,691.00	0.74%
59 SEMINOLE 440 2.25% \$1,521,152.75 2.25% 60 SUMTER 16 0.08% \$41,368.00 0.06% 61 SUWANNEE 69 0.35% \$168,025.00 0.25% 62 TAYLOR	57	SANTA ROSA	26	0.13%	\$68,812.50	0.10%
60 SUMTER 16 0.08% \$41,368.00 0.06% 61 SUWANNEE 69 0.35% \$168,025.00 0.25% 62 TAYLOR 1.45% \$866,981.16 1.28% 63 UNION 20 0.10% \$48,292.50 0.07% 65 WAKULLA 20 0.10% \$48,292.50 0.07% 66 WALTON 13 0.07% \$36,461.50 0.05% 72 FAU LAB PBCH 73 FSU LAB LEON 50 0.05%	58	SARASOTA	302	1.54%	\$1,182,608.25	1.75%
61 SUWANNEE 69 0.35% \$168,025.00 0.25% 62 TAYLOR -	59	SEMINOLE	440		\$1,521,152.75	
62 TAYLOR 63 UNION 64 VOLUSIA 284 1.45% \$866,981.16 1.28% 65 WAKULLA 20 0.10% \$48,292.50 0.07% 66 WALTON 13 0.07% \$36,461.50 0.05% 72 FAU LAB PBCH 73 FSU LAB LEON 50 0.00000000000000000000000000000000000		SUMTER	16	0.08%	\$41,368.00	0.06%
63 UNION 64 VOLUSIA 284 1.45% \$866,981.16 1.28% 65 WAKULLA 20 0.10% \$48,292.50 0.07% 66 WALTON 13 0.07% \$36,461.50 0.05% 72 FAU LAB PBCH 73 FSU LAB LEON 50 50 50		SUWANNEE	69	0.35%	\$168,025.00	0.25%
64 VOLUSIA 284 1.45% \$866,981.16 1.28% 65 WAKULLA 20 0.10% \$48,292.50 0.07% 66 WALTON 13 0.07% \$36,461.50 0.05% 72 FAU LAB PBCH 73 FSU LAB LEON 5000000000000000000000000000000000000						
65 WAKULLA 20 0.10% \$48,292.50 0.07% 66 WALTON 13 0.07% \$36,461.50 0.05% 72 FAU LAB PBCH 73 FSU LAB LEON 50 50 50						
66 WALTON 13 0.07% \$36,461.50 0.05% 72 FAU LAB PBCH 73 FSU LAB LEON 500,000						
72 FAU LAB PBCH 73 FSU LAB LEON						
73 FSU LAB LEON			13	0.07%	\$36,461.50	0.05%
Total: 64 19,571 100.00% \$67,496,680.99 100.00%						
	l otal:	b 4	19,571	100.00%	\$67,496,680.99	100.00%

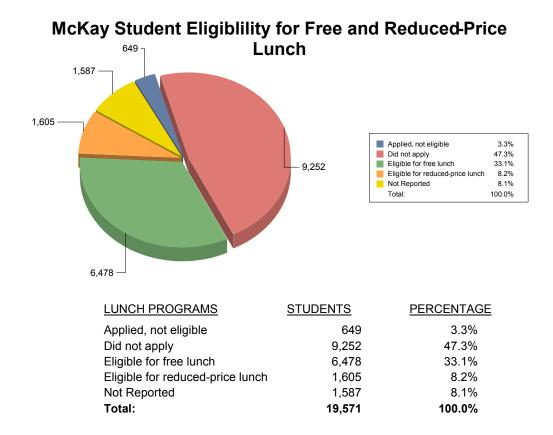
Note: Blanks indicate less than 11 students per district and are not displayed but calculated in total in order to protect student confidentiality.

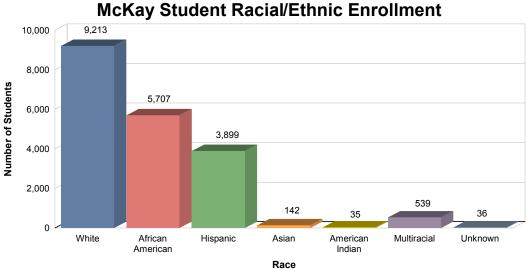


McKay Student Enrollment by Grade Level



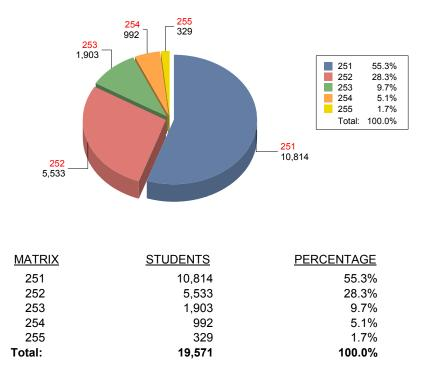
GRADE LEVEL	STUDENTS	PERCENTAGE
К	312	1.6%
1st	532	2.7%
2nd	784	4.0%
3rd	1,117	5.7%
4th	1,576	8.1%
5th	1,701	8.7%
6th	2,200	11.2%
7th	2,377	12.1%
8th	2,279	11.6%
9th	1,877	9.6%
10th	1,803	9.2%
11th	1,569	8.0%
12th	1,444	7.4%
Total:	19,571	100.0%



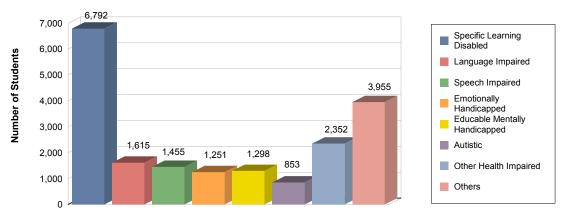


McKay Student	Racial/Ethnic	Enrollment

RACE	STUDENTS	PERCENTAGE
White	9,213	47.1%
African American	5,707	29.2%
Hispanic	3,899	19.9%
Asian	142	0.7%
American Indian	35	0.2%
Multiracial	539	2.8%
Unknown	36	0.2%
Total:	19,571	100.0%



McKay Student Enrollment by Primary Exceptionality



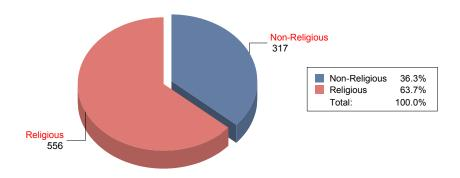
Exceptionality

PRIMARY EXCEPTIONALITY	STUDENTS	PERCENTAGE
Specific Learning Disabled	6,792	34.7%
Language Impaired	1,615	8.3%
Speech Impaired	1,455	7.4%
Emotionally Handicapped	1,251	6.4%
Educable Mentally Handicapped	1,298	6.6%
Autistic	853	4.4%
Other Health Impaired	2,352	12.0%
Others	3,955	20.2%
Total:	19,571	100.0%

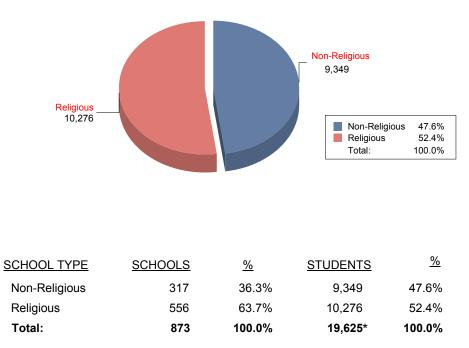
Private Schools by District Serving McKay Students

DISTRICTID	DISTRICTNAME	<u>SCHOOLS</u>
1 2	ALACHUA BAKER	15 1
3	BAY	4
4	BRADFORD	6
5	BREVARD	36
6	BROWARD	79
8 9	CHARLOTTE CITRUS	7 3
9 10	CLAY	
10	COLLIER	12
12	COLUMBIA	3
13	DADE	132
14	DE SOTO	1
15 16	DIXIE DUVAL	68
10	ESCAMBIA	10
20	GADSDEN	4
21	GILCHRIST	1
24	HAMILTON	2
27 28	HERNANDO HIGHLANDS	4
28 29	HILLSBOROUGH	54
30	HOLMES	1
31	INDIAN RIVER	5
32	JACKSON	1
33 34	JEFFERSON LAFAYETTE	1
34 35	LAFATETTE	16
36	LEE	18
37	LEON	22
38	LEVY	3
40	MADISON	2
41 42	MANATEE MARION	14 10
43	MARTIN	6
44	MONROE	1
45	NASSAU	3
46	OKALOOSA	6
47 48	OKEECHOBEE ORANGE	1 60
40	OSCEOLA	15
50	PALM BEACH	44
51	PASCO	19
52	PINELLAS	47
53 54	POLK PUTNAM	23 5
55	ST. JOHNS	4
56	ST. LUCIE	7
57	SANTA ROSA	3
58	SARASOTA	23
59 60	SEMINOLE SUMTER	28 1
61	SUWANNEE	2
62	TAYLOR	- 1
63	UNION	1
64 65	VOLUSIA	17
65 66	WAKULLA WALTON	1
Total:	58	873

Private Schools by Type Participating in McKay Scholarship Program



McKay Student Enrollment by Type of Private School



*Indicates that 54 students attended more than one school (Religious and Non-Religious) during the September 2008 and the November 2008 payment periods.