



Office of Independent Education & Parental Choice

325 West Gaines Street • Suite 522 • Tallahassee, FL • 32399-0400 • 850/245-0502 • www.floridaschoolchoice.org

JOHN M. McKAY

Scholarship Program

FEBRUARY QUARTERLY REPORT 2009

The John M. McKay Scholarships for Students with Disabilities Program allows parents of students with disabilities to choose the best academic environment for their children. Parents have the option of choosing another public school or applying for a scholarship for their child to attend an eligible private school. Over the past few years, thousands of parents have chosen the McKay Scholarship Program for their children's education.

This report contains private school and student statistics for the September, November, and February payment periods of the 2008-2009 school year.

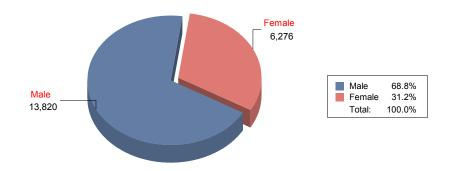
Next quarterly report will be available: June 2009

McKay Student Payment by District

DISTRICTID	DISTRICTNAME	STUDENTS	<u>%</u>	PAYMENT AMOUNT	<u>%</u>
1	ALACHUA	151	0.75%	\$652,939.00	0.66%
2	BAKER	22	0.11%	\$85,574.75	0.09%
3	BAY	171	0.85%	\$750,426.25	0.75%
4	BRADFORD	55	0.27%	\$239,878.75	0.24%
5	BREVARD	884	4.40%	\$4,050,185.35	4.07%
6	BROWARD				12.25%
7		2,340	11.64%	\$12,199,095.50	12.25%
	CALHOUN		0.000/	*** *** *** *** ***	0.000/
8	CHARLOTTE	79	0.39%	\$317,138.00	0.32%
9	CITRUS	41	0.20%	\$160,632.25	0.16%
10	CLAY	264	1.31%	\$1,169,740.55	1.17%
11	COLLIER	141	0.70%	\$839,568.50	0.84%
12	COLUMBIA	130	0.65%	\$545,620.25	0.55%
13	DADE	3,940	19.61%	\$20,897,905.53	20.99%
14	DE SOTO				
15	DIXIE	31	0.15%	\$173,292.50	0.17%
16	DUVAL	2,707	13.47%	\$13,470,114.13	13.53%
17	ESCAMBIA	173	0.86%	\$729,655.88	0.73%
18	FLAGLER			, ,,,,,,,,,,,,,,,,,,,,,,,,,,,,,,,,,,,,,	
20	GADSDEN	66	0.33%	\$259,156.25	0.26%
21	GILCHRIST	25	0.12%	\$105,609.25	0.11%
22	GLADES	20	0.1270	Ψ103,003.23	0.1170
23	GULF				
		45	0.070/	* 50.000.75	0.000/
24	HAMILTON	15	0.07%	\$59,222.75	0.06%
26	HENDRY				
27	HERNANDO	54	0.27%	\$219,793.25	0.22%
28	HIGHLANDS	46	0.23%	\$173,911.13	0.17%
29	HILLSBOROUGH	947	4.71%	\$4,708,515.70	4.73%
30	HOLMES				
31	INDIAN RIVER	43	0.21%	\$167,019.75	0.17%
32	JACKSON	31	0.15%	\$119,594.50	0.12%
33	JEFFERSON				
35	LAKE	167	0.83%	\$629,771.25	0.63%
36	LEE	342	1.70%	\$1,830,490.06	1.84%
37	LEON	373	1.86%	\$1,772,293.03	1.78%
38	LEVY	81	0.40%	\$308,570.75	0.31%
39	LIBERTY	01	0.4070	\$300,370.73	0.5170
40		40	0.09%	¢c2 0.47 05	0.06%
	MADISON	18		\$63,047.25	
41	MANATEE	378	1.88%	\$2,111,533.00	2.12%
42	MARION	144	0.72%	\$672,617.25	0.68%
43	MARTIN	52	0.26%	\$222,999.00	0.22%
44	MONROE				
45	NASSAU	48	0.24%	\$221,248.00	0.22%
46	OKALOOSA	161	0.80%	\$773,860.75	0.78%
47	OKEECHOBEE				
48	ORANGE	1,567	7.80%	\$7,952,755.21	7.99%
49	OSCEOLA	345	1.72%	\$1,521,472.75	1.53%
50	PALM BEACH	968	4.82%	\$4,609,597.08	4.63%
51	PASCO	343	1.71%	\$1,760,241.75	1.77%
52	PINELLAS	842	4.19%	\$4,090,972.62	4.11%
53	POLK	333	1.66%	\$1,424,828.00	1.43%
54		40			
	PUTNAM		0.20%	\$159,808.50	0.16%
55	ST. JOHNS	82	0.41%	\$453,150.00	0.46%
56	ST. LUCIE	164	0.82%	\$741,516.50	0.74%
57	SANTA ROSA	26	0.13%	\$102,465.00	0.10%
58	SARASOTA	315	1.57%	\$1,739,649.38	1.75%
59	SEMINOLE	445	2.21%	\$2,242,964.50	2.25%
60	SUMTER	16	0.08%	\$62,231.25	0.06%
61	SUWANNEE	70	0.35%	\$242,503.00	0.24%
62	TAYLOR				
63	UNION				
64	VOLUSIA	293	1.46%	\$1,275,770.87	1.28%
65	WAKULLA	20	0.10%	\$69,886.25	0.07%
66	WALTON	13	0.06%	\$53,727.75	0.05%
72	FAU LAB PBCH		3.3070	ψου,: Σ:	3.0070
73	FSU LAB LEON				
Total:	65	20,096	100.00%	\$99,578,593.52	100.00%
i otal.	00	20,030	100.00 /0	φσσ,σ10,σσσ.σ2	100.00 /0

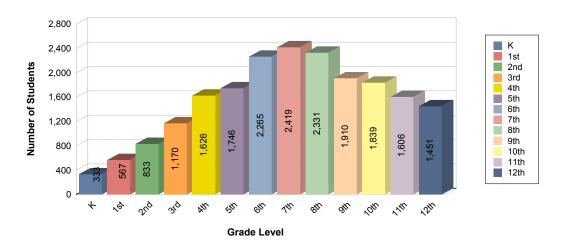
Note: Blanks indicate less than 11 students per district and are not displayed but calculated in total in order to protect student confidentiality.

McKay Student Enrollment by Gender



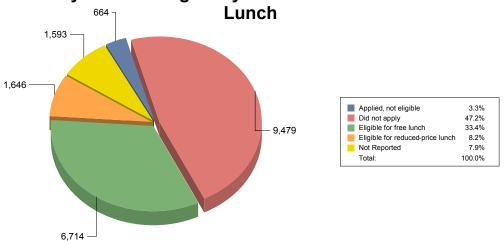
<u>GENDER</u>	<u>STUDENTS</u>	<u>PERCENTAGE</u>
Male	13,820	68.8%
Female	6,276	31.2%
Total:	20.096	100.0%

McKay Student Enrollment by Grade Level

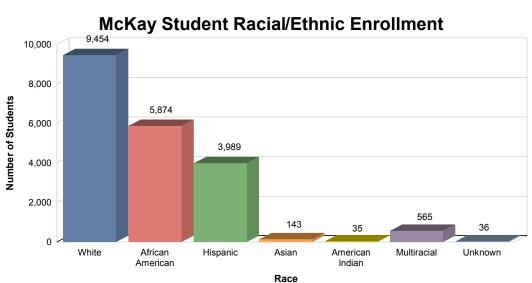


GRADE LEVEL	STUDENTS	PERCENTAGE
K	333	1.7%
1st	567	2.8%
2nd	833	4.1%
3rd	1,170	5.8%
4th	1,626	8.1%
5th	1,746	8.7%
6th	2,265	11.3%
7th	2,419	12.0%
8th	2,331	11.6%
9th	1,910	9.5%
10th	1,839	9.2%
11th	1,606	8.0%
12th	1,451	7.2%
Total:	20,096	100.0%

McKay Student Eligiblility for Free and Reduced-Price

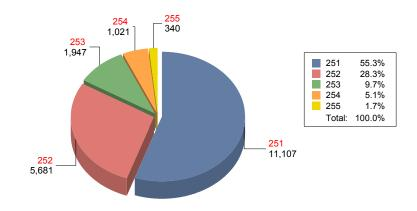


Total:	20,096	100.0%
Not Reported	1,593	7.9%
Eligible for reduced-price lune	ch 1,646	8.2%
Eligible for free lunch	6,714	33.4%
Did not apply	9,479	47.2%
Applied, not eligible	664	3.3%
LUNCH PROGRAMS	<u>STUDENTS</u>	PERCENTAGE



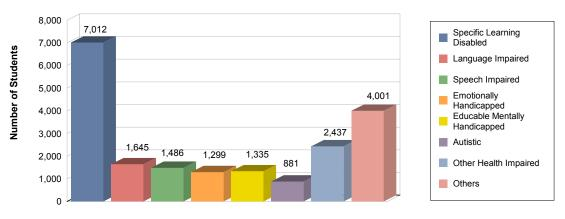
<u>RACE</u>	<u>STUDENTS</u>	<u>PERCENTAGE</u>
White	9,454	47.0%
African American	5,874	29.2%
Hispanic	3,989	19.8%
Asian	143	0.7%
American Indian	35	0.2%
Multiracial	565	2.8%
Unknown	36	0.2%
Total:	20,096	100.0%

McKay Student Enrollment by Matrix of Services



<u>MATRIX</u>	<u>STUDENTS</u>	<u>PERCENTAGE</u>
251	11,107	55.3%
252	5,681	28.3%
253	1,947	9.7%
254	1,021	5.1%
255	340	1.7%
Total:	20,096	100.0%

McKay Student Enrollment by Primary Exceptionality



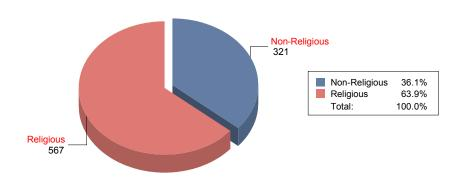
Exceptionality

PRIMARY EXCEPTIONALITY	<u>STUDENTS</u>	PERCENTAGE
Specific Learning Disabled	7,012	34.9%
Language Impaired	1,645	8.2%
Speech Impaired	1,486	7.4%
Emotionally Handicapped	1,299	6.5%
Educable Mentally Handicapped	1,335	6.6%
Autistic	881	4.4%
Other Health Impaired	2,437	12.1%
Others	4,001	19.9%
Total:	20,096	100.0%

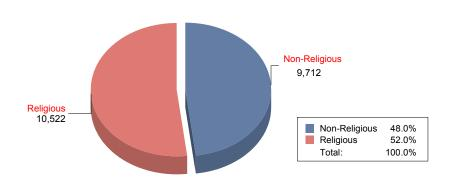
Private Schools by District Serving McKay Students

DISTRICTID	DISTRICTNAME	SCHOOLS
1	ALACHUA	15
2	BAKER	1
3 4	BAY BRADFORD	4 6
5	BREVARD	36
6	BROWARD	81
8	CHARLOTTE	7
9 10	CITRUS CLAY	3 11
10	COLLIER	12
12	COLUMBIA	3
13	DADE	135
14	DE SOTO	1
15 16	DIXIE DUVAL	1 68
17	ESCAMBIA	11
20	GADSDEN	4
21	GILCHRIST	1
24 27	HAMILTON HERNANDO	2 4
28	HIGHLANDS	6
29	HILLSBOROUGH	55
30	HOLMES	1
31	INDIAN RIVER	5 1
32 33	JACKSON JEFFERSON	1
34	LAFAYETTE	1
35	LAKE	17
36	LEE	20
37 38	LEON LEVY	22 3
40	MADISON	2
41	MANATEE	14
42	MARION	11
43 44	MARTIN MONROE	6 1
45	NASSAU	3
46	OKALOOSA	7
47	OKEECHOBEE	1
48 49	ORANGE OSCEOLA	60 15
50	PALM BEACH	45
51	PASCO	19
52	PINELLAS	49
53 54	POLK PUTNAM	23 5
55	ST. JOHNS	4
56	ST. LUCIE	7
57	SANTA ROSA	3
58 59	SARASOTA SEMINOLE	23 28
59 60	SUMTER	28 1
61	SUWANNEE	2
62	TAYLOR	1
63 64	UNION	1 17
64 65	VOLUSIA WAKULLA	17
66	WALTON	1
Total:	58	888

Private Schools by Type Participating in McKay Scholarship Program



McKay Student Enrollment by Type of Private School



Total: 888 100.0%	20.234* 100.0%
Religious 567 63.9%	10,522 52.0%
Non-Religious 321 36.1%	9,712 48.0%
SCHOOL TYPE SCHOOLS % S	TUDENTS %

^{*}Indicates that 138 students attended more than one school (Religious and Non-Religious) during the September 2008, the November 2008, and the February 2009 payment periods.