

325 West Gaines Street • Suite 522 • Tallahassee, FL • 32399-0400 • 850/245-0502 • www.floridaschoolchoice.org

JOHN M. McKAY

Scholarship Program

SEPTEMBER QUARTERLY REPORT 2009

The John Μ. McKay Scholarships for Students with Disabilities Program allows parents of students with disabilities to choose the best academic environment for their children. Parents have the option of choosing another public school or applying for a scholarship for their child to attend an eligible private school. Over the past few years, thousands of parents have chosen the McKay Scholarship Program for their children's education.

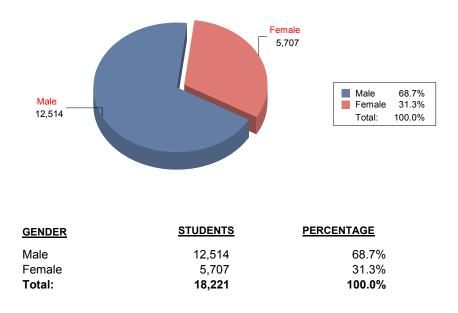
This report contains private school and student statistics for the September payment period of the 2009-2010 school year.

Next quarterly report will be available: November 2009

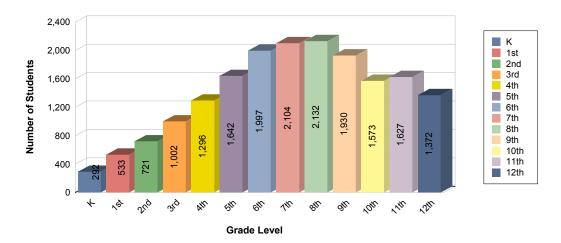
McKay Student Payment by District

1	DISTRICTNAME ALACHUA	STUDENTS 150	<u>%</u> 0.82%	PAYMENT AMOUNT \$228,496.50	<u>9</u> 0.70
2	BAKER		0.82%		0.09
		20		\$30,317.00	
3	BAY	134	0.74%	\$240,896.60	0.74
4	BRADFORD	59	0.32%	\$99,566.25	0.30
5	BREVARD	846	4.64%	\$1,406,707.71	4.30
6	BROWARD	2,049	11.25%	\$3,935,005.00	12.04
7	CALHOUN				
8	CHARLOTTE	61	0.33%	\$88,541.75	0.2
9	CITRUS	34	0.19%	\$48,570.50	0.1
10	CLAY	253	1.39%	\$409,847.57	1.2
11	COLLIER	119	0.65%	\$265,022.50	0.8
12	COLUMBIA	112	0.61%	\$173,985.00	0.5
13	DADE	3,719	20.41%	\$7,189,004.41	21.9
14	DESOTO				
15	DIXIE	34	0.19%	\$63,287.75	0.1
16	DUVAL	2,476	13.59%	\$4,314,796.65	13.2
17	ESCAMBIA	187	1.03%	\$281,863.25	0.8
18	FLAGLER			<i>4_0,000,<u>-</u>0</i>	
		47	0.26%	¢00 400 E0	0.2
20	GADSDEN	47	0.26%	\$66,136.50	0.2
21	GILCHRIST	24	0.13%	\$37,256.50	0.1
22	GLADES				
23	GULF				
24	HAMILTON				
26	HENDRY				
27	HERNANDO	64	0.35%	\$102,459.75	0.3
28	HIGHLANDS	46	0.25%	\$66,806.62	0.2
29			4.53%		4.6
	HILLSBOROUGH	825		\$1,507,733.35	
31	INDIAN RIVER	46	0.25%	\$62,103.50	0.1
32	JACKSON	16	0.09%	\$22,719.25	0.0
33	JEFFERSON				
34	LAFAYETTE				
35	LAKE	175	0.96%	\$256,420.75	0.7
36	LEE	286	1.57%	\$546,680.50	1.6
37	LEON	289	1.59%		1.5
				\$497,315.31	
38	LEVY	78	0.43%	\$109,068.00	0.3
39	LIBERTY				
40	MADISON	14	0.08%	\$17,118.50	0.0
41	MANATEE	357	1.96%	\$708,191.31	2.1
42	MARION	138	0.76%	\$208,017.75	0.6
43	MARTIN	46	0.25%	\$75,793.25	0.2
44	MONROE			+	
45	NASSAU	46	0.25%	¢00 345 05	0.2
				\$68,315.85	
46	OKALOOSA	163	0.89%	\$282,592.37	0.8
47	OKEECHOBEE	13	0.07%	\$15,925.00	0.0
48	ORANGE	1,383	7.59%	\$2,557,247.75	7.8
49	OSCEOLA	268	1.47%	\$416,402.50	1.2
50	PALM BEACH	868	4.76%	\$1,478,722.17	4.5
51	PASCO	315	1.73%	\$577,775.75	1.7
52	PINELLAS	733	4.02%	\$1,259,151.83	3.8
53		301			1.4
	POLK		1.65%	\$471,698.25	
54	PUTNAM	26	0.14%	\$40,608.75	0.1
55	ST. JOHNS	74	0.41%	\$149,263.50	0.4
56	ST. LUCIE	163	0.89%	\$264,131.00	0.8
57	SANTA ROSA	27	0.15%	\$41,455.50	0.1
58	SARASOTA	256	1.40%	\$510,388.75	1.5
59	SEMINOLE	420	2.31%	\$768,411.75	2.3
60	SUMTER	17	0.09%	\$22,815.50	0.0
61					
	SUWANNEE	55	0.30%	\$67,569.50	0.2
62	TAYLOR				
63	UNION				
64	VOLUSIA	266	1.46%	\$451,852.50	1.3
65	WAKULLA	15	0.08%	\$18,719.00	0.0
66	WALTON	15	0.08%	\$22,590.00	0.0
72	FAU LAB PBCH		5.0070	\$22,000.00	0.0
73	FSU LAB LEON				
83	FSU LAB BRWD				
Total:	66	18,221	100.00%	\$32,690,929.50	100.0

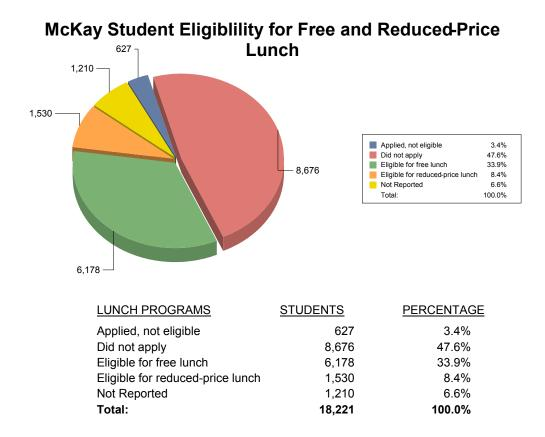
Note: Blanks indicate less than 11 students per district and are not displayed but calculated in total in order to protect student confidentiality.

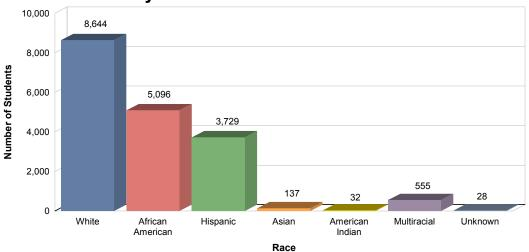


McKay Student Enrollment by Grade Level



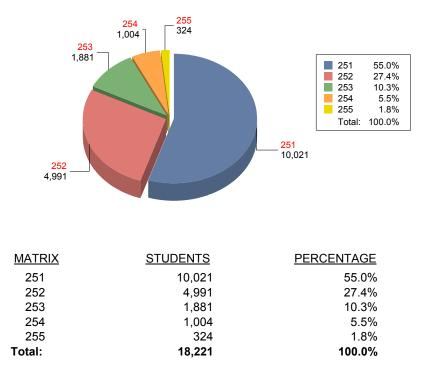
GRADE LEVEL	STUDENTS	PERCENTAGE
К	292	1.6%
1st	533	2.9%
2nd	721	4.0%
3rd	1,002	5.5%
4th	1,296	7.1%
5th	1,642	9.0%
6th	1,997	11.0%
7th	2,104	11.5%
8th	2,132	11.7%
9th	1,930	10.6%
10th	1,573	8.6%
11th	1,627	8.9%
12th	1,372	7.5%
Total:	18,221	100.0%



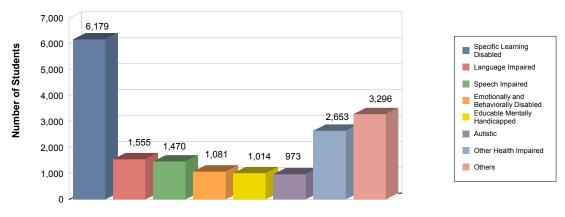


McKay Student Racial/Ethnic Enrollment

RACE	STUDENTS	PERCENTAGE
White	8,644	47.4%
African American	5,096	28.0%
Hispanic	3,729	20.5%
Asian	137	0.8%
American Indian	32	0.2%
Multiracial	555	3.0%
Unknown	28	0.2%
Total:	18,221	100.0%



McKay Student Enrollment by Primary Exceptionality



Exceptionality

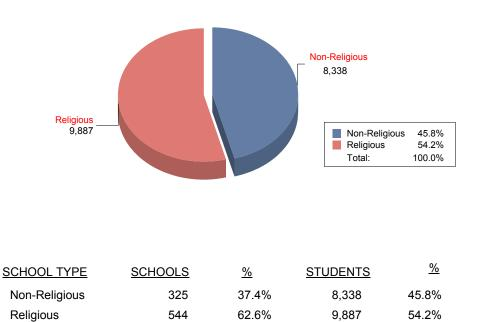
PRIMARY EXCEPTIONALITY	STUDENTS	PERCENTAGE
Specific Learning Disabled	6,179	33.9%
Language Impaired	1,555	8.5%
Speech Impaired	1,470	8.1%
Emotionally and Behaviorally Disabled	1,081	5.9%
Educable Mentally Handicapped	1,014	5.6%
Autistic	973	5.3%
Other Health Impaired	2,653	14.6%
Others	3,296	18.1%
Total:	18,221	100.0%

Private Schools by District Serving McKay Students

DISTRICTID	DISTRICTNAME	<u>SCHOOLS</u>
1	ALACHUA	14
2	BAKER	1
3 4	BAY BRADFORD	3 5
4 5	BREVARD	
6	BROWARD	75
8	CHARLOTTE	5
9	CITRUS	3
10	CLAY	9
11 12	COLLIER	12 2
12	COLUMBIA DADE	136
14	DESOTO	1
15	DIXIE	1
16	DUVAL	72
17	ESCAMBIA	12
20 21	GADSDEN GILCHRIST	3 1
21	HAMILTON	2
27	HERNANDO	5
28	HIGHLANDS	6
29	HILLSBOROUGH	51
31	INDIAN RIVER	5
32 33	JACKSON JEFFERSON	1
33	LAFAYETTE	1
35	LAKE	15
36	LEE	19
37	LEON	20
38	LEVY	3
40 41	MADISON MANATEE	1 14
42	MARION	12
43	MARTIN	5
45	NASSAU	4
46	OKALOOSA	6
47 48	OKEECHOBEE ORANGE	1 62
40 49	OSCEOLA	15
50	PALM BEACH	44
51	PASCO	15
52	PINELLAS	47
53	POLK PUTNAM	24 1
54 55	ST. JOHNS	3
56	ST. LUCIE	6
57	SANTA ROSA	3
58	SARASOTA	23
59	SEMINOLE	29
60 61	SUMTER SUWANNEE	1 2
62	TAYLOR	2
63	UNION	1
64	VOLUSIA	20
65	WAKULLA	1
66 Total :	WALTON 56	1 869
i otal:	90	003

Private Schools by Type Participating in McKay Scholarship Program

McKay Student Enrollment by Type of Private School



*Indicates that 4 students attended more than one school (Religious and Non-Religious) during the September 2009 payment period.

100.0%

18,225*

100.0%

869

Total: