

325 West Gaines Street • Suite 522 • Tallahassee, FL • 32399-0400 • 850/245-0502 • www.floridaschoolchoice.org

# JOHN M. McKAY

## **Scholarship Program**

## NOVEMBER QUARTERLY REPORT 2009

The John M. McKay Scholarships for Students with Disabilities Program allows parents of students with disabilities to choose the best academic environment for their children. Parents have the option of choosing another public school or applying for a scholarship for their child to attend an eligible private school. Over the past few years, thousands of parents have chosen the McKay Scholarship Program for their children's education.

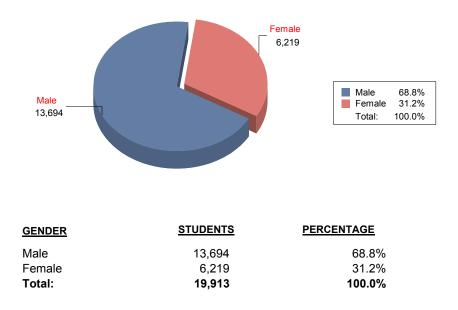
This report contains private school and student statistics for the September and November payment periods of the 2009-2010 school year.

Next quarterly report will be available: February 2010

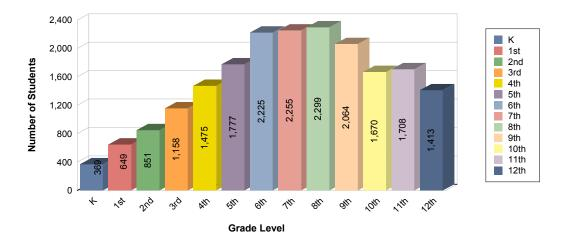
### McKay Student Payment by District

DISTRICT	DISTRICT NAME	STUDENTS	%	PAYMENT AMOUNT	%
1	ALACHUA	156	0.78%	\$460,500.75	0.68%
2	BAKER	20	0.10%	\$56,089.25	0.08%
3	BAY	145	0.73%	\$489,281.74	0.72%
4	BRADFORD	68	0.34%	\$207,255.25	0.30%
5	BREVARD	924	4.64%	\$2,902,950.02	4.26%
6	BROWARD	2,208	11.09%	\$8,077,719.62	11.85%
7	CALHOUN				
8	CHARLOTTE	66	0.33%	\$178,836.25	0.26%
9	CITRUS	34	0.17%	\$90,335.25	0.13%
10	CLAY	277	1.39%	\$854,021.40	1.25%
11	COLLIER	131	0.66%	\$572,843.50	0.84%
12	COLUMBIA	124	0.62%	\$360,837.00	0.53%
13	DADE	3,907	19.62%	\$14,437,008.08	21.18%
14	DESOTO	0,007	10.0270	ψ14,407,000.00	21.1070
15	DIXIE	36	0.18%	\$130,431.75	0.19%
16	DUVAL	2,782	13.97%	\$9,307,173.50	13.66%
17	ESCAMBIA	204	1.02%	\$586,412.25	0.86%
18	FLAGLER		0.070/		0.000/
20	GADSDEN	53	0.27%	\$138,597.25	0.20%
21	GILCHRIST	28	0.14%	\$78,215.00	0.11%
22	GLADES				
23	GULF				
24	HAMILTON				
25	HARDEE				
26	HENDRY				
27	HERNANDO	72	0.36%	\$214,381.50	0.31%
28	HIGHLANDS	48	0.24%	\$131,542.75	0.19%
29	HILLSBOROUGH	878	4.41%	\$3,084,105.87	4.53%
31	INDIAN RIVER	48	0.24%	\$126,748.50	0.19%
32	JACKSON	17	0.09%	\$44,763.75	0.07%
33	JEFFERSON	17	0.0070	φ++,/ 00./ 0	0.01 /0
34	LAFAYETTE				
		190	0.95%	¢527.020.75	0.700/
35		189 324		\$537,030.75	0.79% 1.69%
36	LEE		1.63%	\$1,155,019.75	
37	LEON	332	1.67%	\$1,060,178.91	1.56%
38	LEVY	83	0.42%	\$217,369.75	0.32%
39	LIBERTY				
40	MADISON	18	0.09%	\$38,432.75	0.06%
41	MANATEE	388	1.95%	\$1,483,629.12	2.18%
42	MARION	149	0.75%	\$433,958.64	0.64%
43	MARTIN	49	0.25%	\$155,697.75	0.23%
44	MONROE				
45	NASSAU	51	0.26%	\$141,508.20	0.21%
46	OKALOOSA	171	0.86%	\$574,697.75	0.84%
47	OKEECHOBEE	19	0.10%	\$39,296.75	0.06%
48	ORANGE	1,585	7.96%	\$5,591,528.50	8.20%
49	OSCEOLA	329	1.65%	\$975,957.00	1.43%
50	PALM BEACH	909	4.56%	\$2,994,203.51	4.39%
51	PASCO	343	1.72%	\$1,204,619.62	1.77%
52	PINELLAS	805	4.04%	\$2,668,581.00	3.92%
53	POLK	367	1.84%	\$2,008,581.00	1.62%
		27			
54	PUTNAM		0.14%	\$82,479.75	0.12%
55	ST. JOHNS	79	0.40%	\$317,723.75	0.47%
56	ST. LUCIE	178	0.89%	\$557,524.25	0.82%
57	SANTA ROSA	34	0.17%	\$92,580.50	0.14%
58	SARASOTA	278	1.40%	\$1,049,515.75	1.54%
59	SEMINOLE	454	2.28%	\$1,582,668.75	2.32%
60	SUMTER	23	0.12%	\$54,925.25	0.08%
61	SUWANNEE	60	0.30%	\$140,914.25	0.21%
62	TAYLOR	12	0.06%	\$30,547.75	0.04%
63	UNION	14	0.07%	\$40,045.00	0.06%
64	VOLUSIA	306	1.54%	\$982,582.22	1.44%
65	WAKULLA	17	0.09%	\$37,438.00	0.05%
66	WALTON	16	0.08%	\$47,699.00	0.07%
72	FAU LAB PBCH	10	0.0070	ψ+1,000.00	0.0770
72					
73 83	FSU LAB LEON FSU LAB BRWD				

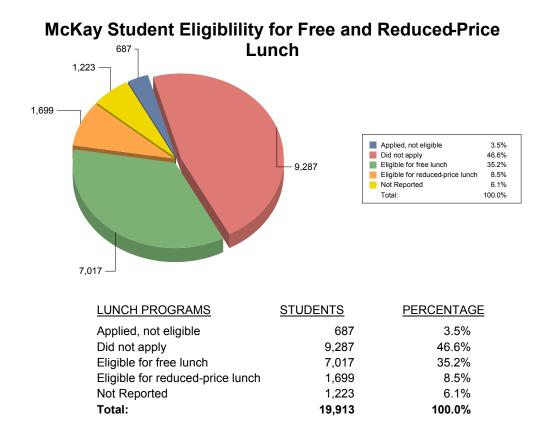
Note: Blanks indicate less than 11 students per district and are not displayed but calculated in total in order to protect student confidentiality.

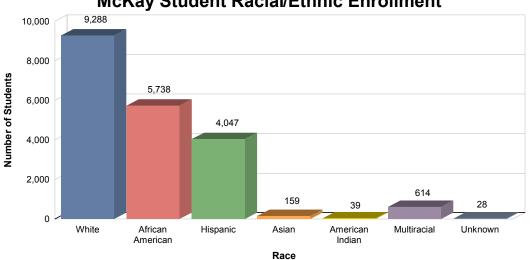


#### McKay Student Enrollment by Grade Level



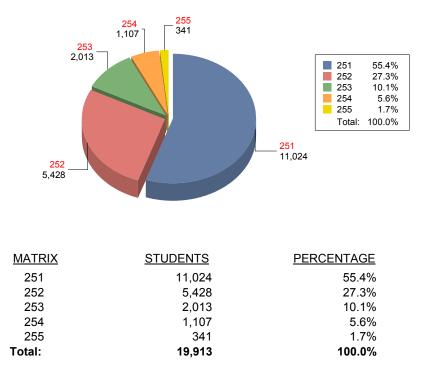
GRADE LEVEL	STUDENTS	PERCENTAGE
К	369	1.9%
1st	649	3.3%
2nd	851	4.3%
3rd	1,158	5.8%
4th	1,475	7.4%
5th	1,777	8.9%
6th	2,225	11.2%
7th	2,255	11.3%
8th	2,299	11.5%
9th	2,064	10.4%
10th	1,670	8.4%
11th	1,708	8.6%
12th	1,413	7.1%
Total:	19,913	100.0%



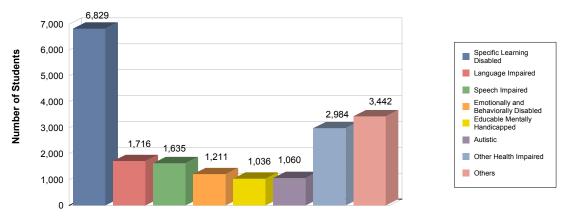


## McKay Student Racial/Ethnic Enrollment

RACE	STUDENTS	PERCENTAGE	
White	9,288	46.6%	
African American	5,738	28.8%	
Hispanic	4,047	20.3%	
Asian	159	0.8%	
American Indian	39	0.2%	
Multiracial	614	3.1%	
Unknown	28	0.1%	
Total:	19,913	100.0%	



#### McKay Student Enrollment by Primary Exceptionality



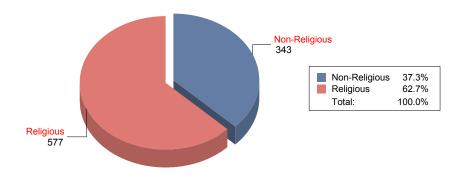
Exceptionality

PRIMARY EXCEPTIONALITY	STUDENTS	PERCENTAGE
Specific Learning Disabled	6,829	34.3%
Language Impaired	1,716	8.6%
Speech Impaired	1,635	8.2%
Emotionally and Behaviorally Disabled	1,211	6.1%
Educable Mentally Handicapped	1,036	5.2%
Autistic	1,060	5.3%
Other Health Impaired	2,984	15.0%
Others	3,442	17.3%
Total:	19,913	100.0%

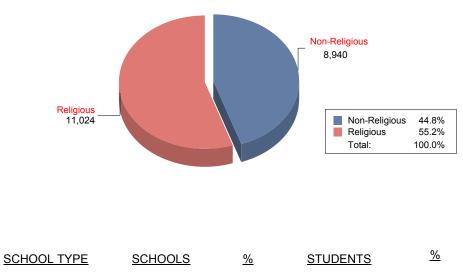
DISTRICT	DISTRICT NAME	SCHOOLS
1	ALACHUA	16
2	BAKER	1
3	BAY	4
4	BRADFORD	5
5	BREVARD	45
6	BROWARD	82
8	CHARLOTTE	6
9	CITRUS	3
10	CLAY	11
11	COLLIER	12
12	COLUMBIA	2
13	DADE	142
14	DESOTO	1
15	DIXIE	1
16	DUVAL	74
17	ESCAMBIA	12
20	GADSDEN	3
21	GILCHRIST	1
24	HAMILTON	2
27	HERNANDO	5
28	HIGHLANDS	6
29	HILLSBOROUGH	55
30	HOLMES	1
31	INDIAN RIVER	5
32	JACKSON	1
33	JEFFERSON	1
34	LAFAYETTE	1
35	LAKE	15
36	LEE	21
37	LEON	21
38	LEVY	3
40	MADISON	2
41	MANATEE	15
42	MARION	14
43	MARTIN	5
45	NASSAU	4
46	OKALOOSA	6
47	OKEECHOBEE	1
48	ORANGE	65
49 50	OSCEOLA	16
50 51	PALM BEACH	46
51 52	PASCO	16 50
52 53	PINELLAS	50 25
53	POLK	25
54 55	PUTNAM ST. JOHNS	1 3
56 57	ST. LUCIE SANTA ROSA	6 3
57		
58 59	SARASOTA SEMINOLE	26 29
59 60	SUMTER	29
61	SUWANNEE	2
62		2
62 63		1
64 65	VOLUSIA WAKULLA	21 2
66	WAROLLA	2 1
TOTAL:	57	920
IUIAL:	5/	920

## Private Schools by District Serving McKay Students

#### Private Schools by Type Participating in McKay Scholarship Program



McKay Student Enrollment by Type of Private School



Non-Religious	343	37.3%	8,940	44.8%
Religious	577	62.7%	11,024	55.2%
Total:	920	100.0%	19,964*	100.0%

\*Indicates that 51 students attended more than one school (Religious and Non-Religious) during the September and November 2009 payment periods.