



Office of Independent Education & Parental Choice

325 West Gaines Street • Suite 522 • Tallahassee, FL • 32399-0400 • 850/245-0502 • www.floridaschoolchoice.org

### JOHN M. McKAY

#### **Scholarship Program**

## SEPTEMBER QUARTERLY REPORT 2010

The John M. McKay Scholarships for Students with Disabilities Program allows parents of students with disabilities to choose the best academic environment for their children. Parents have the option of choosing another public school or applying for a scholarship for their child to attend an eligible private school. Over the past few years, thousands of parents have chosen the McKay Scholarship Program for their children's education.

This report contains private school and student statistics for the September payment period of the 2010-2011 school year.

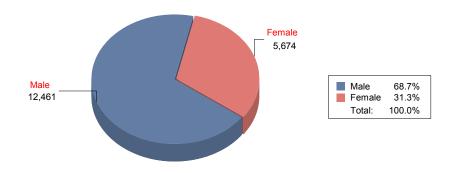
Next quarterly report will be available: November 2010

#### McKay Scholarship Payment by District

1 2 3 4 5 6 7 8 9 10 11 12 13 14 15 16 17 18 20 21 22 23 24 25 26 27 28 8 9	ALACHUA BAKER BAY BRADFORD BREVARD BROWARD CALHOUN CHARLOTTE CITRUS CLAY COLLIER COLUMBIA DADE DESOTO DIXIE DUVAL ESCAMBIA FLAGLER GADSDEN GILCHRIST GLADES GULF HAMILTON HARDEE HENDRY HERNANDO HIGHLANDS	\$\frac{169}{21}\$ \$169 \$21 \$125 \$45 \$908 \$2,160  \$50 \$32 \$281 \$114 \$124 \$3,578  \$38 \$2,206 \$226 \$16 \$69 \$33	% 0.93% 0.12% 0.69% 0.25% 5.01% 11.91% 0.28% 0.18% 1.55% 0.63% 0.68% 19.73% 0.21% 12.16% 1.25% 0.09% 0.38% 0.18%	\$268,641.75 \$31,721.25 \$233,204.00 \$71,585.12 \$1,521,422.16 \$4,118,690.75 \$71,694.75 \$45,212.50 \$462,461.95 \$261,583.50 \$192,371.00 \$7,086,408.99 \$63,925.00 \$3,827,436.55 \$341,521.49 \$30,347.00 \$92,554.50 \$52,932.50	0.71% 0.22% 4.65% 12.58% 0.22% 0.14% 1.41% 0.80% 0.59% 21.65% 0.20% 11.69% 1.04% 0.09% 0.28%
2 3 4 5 6 7 8 9 10 11 12 13 14 15 16 17 18 20 21 22 23 24 25 26 27 28	BAKER BAY BRADFORD BREVARD BROWARD CALHOUN CHARLOTTE CITRUS CLAY COLLIER COLUMBIA DADE DESOTO DIXIE DUVAL ESCAMBIA FLAGLER GADSDEN GILCHRIST GLADES GULF HAMILTON HARDEE HENDRY HERNANDO	21 125 45 908 2,160 50 32 281 114 124 3,578 38 2,206 226 16 69	0.12% 0.69% 0.25% 5.01% 11.91% 0.28% 0.18% 1.55% 0.63% 0.68% 19.73% 0.21% 12.16% 1.25% 0.09% 0.38%	\$31,721.25 \$233,204.00 \$71,585.12 \$1,521,422.16 \$4,118,690.75 \$71,694.75 \$45,212.50 \$462,461.95 \$261,583.50 \$192,371.00 \$7,086,408.99 \$63,925.00 \$3,827,436.55 \$341,521.49 \$30,347.00 \$92,554.50	0.10% 0.71% 0.22% 4.65% 12.58% 0.22% 0.14% 0.80% 0.59% 21.65% 0.20% 11.69% 0.20% 0.20% 0.20% 0.20% 0.20%
3 4 5 6 7 8 9 10 11 12 13 14 15 16 17 18 20 21 22 23 24 25 26 27 28	BAY BRADFORD BREVARD BROWARD CALHOUN CHARLOTTE CITRUS CLAY COLLIER COLUMBIA DADE DESOTO DIXIE DUVAL ESCAMBIA FLAGLER GADSDEN GILCHRIST GLADES GULF HAMILTON HARDEE HENDRY HERNANDO	125 45 908 2,160 50 32 281 114 124 3,578 38 2,206 226 16 69	0.69% 0.25% 5.01% 11.91% 0.28% 0.18% 1.55% 0.63% 0.68% 19.73% 0.21% 12.16% 1.25% 0.09% 0.38%	\$233,204.00 \$71,585.12 \$1,521,422.16 \$4,118,690.75 \$71,694.75 \$45,212.50 \$462,461.95 \$261,583.50 \$192,371.00 \$7,086,408.99 \$63,925.00 \$3,827,436.55 \$341,521.49 \$30,347.00 \$92,554.50	0.71% 0.22% 4.65% 12.58% 0.22% 0.14% 1.41% 0.59% 21.65% 0.20% 11.69% 1.04% 0.09% 0.28%
4 5 6 7 8 9 10 11 12 13 14 15 16 17 18 20 21 22 23 24 25 26 27 28	BRADFORD BREVARD BROWARD CALHOUN CHARLOTTE CITRUS CLAY COLLIER COLUMBIA DADE DESOTO DIXIE DUVAL ESCAMBIA FLAGLER GADSDEN GILCHRIST GLADES GULF HAMILTON HARDEE HENDRY HERNANDO	45 908 2,160 50 32 281 114 124 3,578 38 2,206 226 16 69	0.25% 5.01% 11.91% 0.28% 0.18% 1.55% 0.63% 0.68% 19.73% 0.21% 12.16% 1.25% 0.09% 0.38%	\$71,585.12 \$1,521,422.16 \$4,118,690.75 \$71,694.75 \$45,212.50 \$462,461.95 \$261,583.50 \$192,371.00 \$7,086,408.99 \$63,925.00 \$3,827,436.55 \$341,521.49 \$30,347.00 \$92,554.50	0.22% 4.65% 12.58% 0.22% 0.14% 1.41% 0.80% 21.65% 0.20% 11.69% 1.04% 0.09% 0.28%
5 6 7 8 9 10 11 12 13 14 15 16 17 18 20 21 22 23 24 25 26 27 28	BREVARD BROWARD CALHOUN CHARLOTTE CITRUS CLAY COLLIER COLUMBIA DADE DESOTO DIXIE DUVAL ESCAMBIA FLAGLER GADSDEN GILCHRIST GLADES GULF HAMILTON HARDEE HENDRY HERNANDO	908 2,160 50 32 281 114 124 3,578 38 2,206 226 16 69	5.01% 11.91% 0.28% 0.18% 1.55% 0.63% 0.68% 19.73% 0.21% 12.16% 1.25% 0.09% 0.38%	\$1,521,422.16 \$4,118,690.75 \$71,694.75 \$45,212.50 \$462,461.95 \$261,583.50 \$192,371.00 \$7,086,408.99 \$63,925.00 \$3,827,436.55 \$341,521.49 \$30,347.00 \$92,554.50	4.65% 12.58% 0.22% 0.14% 1.41% 0.80% 21.65% 0.20% 11.69% 1.04% 0.09% 0.28%
6 7 8 9 10 11 12 13 14 15 16 17 18 20 21 22 23 24 25 26 27 28	BROWARD CALHOUN CHARLOTTE CITRUS CLAY COLLIER COLUMBIA DADE DESOTO DIXIE DUVAL ESCAMBIA FLAGLER GADSDEN GILCHRIST GLADES GULF HAMILTON HARDEE HENDRY HERNANDO	2,160  50 32 281 114 124 3,578  38 2,206 226 16 69	11.91%  0.28% 0.18% 1.55% 0.63% 0.68% 19.73%  0.21% 12.16% 1.25% 0.09% 0.38%	\$4,118,690.75 \$71,694.75 \$45,212.50 \$462,461.95 \$261,583.50 \$192,371.00 \$7,086,408.99 \$63,925.00 \$3,827,436.55 \$341,521.49 \$30,347.00 \$92,554.50	12.58% 0.22% 0.14% 1.41% 0.80% 0.59% 21.65% 0.20% 11.69% 1.04% 0.09% 0.28%
7 8 9 10 11 12 13 14 15 16 17 18 20 21 22 23 24 25 26 27 28	CALHOUN CHARLOTTE CITRUS CLAY COLLIER COLUMBIA DADE DESOTO DIXIE DUVAL ESCAMBIA FLAGLER GADSDEN GILCHRIST GLADES GULF HAMILTON HARDEE HENDRY HERNANDO	50 32 281 114 124 3,578 38 2,206 226 16 69	0.28% 0.18% 1.55% 0.63% 0.68% 19.73% 0.21% 12.16% 1.25% 0.09% 0.38%	\$71,694.75 \$45,212.50 \$462,461.95 \$261,583.50 \$192,371.00 \$7,086,408.99 \$63,925.00 \$3,827,436.55 \$341,521.49 \$30,347.00 \$92,554.50	0.22% 0.14% 1.41% 0.80% 0.59% 21.65% 0.20% 11.69% 1.04% 0.09% 0.28%
8 9 10 11 12 13 14 15 16 17 18 20 21 22 23 24 25 26 27 28	CHARLOTTE CITRUS CLAY COLLIER COLUMBIA DADE DESOTO DIXIE DUVAL ESCAMBIA FLAGLER GADSDEN GILCHRIST GLADES GULF HAMILTON HARDEE HENDRY HERNANDO	32 281 114 124 3,578 38 2,206 226 16 69	0.18% 1.55% 0.63% 0.68% 19.73% 0.21% 12.16% 1.25% 0.09% 0.38%	\$45,212.50 \$462,461.95 \$261,583.50 \$192,371.00 \$7,086,408.99 \$63,925.00 \$3,827,436.55 \$341,521.49 \$30,347.00 \$92,554.50	0.14% 1.41% 0.80% 0.59% 21.65% 0.20% 11.69% 1.04% 0.09% 0.28%
9 10 11 12 13 14 15 16 17 18 20 21 22 23 24 25 26 27 28	CITRUS CLAY COLLIER COLUMBIA DADE DESOTO DIXIE DUVAL ESCAMBIA FLAGLER GADSDEN GILCHRIST GLADES GULF HAMILTON HARDEE HENDRY HERNANDO	32 281 114 124 3,578 38 2,206 226 16 69	0.18% 1.55% 0.63% 0.68% 19.73% 0.21% 12.16% 1.25% 0.09% 0.38%	\$45,212.50 \$462,461.95 \$261,583.50 \$192,371.00 \$7,086,408.99 \$63,925.00 \$3,827,436.55 \$341,521.49 \$30,347.00 \$92,554.50	0.14% 1.41% 0.80% 0.59% 21.65% 0.20% 11.69% 1.04% 0.09% 0.28%
10 11 12 13 14 15 16 17 18 20 21 22 23 24 25 26 27 28	CLAY COLLIER COLUMBIA DADE DESOTO DIXIE DUVAL ESCAMBIA FLAGLER GADSDEN GILCHRIST GLADES GULF HAMILTON HARDEE HENDRY HERNANDO	281 114 124 3,578 38 2,206 226 16 69	1.55% 0.63% 0.68% 19.73% 0.21% 12.16% 1.25% 0.09% 0.38%	\$462,461.95 \$261,583.50 \$192,371.00 \$7,086,408.99 \$63,925.00 \$3,827,436.55 \$341,521.49 \$30,347.00 \$92,554.50	1.41% 0.80% 0.59% 21.65% 0.20% 11.69% 1.04% 0.09% 0.28%
11 12 13 14 15 16 17 18 20 21 22 23 24 25 26 27 28	COLLIER COLUMBIA DADE DESOTO DIXIE DUVAL ESCAMBIA FLAGLER GADSDEN GILCHRIST GLADES GULF HAMILTON HARDEE HENDRY HERNANDO	114 124 3,578 38 2,206 226 16 69	0.63% 0.68% 19.73% 0.21% 12.16% 1.25% 0.09% 0.38%	\$261,583.50 \$192,371.00 \$7,086,408.99 \$63,925.00 \$3,827,436.55 \$341,521.49 \$30,347.00 \$92,554.50	0.80% 0.59% 21.65% 0.20% 11.69% 1.04% 0.09% 0.28%
12 13 14 15 16 17 18 20 21 22 23 24 25 26 27 28	COLUMBIA DADE DESOTO DIXIE DUVAL ESCAMBIA FLAGLER GADSDEN GILCHRIST GLADES GULF HAMILTON HARDEE HENDRY HERNANDO	124 3,578 38 2,206 226 16 69	0.68% 19.73% 0.21% 12.16% 1.25% 0.09% 0.38%	\$192,371.00 \$7,086,408.99 \$63,925.00 \$3,827,436.55 \$341,521.49 \$30,347.00 \$92,554.50	0.59% 21.65% 0.20% 11.69% 1.04% 0.09% 0.28%
13 14 15 16 17 18 20 21 22 23 24 25 26 27 28	DADE DESOTO DIXIE DUVAL ESCAMBIA FLAGLER GADSDEN GILCHRIST GLADES GULF HAMILTON HARDEE HENDRY HERNANDO	3,578 38 2,206 226 16 69	19.73% 0.21% 12.16% 1.25% 0.09% 0.38%	\$7,086,408.99 \$63,925.00 \$3,827,436.55 \$341,521.49 \$30,347.00 \$92,554.50	21.65% 0.20% 11.69% 1.04% 0.09% 0.28%
14 15 16 17 18 20 21 22 23 24 25 26 27 28	DESOTO DIXIE DUVAL ESCAMBIA FLAGLER GADSDEN GILCHRIST GLADES GULF HAMILTON HARDEE HENDRY HERNANDO	38 2,206 226 16 69	0.21% 12.16% 1.25% 0.09% 0.38%	\$63,925.00 \$3,827,436.55 \$341,521.49 \$30,347.00 \$92,554.50	0.20% 11.69% 1.04% 0.09% 0.28%
14 15 16 17 18 20 21 22 23 24 25 26 27 28	DESOTO DIXIE DUVAL ESCAMBIA FLAGLER GADSDEN GILCHRIST GLADES GULF HAMILTON HARDEE HENDRY HERNANDO	38 2,206 226 16 69	0.21% 12.16% 1.25% 0.09% 0.38%	\$63,925.00 \$3,827,436.55 \$341,521.49 \$30,347.00 \$92,554.50	0.20% 11.69% 1.04% 0.09% 0.28%
15 16 17 18 20 21 22 23 24 25 26 27 28	DIXIE DUVAL ESCAMBIA FLAGLER GADSDEN GILCHRIST GLADES GULF HAMILTON HARDEE HENDRY HERNANDO	2,206 226 16 69	12.16% 1.25% 0.09% 0.38%	\$3,827,436.55 \$341,521.49 \$30,347.00 \$92,554.50	11.69% 1.04% 0.09% 0.28%
16 17 18 20 21 22 23 24 25 26 27 28	DUVAL ESCAMBIA FLAGLER GADSDEN GILCHRIST GLADES GULF HAMILTON HARDEE HENDRY HERNANDO	2,206 226 16 69	12.16% 1.25% 0.09% 0.38%	\$3,827,436.55 \$341,521.49 \$30,347.00 \$92,554.50	11.69% 1.04% 0.09% 0.28%
17 18 20 21 22 23 24 25 26 27 28	ESCAMBIA FLAGLER GADSDEN GILCHRIST GLADES GULF HAMILTON HARDEE HENDRY HERNANDO	226 16 69	1.25% 0.09% 0.38%	\$341,521.49 \$30,347.00 \$92,554.50	1.04% 0.09% 0.28%
18 20 21 22 23 24 25 26 27 28	FLAGLER GADSDEN GILCHRIST GLADES GULF HAMILTON HARDEE HENDRY HERNANDO	16 69	0.09% 0.38%	\$30,347.00 \$92,554.50	0.09% 0.28%
20 21 22 23 24 25 26 27 28	GADSDEN GILCHRIST GLADES GULF HAMILTON HARDEE HENDRY HERNANDO	69	0.38%	\$92,554.50	0.28%
21 22 23 24 25 26 27 28	GILCHRIST GLADES GULF HAMILTON HARDEE HENDRY HERNANDO				
22 23 24 25 26 27 28	GLADES GULF HAMILTON HARDEE HENDRY HERNANDO	33	0.18%	\$5Z,93Z.5U	0.16%
23 24 25 26 27 28	GULF HAMILTON HARDEE HENDRY HERNANDO				
24 25 26 27 28	HAMILTON HARDEE HENDRY HERNANDO				
25 26 27 28	HARDEE HENDRY HERNANDO				
26 27 28	HENDRY HERNANDO				
27 28	HERNANDO				
28					
	HIGHLANDS	68	0.37%	\$108,587.50	0.33%
00		47	0.26%	\$66,107.99	0.20%
29	HILLSBOROUGH	794	4.38%	\$1,440,943.24	4.40%
31	INDIAN RIVER	43	0.24%	\$60,169.25	0.18%
32	JACKSON	19	0.10%	\$27,224.50	0.08%
33		19	0.1070	φ21,224.30	0.0070
	JEFFERSON				
34	LAFAYETTE	470	0.050/	40.40.000.05	0.700/
35	LAKE	172	0.95%	\$249,339.25	0.76%
36	LEE	236	1.30%	\$444,008.68	1.36%
37	LEON	271	1.49%	\$470,579.90	1.44%
38	LEVY	77	0.42%	\$107,644.25	0.33%
39	LIBERTY				
40	MADISON	13	0.07%	\$16,125.00	0.05%
41	MANATEE	326	1.80%	\$657,352.74	2.01%
42	MARION	150	0.83%	\$228,087.75	0.70%
43	MARTIN	57	0.31%	\$90,572.25	0.28%
44	MONROE	O1	0.0170	Ψ00,072.20	0.2070
	NASSAU	47	0.269/	\$72.242.65	0.220/
45		47	0.26%	\$72,342.65	0.22%
46	OKALOOSA	201	1.11%	\$376,972.00	1.15%
47	OKEECHOBEE	24	0.13%	\$29,490.25	0.09%
48	ORANGE	1,408	7.76%	\$2,639,895.75	8.07%
49	OSCEOLA	348	1.92%	\$551,499.50	1.69%
50	PALM BEACH	826	4.55%	\$1,418,158.50	4.33%
51	PASCO	352	1.94%	\$643,663.68	1.97%
52	PINELLAS	704	3.88%	\$1,201,942.62	3.67%
53	POLK	338	1.86%	\$535,107.25	1.63%
54	PUTNAM	28	0.15%	\$41,557.00	0.13%
55	ST. JOHNS	80	0.44%	\$167,627.75	0.51%
			0.77%		
56	ST. LUCIE	139		\$220,645.49	0.67%
57	SANTA ROSA	29	0.16%	\$44,611.75	0.14%
58	SARASOTA	251	1.38%	\$499,638.00	1.53%
59	SEMINOLE	419	2.31%	\$781,363.50	2.39%
60	SUMTER	16	0.09%	\$22,279.25	0.07%
61	SUWANNEE	59	0.33%	\$73,346.75	0.22%
63	UNION				
64	VOLUSIA	304	1.68%	\$526,709.50	1.61%
65	WAKULLA	18	0.10%	\$22,176.00	0.07%
66	WALTON	10	5	Ţ <u></u> , , , o. oo	3.01 /
67	WASHINGTON				
72	FAU LAB PBCH				
73	FSU LAB LEON				
76	FAU LAB STL				
83 TOTAL:	FSU LAB BRWD 68	18,135	100.00%	\$32,728,447.00	100.00%

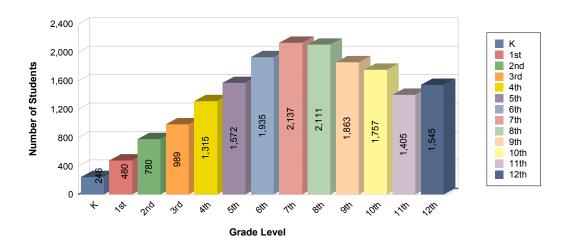
Note: Blanks indicate less than 11 students per district and are not displayed but calculated in total in order to protect student confidentiality.

#### McKay Student Enrollment by Gender



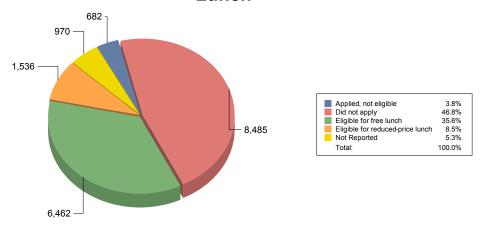
GENDER	<u>STUDENTS</u>	PERCENTAGE	
Male	12,461	68.7%	
Female	5,674	31.3%	
Total:	18,135	100.0%	

#### McKay Student Enrollment by Grade Level



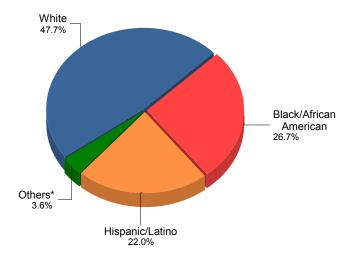
GRADE LEVEL	<u>STUDENTS</u>	PERCENTAGE
K	246	1.4%
1st	480	2.6%
2nd	780	4.3%
3rd	989	5.5%
4th	1,315	7.3%
5th	1,572	8.7%
6th	1,935	10.7%
7th	2,137	11.8%
8th	2,111	11.6%
9th	1,863	10.3%
10th	1,757	9.7%
11th	1,405	7.7%
12th	1,545	8.5%
Total:	18,135	100.0%

### McKay Student Eligiblility for Free & Reduced-Price Lunch



LUNCH PROGRAMS	<u>STUDENTS</u>	<u>PERCENTAGE</u>
Applied, not eligible	682	3.8%
Did not apply	8,485	46.8%
Eligible for free lunch	6,462	35.6%
Eligible for reduced-price lunch	1,536	8.5%
Not Reported	970	5.3%
Total:	18,135	100.0%

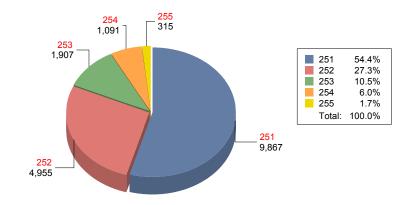
#### **McKay Student Race and Ethnicity**



RACE	<b>STUDENTS</b>	<u>PERCENTAGE</u>
White	8,642	47.7%
Black/African American	4,851	26.7%
Hispanic/Latino	3,997	22.0%
Others*	645	3.6%
Total:	18,135	100.0%

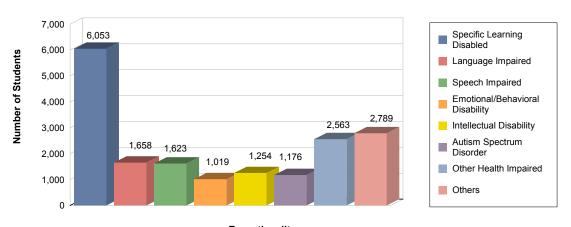
<sup>\*&</sup>quot;Others" include students who are Asian, American Indian or Alaskan Native, Native Hawaiian or Other Pacific Islander, and Multiracial.

#### **McKay Student Enrollment by Matrix of Services**



<u>MATRIX</u>	<u>STUDENTS</u>	<u>PERCENTAGE</u>
251	9,867	54.4%
252	4,955	27.3%
253	1,907	10.5%
254	1,091	6.0%
255	315	1.7%
Total:	18,135	100.0%

#### **McKay Student Enrollment by Primary Exceptionality**

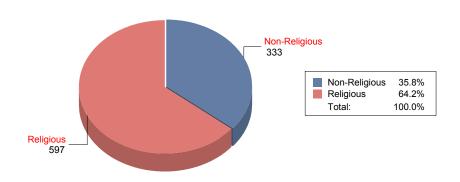


Total:	18,135	100.0%
Others	2,789	15.4%
Other Health Impaired	2,563	14.1%
Autism Spectrum Disorder	1,176	6.5%
Intellectual Disability	1,254	6.9%
Emotional/Behavioral Disability	1,019	5.6%
Speech Impaired	1,623	8.9%
Language Impaired	1,658	9.1%
Specific Learning Disabled	6,053	33.4%
PRIMARY EXCEPTIONALITY	<u>STUDENTS</u>	<u>PERCENTAGE</u>

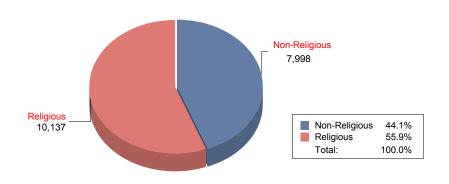
#### **Private Schools by District Serving McKay Students**

DISTRICT	DISTRICT NAME	SCHOOLS
1	ALACHUA	17
2	BAKER	1
3	BAY	4
4	BRADFORD	5
5 6	BREVARD BROWARD	43 85
8	CHARLOTTE	65 8
9	CITRUS	4
10	CLAY	13
11	COLLIER	13
12	COLUMBIA	4
13	DADE	140
15	DIXIE	1
16	DUVAL	80
17	ESCAMBIA	12
20	GADSDEN	4
21	GILCHRIST	2
24	HAMILTON	2
27	HERNANDO	6
28	HIGHLANDS	4 49
29 30	HILLSBOROUGH HOLMES	49
31	INDIAN RIVER	5
32	JACKSON	1
33	JEFFERSON	1
34	LAFAYETTE	1
35	LAKE	14
36	LEE	22
37	LEON	17
38	LEVY	2
40	MADISON	1
41	MANATEE	13
42	MARION	12
43	MARTIN	4
45 46	NASSAU	4
46 47	OKALOOSA OKEECHOBEE	6 1
48	ORANGE	71
49	OSCEOLA	17
50	PALM BEACH	48
51	PASCO	15
52	PINELLAS	54
53	POLK	26
54	PUTNAM	1
55	ST. JOHNS	2
56	ST. LUCIE	5
57 50	SANTA ROSA	3
58	SARASOTA	26
59 60	SEMINOLE	30
60 61	SUMTER SUWANNEE	1 2
63	UNION	1
64	VOLUSIA	24
65	WAKULLA	2
TOTAL:	54	930

# Private Schools by Type Participating in McKay Scholarship Program



# McKay Student Enrollment by Type of Private School



SCHOOL TYPE	<u>SCHOOLS</u>	<u>%</u>	<u>STUDENTS</u>	<u>%</u>
Non-Religious	333	35.8%	7,998	44.1%
Religious	597	64.2%	10,137	55.9%
Total:	930	100.0%	18.135	100.0%