

325 West Gaines Street • Suite 522 • Tallahassee, FL • 32399-0400 • 850/245-0502 • www.floridaschoolchoice.org

# JOHN M. McKAY

# **Scholarship Program**

## NOVEMBER QUARTERLY REPORT 2010

The John M. McKay Scholarships for Students with allows Disabilities Program parents of students with disabilities to choose the best academic environment for their children. Parents have the option of choosing another public school or applying for a scholarship for their child to attend an eligible private school. Over the past few years, thousands of parents have chosen the McKay Scholarship Program for their children's education.

This report contains private school and student statistics for the September and November payment periods of the 2010-2011 school year.

Next quarterly report will be available: February 2011

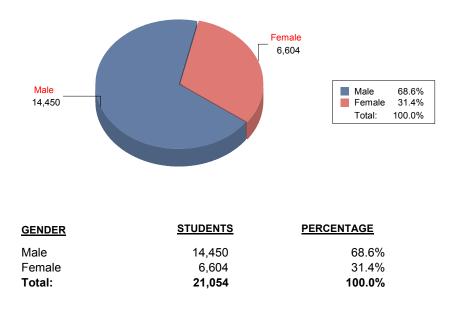
DISTRICT		STUDENTS	%	PAYMENT AMOUNT	%
1	ALACHUA	191	0.91%	\$577,500.00	0.79%
2	BAKER	23	0.11%	\$66,715.75	0.09%
3	BAY	146	0.69%	\$541,631.50	0.74%
4	BRADFORD	55	0.26%	\$170,557.87	0.23%
5	BREVARD	1,027	4.88%	\$3,297,762.99	4.52%
6	BROWARD	2,551	12.12%	\$9,208,647.08	12.63%
7	CALHOUN				
8	CHARLOTTE	61	0.29%	\$167,969.75	0.23%
9	CITRUS	34	0.16%	\$89,819.50	0.12%
				. ,	
10	CLAY	296	1.41%	\$940,781.90	1.29%
11	COLLIER	147	0.70%	\$622,400.00	0.85%
12	COLUMBIA	151	0.72%	\$442,746.75	0.61%
13	DADE	4,058	19.27%	\$15,516,607.61	21.29%
14	DESOTO				
15	DIXIE	51	0.24%	\$145,427.75	0.20%
16	DUVAL	2,698	12.81%	\$8,976,209.80	12.32%
17	ESCAMBIA	243	1.15%	\$695,132.00	0.95%
18	FLAGLER	16	0.08%	\$57,204.25	0.08%
20	GADSDEN	75	0.36%	\$180,741.75	0.25%
21	GILCHRIST	34	0.16%	\$107,192.75	0.15%
22	GLADES				
23	GULF				
23	HAMILTON				
25	HARDEE				
26	HENDRY				
27	HERNANDO	81	0.38%	\$249,844.00	0.34%
28	HIGHLANDS	48	0.23%	\$133,668.25	0.18%
29	HILLSBOROUGH	883	4.19%	\$3,070,692.54	4.21%
31	INDIAN RIVER	53	0.25%	\$144,437.00	0.20%
32		20			
	JACKSON	20	0.09%	\$54,494.50	0.07%
33	JEFFERSON				
34	LAFAYETTE				
35	LAKE	193	0.92%	\$524,831.75	0.72%
36	LEE	319	1.52%	\$1,195,886.87	1.64%
37	LEON	294	1.40%	\$970,004.05	1.33%
38	LEVY	82	0.39%	\$223,029.88	0.31%
		02	0.0370	\$220,029.00	0.5170
39	LIBERTY				
40	MADISON				
41	MANATEE	359	1.71%	\$1,420,645.25	1.95%
42	MARION	169	0.80%	\$483,611.50	0.66%
43	MARTIN	61	0.29%	\$185,331.75	0.25%
44	MONROE				
45	NASSAU	55	0.26%	¢157 469 55	0.22%
				\$157,468.55	
46	OKALOOSA	211	1.00%	\$769,127.75	1.06%
47	OKEECHOBEE	30	0.14%	\$66,330.50	0.09%
48	ORANGE	1,625	7.72%	\$5,780,598.25	7.93%
49	OSCEOLA	394	1.87%	\$1,210,951.75	1.66%
50	PALM BEACH	1,004	4.77%	\$3,381,017.00	4.64%
51	PASCO	390	1.85%	\$1,379,199.37	1.89%
52	PINELLAS	834	3.96%	\$2,769,982.00	3.80%
53	POLK	440	2.09%	\$1,314,668.50	1.80%
54	PUTNAM	28	0.13%	\$80,703.50	0.11%
55	ST. JOHNS	93	0.44%	\$368,283.25	0.51%
56	ST. LUCIE	170	0.81%	\$530,884.00	0.73%
57	SANTA ROSA	36	0.17%	\$107,417.50	0.15%
58	SARASOTA	288	1.37%	\$1,108,120.25	1.52%
59	SEMINOLE	446	2.12%	\$1,608,314.25	2.21%
60	SUMTER	22	0.10%	\$56,647.00	0.08%
61	SUWANNEE	63	0.30%	\$148,569.25	0.20%
62	TAYLOR				
63	UNION				
64	VOLUSIA	377	1.79%	\$1,234,770.14	1.69%
	WAKULLA	21	0.10%	\$48,115.00	0.07%
65	WALTON				
66					
66 67	WASHINGTON				
66					
66 67	WASHINGTON				

## McKay Scholarship Payment by District

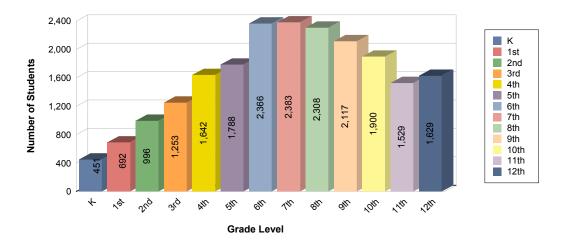
-

\_

Note: Blanks indicate less than 11 students per district and are not displayed but calculated in total in order to protect student confidentiality.

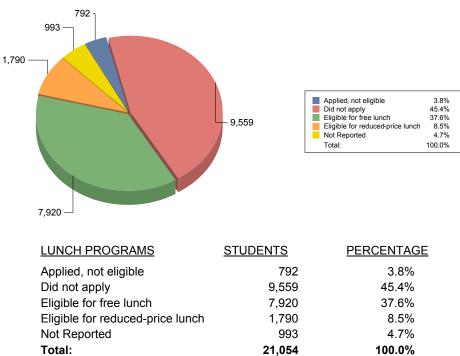


## McKay Student Enrollment by Grade Level

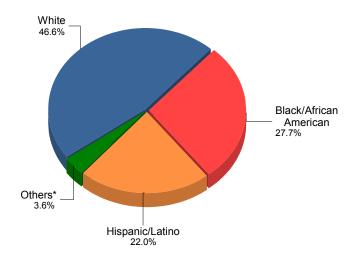


GRADE LEVEL	STUDENTS	PERCENTAGE
К	451	2.1%
1st	692	3.3%
2nd	996	4.7%
3rd	1,253	6.0%
4th	1,642	7.8%
5th	1,788	8.5%
6th	2,366	11.2%
7th	2,383	11.3%
8th	2,308	11.0%
9th	2,117	10.1%
10th	1,900	9.0%
11th	1,529	7.3%
12th	1,629	7.7%
Total:	21,054	100.0%

#### McKay Student Eligiblility for Free & Reduced-Price Lunch

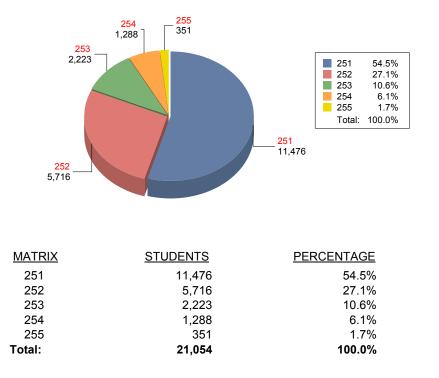


## **McKay Student Race and Ethnicity**

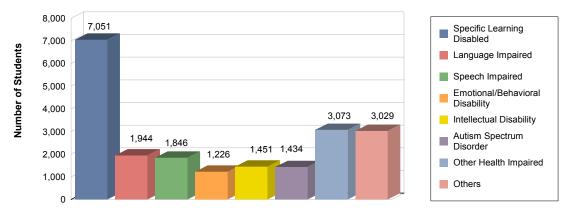


RACE	STUDENTS	PERCENTAGE
White	9,821	46.6%
Black/African American	5,836	27.7%
Hispanic/Latino	4,638	22.0%
Others*	759	3.6%
Total:	21,054	100.0%

\*"Others" include students who are Asian, American Indian or Alaskan Native, Native Hawaiian or Other Pacific Islander, and Multiracial.



## McKay Student Enrollment by Primary Exceptionality



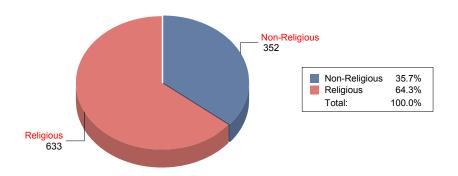


PRIMARY EXCEPTIONALITY	STUDENTS	PERCENTAGE
Specific Learning Disabled	7,051	33.5%
Language Impaired	1,944	9.2%
Speech Impaired	1,846	8.8%
Emotional/Behavioral Disability	1,226	5.8%
Intellectual Disability	1,451	6.9%
Autism Spectrum Disorder	1,434	6.8%
Other Health Impaired	3,073	14.6%
Others	3,029	14.4%
Total:	21,054	100.0%

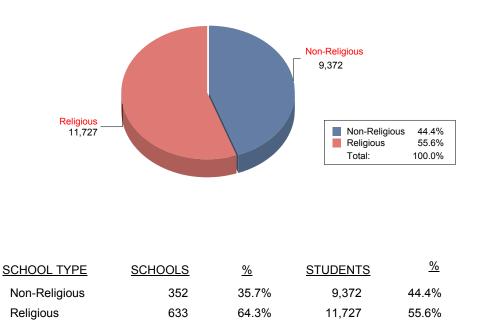
DISTRICT	DISTRICT NAME	SCHOOLS
1	ALACHUA	19
2	BAKER	1
3	BAY	4
4	BRADFORD	5
5	BREVARD	46
6	BROWARD	92
8	CHARLOTTE	8
9	CITRUS	4
10	CLAY	13
11 12	COLLIER COLUMBIA	14 4
12	DADE	148
15	DIXIE	1
16	DUVAL	82
17	ESCAMBIA	12
20	GADSDEN	4
21	GILCHRIST	2
23	GULF	1
24	HAMILTON	2
26	HENDRY	1
27	HERNANDO	6
28	HIGHLANDS	4
29	HILLSBOROUGH	55
30	HOLMES	1
31	INDIAN RIVER	5
32	JACKSON	1
33	JEFFERSON	1
34		1
35 36	LAKE LEE	17 24
30	LEE LEON	24 17
38	LEVY	2
40	MADISON	1
41	MANATEE	13
42	MARION	13
43	MARTIN	4
45	NASSAU	4
46	OKALOOSA	6
47	OKEECHOBEE	1
48	ORANGE	72
49	OSCEOLA	17
50	PALM BEACH	52
51	PASCO	15
52	PINELLAS	57
53 54	POLK PUTNAM	30 1
54 55	ST. JOHNS	3
55 56	ST. LUCIE	5
57	SANTA ROSA	3
58	SARASOTA	26
59	SEMINOLE	31
60	SUMTER	1
61	SUWANNEE	2
62	TAYLOR	1
63	UNION	1
64	VOLUSIA	26
65	WAKULLA	2
67	WASHINGTON	1
TOTAL:	58	985

# Private Schools by District Serving McKay Students

## Private Schools by Type Participating in McKay Scholarship Program



McKay Student Enrollment by Type of Private School



100.0%

21,099 \*

100.0%

\*Indicates that 45 students attended more than one school (Religious and Non-Religious) during the September 2010 and November 2010 payment periods.

985

Total: