



Office of Independent Education & Parental Choice

325 West Gaines Street • Suite 522 • Tallahassee, FL • 32399-0400 • 850/245-0502 • www.floridaschoolchoice.org

JOHN M. McKAY

Scholarship Program

FEBRUARY QUARTERLY REPORT 2011

The John M. McKay Scholarships for Students with allows Disabilities Program parents of students with disabilities to choose the best academic environment for their children. Parents have the option of choosing another public school or applying for a scholarship for their child to attend an eligible private school. Over the past few years, thousands of parents have chosen the McKay Scholarship Program for their children's education.

This report contains private school and student statistics for the September 2010, November 2010, and February 2011 payment periods of the 2010-2011 school year.

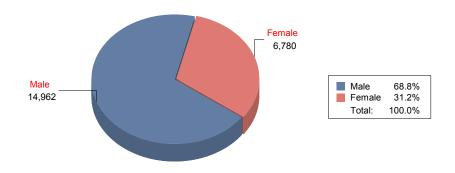
Next quarterly report will be available: June 2011

McKay Scholarship Payment by District

DISTRICT	DISTRICT NAME	STUDENTS	PERCENT	PAYMENT AMOUNT	PERCENT
1	ALACHUA	197	0.91%	\$881,891.25	0.80%
2	BAKER	24	0.11%	\$100,808.50	0.09%
3	BAY	151	0.69%	\$811,465.75	0.74%
4	BRADFORD	55	0.25%	\$253,282.87	0.23%
5	BREVARD	1,054	4.85%	\$4,952,431.97	4.49%
6	BROWARD	2,590	11.91%	\$13,615,656.66	12.33%
7	CALHOUN	2,000		ψ,σ,σ.σσ	.2.0070
8	CHARLOTTE	71	0.33%	\$279,503.50	0.25%
9	CITRUS	38	0.17%	\$137,884.25	0.12%
10	CLAY		1.43%		
		310		\$1,423,544.85	1.29%
11	COLLIER	150	0.69%	\$937,615.75	0.85%
12	COLUMBIA	158	0.73%	\$688,428.75	0.62%
13	DADE	4,175	19.20%	\$23,633,854.77	21.41%
14	DESOTO				
15	DIXIE	51	0.23%	\$145,427.75	0.13%
16	DUVAL	2,771	12.74%	\$13,637,847.83	12.35%
17	ESCAMBIA	246	1.13%	\$1,040,339.94	0.94%
18	FLAGLER	16	0.07%	\$84,546.25	0.08%
20	GADSDEN	80	0.37%	\$271,942.00	0.25%
21	GILCHRIST	37	0.17%	\$159,680.25	0.14%
22	GLADES	-	•		
23	GULF				
24	HAMILTON				
2 4 25	HARDEE				
25 26		10	0.060/	£40.005.50	0.040/
	HENDRY	12	0.06%	\$48,995.50	0.04%
27	HERNANDO	86	0.40%	\$378,247.82	0.34%
28	HIGHLANDS	52	0.24%	\$202,071.76	0.18%
29	HILLSBOROUGH	925	4.25%	\$4,688,442.65	4.25%
31	INDIAN RIVER	56	0.26%	\$224,319.00	0.20%
32	JACKSON	20	0.09%	\$78,816.00	0.07%
33	JEFFERSON				
34	LAFAYETTE				
35	LAKE	202	0.93%	\$801,226.25	0.73%
36	LEE	340	1.56%	\$1,843,016.07	1.67%
37	LEON	301	1.38%	\$1,456,239.20	1.32%
38	LEVY	83	0.38%	\$330,821.38	0.30%
39		03	0.30 /6	φ330,02 1.30	0.30 /6
	LIBERTY	40	0.000/	044.704.75	0.040/
40	MADISON	12	0.06%	\$41,794.75	0.04%
41	MANATEE	376	1.73%	\$2,147,317.26	1.95%
42	MARION	180	0.83%	\$746,052.25	0.68%
43	MARTIN	64	0.29%	\$285,769.00	0.26%
44	MONROE				
45	NASSAU	57	0.26%	\$238,664.20	0.22%
46	OKALOOSA	218	1.00%	\$1,156,623.50	1.05%
47	OKEECHOBEE	31	0.14%	\$104,404.50	0.09%
48	ORANGE	1,677	7.71%	\$8,816,512.00	7.99%
49	OSCEOLA	408	1.88%	\$1,840,076.50	1.67%
4 9 50	PALM BEACH	1,039	4.78%	\$5,140,000.50	4.66%
	PASCO				
51 52		414 971	1.90%	\$2,105,731.15 \$4,227,151.96	1.91%
52	PINELLAS	871	4.01%	\$4,237,151.86	3.84%
53	POLK	455	2.09%	\$2,020,028.75	1.83%
54	PUTNAM	29	0.13%	\$119,219.50	0.11%
55	ST. JOHNS	98	0.45%	\$566,190.25	0.51%
56	ST. LUCIE	180	0.83%	\$805,557.51	0.73%
57	SANTA ROSA	37	0.17%	\$161,174.75	0.15%
58	SARASOTA	300	1.38%	\$1,697,281.25	1.54%
59	SEMINOLE	451	2.07%	\$2,416,645.00	2.19%
60	SUMTER	23	0.11%	\$89,014.50	0.08%
61	SUWANNEE	63	0.29%	\$220,501.75	0.20%
62	TAYLOR	00	0.2070	Ψ220,001.10	0.2070
		10	0.060/	ØEO 040 EO	0.050/
63	UNION	12	0.06%	\$52,213.50 \$1,875,037,64	0.05%
64	VOLUSIA	394	1.81%	\$1,875,937.64	1.70%
65	WAKULLA	22	0.10%	\$71,543.75	0.06%
66	WALTON	13	0.06%	\$51,144.75	0.05%
67	WASHINGTON				
72	FAU LAB PBCH				
73	FSU LAB LEON				
76	FAU LAB STL				
83	FSU LAB BRWD				

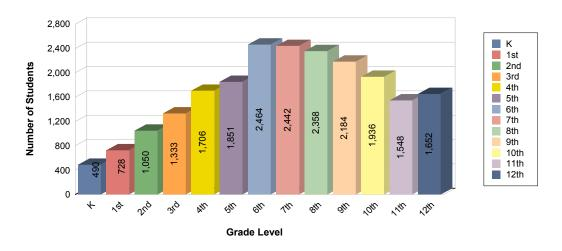
Note: Blanks indicate less than 11 students per district and are not displayed but calculated in total in order to protect student confidentiality.

McKay Student Enrollment by Gender



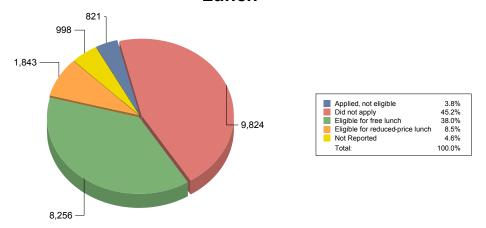
GENDER	<u>STUDENTS</u>	PERCENTAGE	
Male	14,962	68.8%	
Female	6,780	31.2%	
Total:	21,742	100.0%	

McKay Student Enrollment by Grade Level



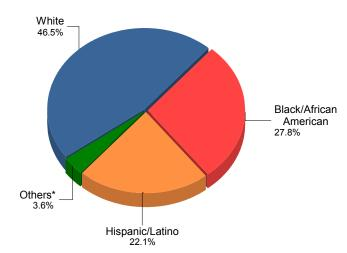
GRADE LEVEL	STUDENTS	PERCENTAGE
K	490	2.3%
1st	728	3.3%
2nd	1,050	4.8%
3rd	1,333	6.1%
4th	1,706	7.8%
5th	1,851	8.5%
6th	2,464	11.3%
7th	2,442	11.2%
8th	2,358	10.8%
9th	2,184	10.0%
10th	1,936	8.9%
11th	1,548	7.1%
12th	1,652	7.6%
Total:	21,742	100.0%

McKay Student Eligiblility for Free & Reduced-Price Lunch



LUNCH PROGRAMS	<u>STUDENTS</u>	<u>PERCENTAGE</u>	
Applied, not eligible	821	3.8%	
Did not apply	9,824	45.2%	
Eligible for free lunch	8,256	38.0%	
Eligible for reduced-price lunch	1,843	8.5%	
Not Reported	998	4.6%	
Total:	21,742	100.0%	

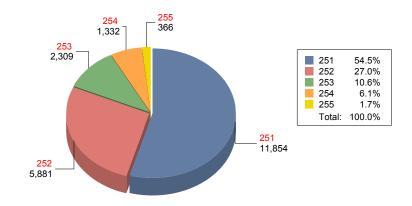
McKay Student Race and Ethnicity



RACE	STUDENTS	<u>PERCENTAGE</u>
White	10,111	46.5%
Black/African American	6,050	27.8%
Hispanic/Latino	4,795	22.1%
Others*	786	3.6%
Total:	21,742	100.0%

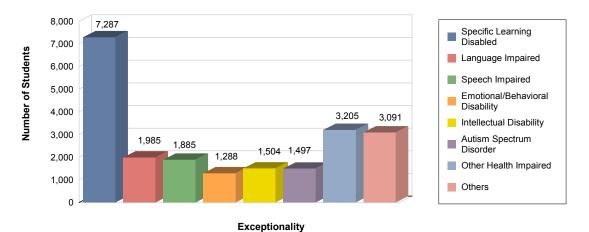
^{*&}quot;Others" include students who are Asian, American Indian or Alaskan Native, Native Hawaiian or Other Pacific Islander, and Multiracial.

McKay Student Enrollment by Matrix of Services



<u>MATRIX</u>	<u>STUDENTS</u>	<u>PERCENTAGE</u>
251	11,854	54.5%
252	5,881	27.0%
253	2,309	10.6%
254	1,332	6.1%
255	366	1.7%
Total:	21.742	100.0%

McKay Student Enrollment by Primary Exceptionality



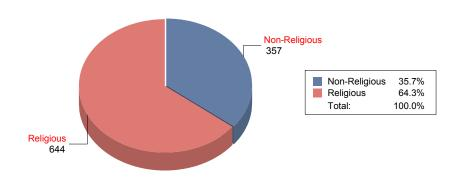
PRIMARY EXCEPTIONALITY	<u>STUDENTS</u>	<u>PERCENTAGE</u>
Specific Learning Disabled	7,287	33.5%
Language Impaired	1,985	9.1%
Speech Impaired	1,885	8.7%
Emotional/Behavioral Disability	1,288	5.9%
Intellectual Disability	1,504	6.9%
Autism Spectrum Disorder	1,497	6.9%
Other Health Impaired	3,205	14.7%
Others	3,091	14.2%
Total:	21,742	100.0%

Private Schools by District Serving McKay Students

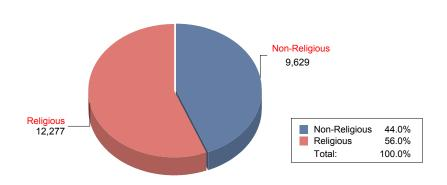
DISTRICT	DISTRICT NAME	SCHOOLS
1	ALACHUA	19
2	BAKER	1
3	BAY	4
4	BRADFORD	5
5 6	BREVARD BROWARD	46 93
8	CHARLOTTE	10
9	CITRUS	5
10	CLAY	13
11	COLLIER	14
12	COLUMBIA	4
13	DADE	151
15	DIXIE	1
16	DUVAL	82
17 20	ESCAMBIA GADSDEN	12 4
21	GILCHRIST	2
23	GULF	1
24	HAMILTON	2
26	HENDRY	_ 1
27	HERNANDO	6
28	HIGHLANDS	4
29	HILLSBOROUGH	57
30	HOLMES	1
31	INDIAN RIVER	5
32	JACKSON JEFFERSON	1 1
33 34	LAFAYETTE	1
35	LAKE	17
36	LEE	24
37	LEON	18
38	LEVY	2
40	MADISON	1
41	MANATEE	13
42	MARION	13
43 45	MARTIN NASSAU	4 4
45 46	OKALOOSA	6
47	OKEECHOBEE	1
48	ORANGE	74
49	OSCEOLA	17
50	PALM BEACH	52
51	PASCO	15
52	PINELLAS	57
53 54	POLK	33
54 55	PUTNAM ST. JOHNS	1 3
56	ST. LUCIE	5 5
57	SANTA ROSA	3
58	SARASOTA	26
59	SEMINOLE	32
60	SUMTER	1
61	SUWANNEE	2
62	TAYLOR	1
63	UNION	1
64 65	VOLUSIA	25
65 66	WAKULLA WALTON	2 1
67	WASHINGTON	1
TOTAL:	59	1,001
. JIAL.		1,001

5

Private Schools by Type Participating in McKay Scholarship Program



McKay Student Enrollment by Type of Private School



Total:	1.001	100.0%	21.906 *	100.0%
Religious	644	64.3%	12,277	56.0%
Non-Religious	357	35.7%	9,629	44.0%
SCHOOL TYPE	<u>SCHOOLS</u>	<u>%</u>	<u>STUDENTS</u>	<u>%</u>

^{*}Indicates that 164 students attended more than one school (Religious and Non-Religious) during the September 2010, November 2010, and February 2011 payment periods.