



Office of Independent Education & Parental Choice

325 West Gaines Street • Suite 522 • Tallahassee, FL • 32399-0400 • 850/245-0502 • www.floridaschoolchoice.org

JOHN M. McKAY

Scholarship Program

JUNE QUARTERLY REPORT 2011

The John M. McKay Scholarships for Students with allows Disabilities Program parents of students with disabilities to choose the best academic environment for their children. Parents have the option of choosing another public school or applying for a scholarship for their child to attend an eligible private school. Over the past few years, thousands of parents have chosen the McKay Scholarship Program for their children's education.

This report contains private school and student statistics for the September 2010, November 2010, February 2011, and April 2011 payment periods of the 2010-2011 school year.

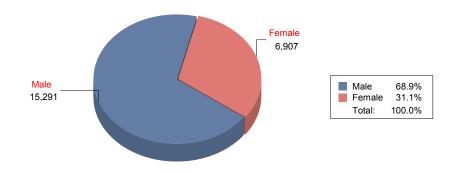
Next quarterly report will be available: September 2011

McKay Scholarship Payment by District

DISTRICT	DISTRICT NAME	STUDENTS	PERCENT	PAYMENT AMOUNT	PERCENT
1	ALACHUA	203	0.91%	\$1,194,742.25	0.80%
2	BAKER	24	0.11%	\$133,553.50	0.09%
3	BAY	155	0.70%	\$1,083,295.25	0.73%
4	BRADFORD	56	0.25%	\$327,134.12	0.22%
5	BREVARD	1,078	4.86%	\$6,643,980.88	4.47%
6	BROWARD	2,637	11.88%	\$18,330,768.24	12.34%
7	CALHOUN	2,007	11.0070	Ψ10,000,100.21	12.0170
8	CHARLOTTE	74	0.33%	\$385,204.25	0.26%
9		40		\$193,351.25	
	CITRUS		0.18%	. ,	0.13%
10	CLAY	320	1.44%	\$1,904,261.30	1.28%
11	COLLIER	155	0.70%	\$1,259,369.25	0.85%
12	COLUMBIA	160	0.72%	\$934,027.75	0.63%
13	DADE	4,245	19.12%	\$31,813,211.16	21.41%
14	DESOTO				
15	DIXIE	54	0.24%	\$307,056.25	0.21%
16	DUVAL	2,811	12.66%	\$18,301,369.42	12.32%
17	ESCAMBIA	247	1.11%	\$1,378,841.47	0.93%
18	FLAGLER	17	0.08%	\$112,585.00	0.08%
19	FRANKLIN			, ,	
20	GADSDEN	78	0.35%	\$372,074.75	0.25%
21	GILCHRIST	39	0.18%	\$372,074.75 \$224,944.75	0.25%
22		38	U. 1070	φ ∠∠4,944. / θ	0.15%
	GLADES				
23	GULF		0.0527	*	0.0.0.
24	HAMILTON	12	0.05%	\$57,422.50	0.04%
25	HARDEE				
26	HENDRY	13	0.06%	\$66,044.00	0.04%
27	HERNANDO	89	0.40%	\$519,251.57	0.35%
28	HIGHLANDS	53	0.24%	\$269,985.79	0.18%
29	HILLSBOROUGH	946	4.26%	\$6,290,702.63	4.23%
31	INDIAN RIVER	58	0.26%	\$307,012.00	0.21%
32	JACKSON	21	0.09%	\$103,092.00	0.07%
33	JEFFERSON	21	0.0370	Ψ103,032.00	0.07 /0
33 34					
	LAFAYETTE	000	0.040/	#4 000 070 00	0.700/
35	LAKE	203	0.91%	\$1,068,872.00	0.72%
36	LEE	348	1.57%	\$2,474,446.03	1.67%
37	LEON	307	1.38%	\$1,986,381.10	1.34%
38	LEVY	86	0.39%	\$438,662.63	0.30%
39	LIBERTY				
40	MADISON	12	0.05%	\$56,340.50	0.04%
41	MANATEE	389	1.75%	\$2,894,115.29	1.95%
42	MARION	184	0.83%	\$1,007,176.50	0.68%
43	MARTIN	66	0.30%	\$392,336.50	0.26%
44	MONROE	00	0.5070	ψ392,330.30	0.2070
		00	0.070/	\$220.04F.40	0.000/
45	NASSAU	60	0.27%	\$320,215.10	0.22%
46	OKALOOSA	221	1.00%	\$1,548,561.75	1.04%
47	OKEECHOBEE	31	0.14%	\$141,253.50	0.10%
48	ORANGE	1,705	7.68%	\$11,838,106.00	7.97%
49	OSCEOLA	419	1.89%	\$2,471,090.12	1.66%
50	PALM BEACH	1,065	4.80%	\$6,885,829.00	4.63%
51	PASCO	432	1.95%	\$2,858,888.36	1.92%
52	PINELLAS	888	4.00%	\$5,690,020.27	3.83%
53	POLK	463	2.09%	\$2,715,664.25	1.83%
54	PUTNAM	30	0.14%	\$156,632.50	0.11%
		99			
55 50	ST. JOHNS		0.45%	\$761,334.50	0.51%
56	ST. LUCIE	183	0.82%	\$1,080,191.90	0.73%
57	SANTA ROSA	40	0.18%	\$222,043.75	0.15%
58	SARASOTA	314	1.41%	\$2,283,600.50	1.54%
59	SEMINOLE	462	2.08%	\$3,226,308.75	2.17%
60	SUMTER	26	0.12%	\$125,882.50	0.08%
61	SUWANNEE	63	0.28%	\$292,434.25	0.20%
62	TAYLOR			· · · · ·	
63	UNION	12	0.05%	\$69,529.75	0.05%
64	VOLUSIA	406	1.83%	\$2,540,534.14	1.71%
65	WAKULLA	25	0.11%	\$99,900.50	0.07%
66	WALTON	13	0.06%	\$69,208.75	0.05%
67	WASHINGTON				
72	FAU LAB SCHLS				
73	FSU LAB SCHLS				
	68	22,198	100.00%	\$148,566,367.77	100.00%

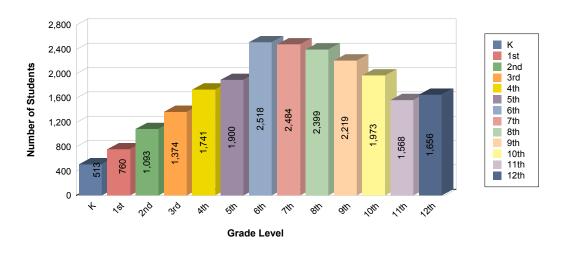
Note: Blanks indicate less than 11 students per district and are not displayed but calculated in total in order to protect student confidentiality.

McKay Student Enrollment by Gender



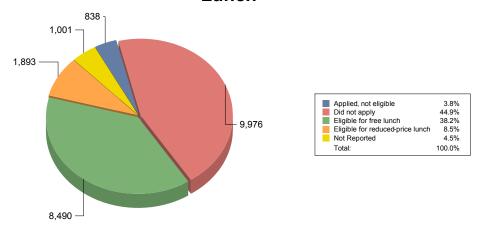
GENDER	<u>STUDENTS</u>	PERCENTAGE
Male	15,291	68.9%
Female	6,907	31.1%
Total:	22,198	100.0%

McKay Student Enrollment by Grade Level



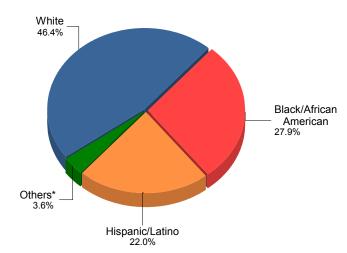
GRADE LEVEL	<u>STUDENTS</u>	PERCENTAGE
K	513	2.3%
1st	760	3.4%
2nd	1,093	4.9%
3rd	1,374	6.2%
4th	1,741	7.8%
5th	1,900	8.6%
6th	2,518	11.3%
7th	2,484	11.2%
8th	2,399	10.8%
9th	2,219	10.0%
10th	1,973	8.9%
11th	1,568	7.1%
12th	1,656	7.5%
Total:	22,198	100.0%

McKay Student Eligiblility for Free & Reduced-Price Lunch



LUNCH PROGRAMS	<u>STUDENTS</u>	<u>PERCENTAGE</u>
Applied, not eligible	838	3.8%
Did not apply	9,976	44.9%
Eligible for free lunch	8,490	38.2%
Eligible for reduced-price lunch	1,893	8.5%
Not Reported	1,001	4.5%
Total:	22,198	100.0%

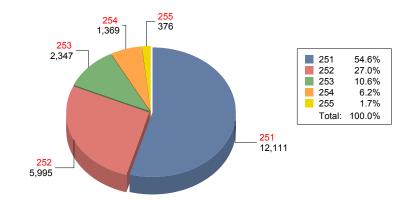
McKay Student Race and Ethnicity



RACE	STUDENTS	<u>PERCENTAGE</u>
White	10,306	46.4%
Black/African American	6,193	27.9%
Hispanic/Latino	4,892	22.0%
Others*	807	3.6%
Total:	22,198	100.0%

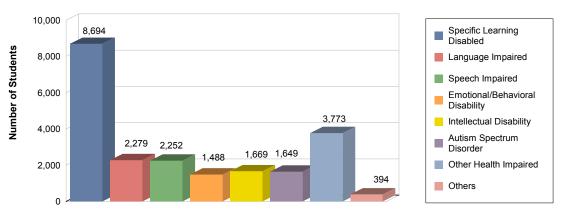
^{*&}quot;Others" include students who are Asian, American Indian or Alaskan Native, Native Hawaiian or Other Pacific Islander, and Multiracial.

McKay Student Enrollment by Matrix of Services



<u>MATRIX</u>	<u>STUDENTS</u>	<u>PERCENTAGE</u>
251	12,111	54.6%
252	5,995	27.0%
253	2,347	10.6%
254	1,369	6.2%
255	376	1.7%
Total:	22,198	100.0%

McKay Student Enrollment by Primary Exceptionality



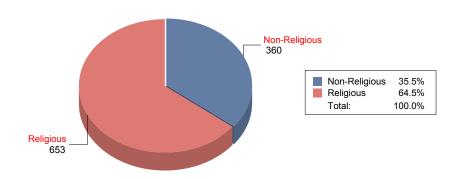
Exceptionality

PRIMARY EXCEPTIONALITY	<u>STUDENTS</u>	<u>PERCENTAGE</u>
Specific Learning Disabled	8,694	39.2%
Language Impaired	2,279	10.3%
Speech Impaired	2,252	10.1%
Emotional/Behavioral Disability	1,488	6.7%
Intellectual Disability	1,669	7.5%
Autism Spectrum Disorder	1,649	7.4%
Other Health Impaired	3,773	17.0%
Others	394	1.8%
Total:	22,198	100.0%

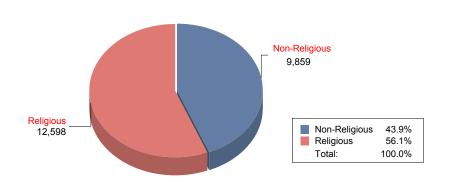
Private Schools by District Serving McKay Students

DISTRICT	DISTRICT NAME	schools
1	ALACHUA	20
2	BAKER	1
3	BAY	4
4	BRADFORD	5
5	BREVARD	46
6	BROWARD	93
8	CHARLOTTE	10
9	CITRUS	5
10	CLAY	14
11	COLLIER	14
12	COLUMBIA	4
13	DADE	151
15 16	DIXIE	1
16 17	DUVAL ESCAMBIA	82 12
20	GADSDEN	4
21	GILCHRIST	2
23	GULF	1
24	HAMILTON	3
26	HENDRY	1
27	HERNANDO	6
28	HIGHLANDS	4
29	HILLSBOROUGH	57
30	HOLMES	1
31	INDIAN RIVER	5
32	JACKSON	1
33	JEFFERSON	1
34	LAFAYETTE	1
35	LAKE	17
36	LEE	26
37	LEON	18
38	LEVY	2
40	MADISON	1
41	MANATEE	14
42	MARION	13
43	MARTIN	4
45	NASSAU	4
46	OKALOOSA	7
47	OKEECHOBEE	1
48	ORANGE	76
49	OSCEOLA	17
50 51	PALM BEACH	52
51 52	PASCO	15 59
52 53	PINELLAS POLK	58 33
53 54	PUTNAM	33 1
5 4 55	ST. JOHNS	3
56	ST. LUCIE	5
57	SANTA ROSA	3
58	SARASOTA	26
59	SEMINOLE	32
60	SUMTER	1
61	SUWANNEE	2
62	TAYLOR	1
63	UNION	1
64	VOLUSIA	27
65	WAKULLA	2
66	WALTON	1
67	WASHINGTON	1
TOTAL:	59	1,013

Private Schools by Type Participating in McKay Scholarship Program



McKay Student Enrollment by Type of Private School



Total:	1 013	100.0%	22 457 *	100.0%
Religious	653	64.5%	12,598	56.1%
Non-Religious	360	35.5%	9,859	43.9%
SCHOOL TYPE	<u>SCHOOLS</u>	<u>%</u>	<u>STUDENTS</u>	<u>%</u>

^{*}Indicates that 259 students attended more than one school (Religious and Non-Religious) during the 2010-11 school year.