



Office of Independent Education & Parental Choice

325 West Gaines Street • Suite 522 • Tallahassee, FL • 32399-0400 • 850/245-0502 • www.floridaschoolchoice.org

JOHN M. McKAY

Scholarship Program

FEBRUARY QUARTERLY REPORT 2012

The John M. McKay Scholarships for Students with Disabilities allows Program parents of students with disabilities to choose the best academic environment for their children. This program provides eligible students opportunity to attend a participating private school or transfer to another public school. Eligible students include students who have been issued an Individualized Education Plan (IEP) or a 504 Accommodation Plan that is effective for more than 6 months.

This report contains private school and student statistics for the September 2011, November 2011, and February 2012 payment periods of the 2011-2012 school year.

Next quarterly report will be available: June 2012

McKay Scholarship Payment for Students with IEPs and 504 Plans

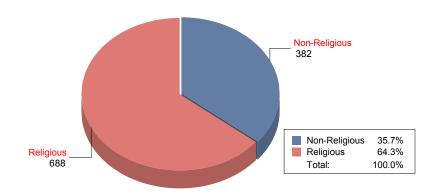
DISTRICT	DISTRICT NAME	STUDENTS	PERCENT	PAYMENT AMOUNT	PERCENT
1	ALACHUA	213	0.90%	\$859,287.25	0.76%
2	BAKER	30	0.13%	\$115,784.25	0.10%
3	BAY	157	0.66%	\$725,180.50	0.64%
4	BRADFORD	56	0.24%	\$231,105.25	0.21%
5	BREVARD	1,116	4.73%	\$4,958,999.86	4.40%
6	BROWARD	2,608	11.04%	\$13,061,389.86	11.60%
7	CALHOUN				
8	CHARLOTTE	89	0.38%	\$319,750.25	0.28%
9	CITRUS	46	0.19%	\$160,152.25	0.14%
10	CLAY	342	1.45%	\$1,397,338.29	1.24%
11	COLLIER	154	0.65%	\$893,443.00	0.79%
12	COLUMBIA	166	0.70%	\$672,220.75	0.60%
13	DADE			\$24,437,118.12	
		4,444	18.82%		21.70%
14	DESOTO	29	0.12%	\$109,348.75	0.10%
15	DIXIE	63	0.27%	\$224,260.00	0.20%
16	DUVAL	2,929	12.40%	\$13,369,711.21	11.87%
17	ESCAMBIA	254	1.08%	\$1,006,983.51	0.89%
18	FLAGLER	22	0.09%	\$104,187.75	0.09%
19	FRANKLIN				
20	GADSDEN	66	0.28%	\$232,455.50	0.21%
21	GILCHRIST	38	0.16%	\$152,097.00	0.14%
22	GLADES				
23	GULF	13	0.06%	\$87,194.00	0.08%
24	HAMILTON	17	0.07%	\$54,041.00	0.05%
25	HARDEE	18	0.08%	\$62,697.82	0.06%
26	HENDRY	12	0.05%	\$40,797.75	0.04%
27	HERNANDO	124	0.53%	\$519,849.00	0.46%
28	HIGHLANDS	53	0.22%	\$191,106.25	0.40%
26 29					
	HILLSBOROUGH	1,082	4.58%	\$5,025,444.56	4.46%
31	INDIAN RIVER	62	0.26%	\$232,551.25	0.21%
32	JACKSON	16	0.07%	\$59,073.75	0.05%
33	JEFFERSON				
34	LAFAYETTE				
35	LAKE	233	0.99%	\$848,017.25	0.75%
36	LEE	367	1.55%	\$1,913,882.26	1.70%
37	LEON	332	1.41%	\$1,579,090.92	1.40%
38	LEVY	88	0.37%	\$305,346.75	0.27%
39	LIBERTY				
40	MADISON	14	0.06%	\$53,510.00	0.05%
41	MANATEE	398	1.69%	\$2,196,811.50	1.95%
42	MARION	226	0.96%	\$865,623.50	0.77%
43	MARTIN	87	0.37%	\$408,637.75	0.36%
44	MONROE	01	0.01 /0	Ψ-00,007.70	0.0070
4 4 45	NASSAU	73	0.31%	\$287,729.32	0.26%
46 47	OKALOOSA	245	1.04%	\$1,198,872.75	1.06%
47	OKEECHOBEE	32	0.14%	\$113,798.75	0.10%
48	ORANGE	1,822	7.72%	\$8,978,461.25	7.97%
49	OSCEOLA	475	2.01%	\$1,947,469.75	1.73%
50	PALM BEACH	1,177	4.98%	\$5,397,526.93	4.79%
51	PASCO	507	2.15%	\$2,306,173.36	2.05%
52	PINELLAS	942	3.99%	\$4,181,230.25	3.71%
53	POLK	555	2.35%	\$2,283,987.50	2.03%
54	PUTNAM	29	0.12%	\$120,558.50	0.11%
55	ST. JOHNS	121	0.51%	\$644,956.63	0.57%
56	ST. LUCIE	178	0.75%	\$735,994.25	0.65%
57	SANTA ROSA	46	0.19%	\$178,505.00	0.16%
58	SARASOTA	338	1.43%	\$1,752,778.25	1.56%
59		494	2.09%		
	SEMINOLE			\$2,464,243.50	2.19%
60	SUMTER	22	0.09%	\$77,555.25	0.07%
61	SUWANNEE	67	0.28%	\$195,681.75	0.17%
62	TAYLOR				
63	UNION				
64	VOLUSIA	432	1.83%	\$1,909,254.50	1.70%
65	WAKULLA	23	0.10%	\$68,224.00	0.06%
66	WALTON	17	0.07%	\$74,543.00	0.07%
67	WASHINGTON				
72	FAU LAB SCH				
12					
73	FSU LAB SCH				

Note: Blanks indicate less than 11 students per district and are not displayed but calculated in total in order to protect student confidentiality.

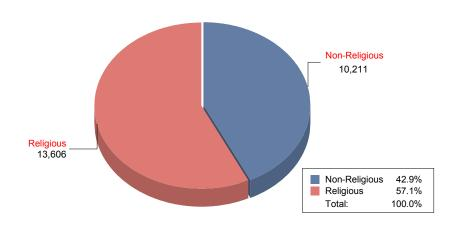
Private Schools by District Serving McKay Students

DISTRICT	DISTRICT NAME	SCHOOLS
1	ALACHUA	18
2	BAKER	2
3	BAY	4
4	BRADFORD	5
5	BREVARD	49
6	BROWARD	96
8	CHARLOTTE	9
9	CITRUS	4
10	CLAY	14
11	COLLIER	12
12	COLUMBIA	4
13	DADE	160
14	DESOTO	1
15	DIXIE	1
16	DUVAL	84
17	ESCAMBIA	15
20	GADSDEN	4
21	GILCHRIST	2
22		1
23	GLADES	1
	GULF	2
24	HAMILTON	
25	HARDEE	1
26	HENDRY	2
27	HERNANDO	9
28	HIGHLANDS	6
29	HILLSBOROUGH	60
31	INDIAN RIVER	6
32	JACKSON	1
33	JEFFERSON	1
34	LAFAYETTE	1
35	LAKE	18
36	LEE	27
37	LEON	20
38	LEVY	3
40	MADISON	1
41	MANATEE	15
42	MARION	16
43	MARTIN	4
45	NASSAU	4
46	OKALOOSA	6
47	OKEECHOBEE	2
48	ORANGE	79
49	OSCEOLA	21
50	PALM BEACH	52
51	PASCO	20
52	PINELLAS	64
53	POLK	32
54	PUTNAM	1
55	ST. JOHNS	4
56	ST. LUCIE	6
57	SANTA ROSA	4
58	SARASOTA	26
59	SEMINOLE	32
60	SUMTER	2
61	SUWANNEE	2
62	TAYLOR	1
63	UNION	1
64	VOLUSIA	27
65	WAKULLA	2
66	WALTON	2
67	WASHINGTON	1
TOTAL:	61	1,070
IOIAL.	01	1,070

Private Schools by Type Participating in McKay Scholarship Program



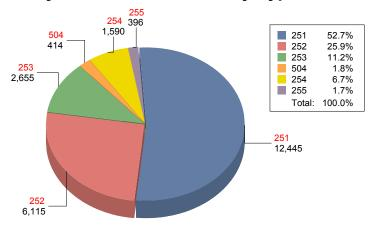
McKay Student Enrollment by Type of Private School



Total:	1.070	100.0%	23.817 *	100.0%
Religious	688	64.3%	13,606	57.1%
Non-Religious	382	35.7%	10,211	42.9%
SCHOOL TYPE	SCHOOLS	<u>%</u>	<u>STUDENTS</u>	<u>%</u>

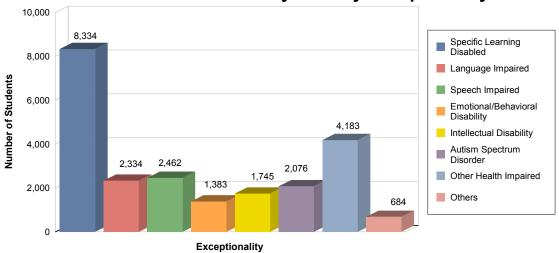
^{*}Indicates that 202 students attended more than one school (Religious and Non-Religious) during the September 2011, November 2011, and February 2012 payment periods.

McKay Student Enrollment by Type



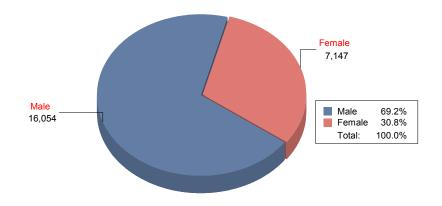
<u>TYPE</u>	<u>STUDENTS</u>	<u>PERCENTAGE</u>
251	12,445	52.7%
252	6,115	25.9%
253	2,655	11.2%
504	414	1.8%
254	1,590	6.7%
255	396	1.7%
Total:	23,615	100.0%

IEP Student Enrollment by Primary Exceptionality



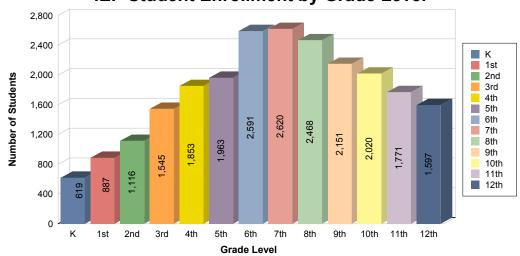
PRIMARY EXCEPTIONALITY	<u>STUDENTS</u>	PERCENTAGE
Specific Learning Disabled	8,334	35.9%
Language Impaired	2,334	10.1%
Speech Impaired	2,462	10.6%
Emotional/Behavioral Disability	1,383	6.0%
Intellectual Disability	1,745	7.5%
Autism Spectrum Disorder	2,076	8.9%
Other Health Impaired	4,183	18.0%
Others	684	2.9%
Total:	23,201	100.0%

IEP Student Enrollment by Gender



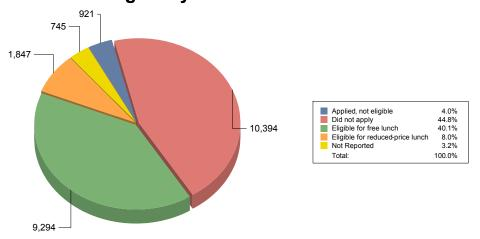
<u>GENDER</u>	<u>STUDENTS</u>	PERCENTAGE
Male	16,054	69.2%
Female	7,147	30.8%
Total:	23,201	100.0%

IEP Student Enrollment by Grade Level



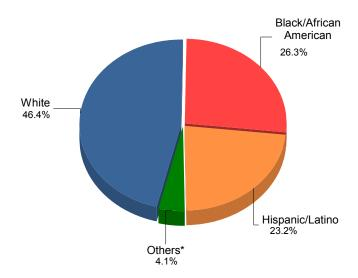
GRADE LEVEL	<u>STUDENTS</u>	PERCENTAGE
K	619	2.7%
1st	887	3.8%
2nd	1,116	4.8%
3rd	1,545	6.7%
4th	1,853	8.0%
5th	1,963	8.5%
6th	2,591	11.2%
7th	2,620	11.3%
8th	2,468	10.6%
9th	2,151	9.3%
10th	2,020	8.7%
11th	1,771	7.6%
12th	1,597	6.9%
Total:	23,201	100.0%

IEP Student Eligiblility for Free/Reduced-Price Lunch



LUNCH PROGRAMS	<u>STUDENTS</u>	<u>PERCENTAGE</u>
Applied, not eligible	921	4.0%
Did not apply	10,394	44.8%
Eligible for free lunch	9,294	40.1%
Eligible for reduced-price lunch	1,847	8.0%
Not Reported	745	3.2%
Total:	23,201	100.0%

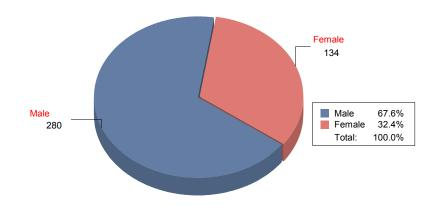
IEP Student Race/Ethnicity



RACE	STUDENTS	<u>PERCENTAGE</u>
White	10,760	46.4%
Black/African American	6,096	26.3%
Hispanic/Latino	5,388	23.2%
Others*	957	4.1%
Total:	23,201	100.0%

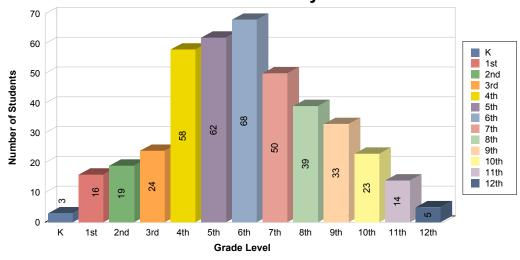
^{*&}quot;Others" include students who are American Indian or Alaskan Native, Asian, Native Hawaiian or Other Pacific Islander, Multiracial, and Race Not Reported.

504 Student Enrollment by Gender



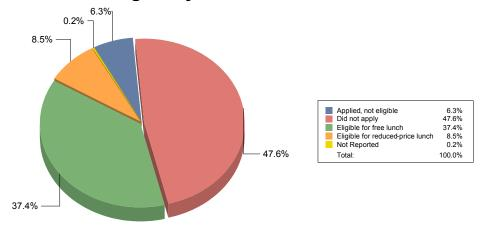
GENDER	<u>STUDENTS</u>	PERCENTAGE
Male	280	67.6%
Female	134	32.4%
Total:	414	100.0%

504 Student Enrollment by Grade Level



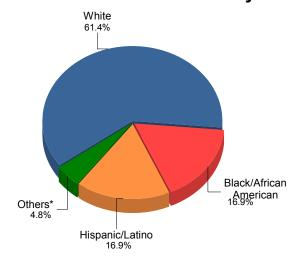
GRADE LEVEL	<u>STUDENTS</u>	<u>PERCENTAGE</u>
K	3	0.7%
1st	16	3.9%
2nd	19	4.6%
3rd	24	5.8%
4th	58	14.0%
5th	62	15.0%
6th	68	16.4%
7th	50	12.1%
8th	39	9.4%
9th	33	8.0%
10th	23	5.6%
11th	14	3.4%
12th	5	1.2%
Total:	414	100.0%

504 Student Eligiblility for Free/Reduced-Price Lunch



LUNCH PROGRAMS	<u>STUDENTS</u>	<u>PERCENTAGE</u>
Applied, not eligible	26	6.3%
Did not apply	197	47.6%
Eligible for free lunch	155	37.4%
Eligible for reduced-price lunch	35	8.5%
Not Reported	1	0.2%
Total:	414	100.0%

504 Student Race/Ethnicity



RACE	STUDENTS	<u>PERCENTAGE</u>
White	254	61.4%
Black/African American	70	16.9%
Hispanic/Latino	70	16.9%
Others*	20	4.8%
Total:	414	100.0%

^{*&}quot;Others" include students who are Asian, American Indian or Alaskan Native, Native Hawaiian or Other Pacific Islander, and Multiracial.

Private Schools by District Serving 504 Students

DISTRICT	DISTRICT NAME	SCHOOLS
1	ALACHUA	6
4	BRADFORD	1
5	BREVARD	9
6	BROWARD	3
8	CHARLOTTE	1
9	CITRUS	2
10	CLAY	5
11	COLLIER	1
13	DADE	8
15	DIXIE	1
16	DUVAL	30
17	ESCAMBIA	2
20	GADSDEN	1
21	GILCHRIST	2
25	HARDEE	1
26	HENDRY	1
27	HERNANDO	1
28	HIGHLANDS	1
29	HILLSBOROUGH	24
31	INDIAN RIVER	2
35	LAKE	4
36	LEE	3
37	LEON	3
38	LEVY	2
41	MANATEE	3
42	MARION	3
43	MARTIN	2
45	NASSAU	1
46	OKALOOSA	3
48	ORANGE	16
49	OSCEOLA	9
50	PALM BEACH	19
51	PASCO	9
52	PINELLAS	26
53	POLK	15
54	PUTNAM	1
55	ST. JOHNS	1
56	ST. LUCIE	2
58	SARASOTA	4
59	SEMINOLE	6
61	SUWANNEE	2
64	VOLUSIA	7
TOTAL:	42	243