

Office of Independent Education and Parental Choice | Phone: (850) 245-0502 | www.floridaschoolchoice.org | Toll-free Hotline: (800) 447-1636

## JOHN M. McKAY

#### **Scholarship Program**

#### SEPTEMBER 2012 QUARTERLY REPORT

The John M. McKay Scholarships for Students with allows Disabilities students Program parents of with disabilities to choose the best academic environment for their children. This program provides eligible students opportunity to attend a participating private school or transfer to another public school. Eligible students include students who have been issued an Individualized Education Plan (IEP) or a 504 Accommodation Plan that is effective for more than 6 months.

This report contains private school and student statistics for the September 2012 payment period of the 2012-2013 school year.

Next quarterly report will be available: November 2012

#### McKay Scholarship Payment for Students with IEPs and 504 Plans

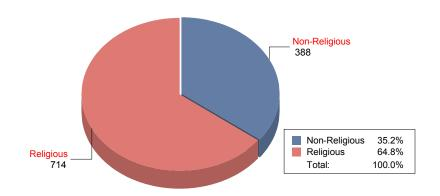
1 2 3 4 5 6 8 9 10 11 12 13 14 15 16 17 18 19 20 21 22 23 24 25 26 27 28 29 31 32 33 34 35 36 37 38 39 40 41 42 43 44 45 46 47 48 49 50 51 52 53 54	ALACHUA BAKER BAY BRADFORD BREVARD BROWARD CHARLOTTE CITRUS CLAY COLLIER COLUMBIA DADE DESOTO DIXIE DUVAL ESCAMBIA FLAGLER FRANKLIN GADSDEN GILCHRIST GLADES GULF HAMILTON HARDEE HENDRY HERNANDO HIGHLANDS HILLSBOROUGH INDIAN RIVER JACKSON JEFFERSON LAFAYETTE LAKE LEE LEON	215 30 154 52 1,119 2,228 98 55 356 149 152 4,266 31 63 2,793 237 30 63 42 12 12 21 24 143 28 1,152 50 12	0.93% 0.13% 0.67% 0.23% 4.86% 9.68% 0.43% 0.24% 1.55% 0.65% 0.66% 18.54% 0.13% 0.27% 12.14% 1.03% 0.13% 0.27% 0.18% 0.05% 0.05% 0.09% 0.10% 0.62% 0.12% 5.01% 0.22% 0.05%	\$312,998.75 \$45,047.25 \$266,543.00 \$70,823.50 \$1,805,181.62 \$4,123,926.75 \$141,868.75 \$72,261.25 \$535,595.96 \$307,111.75 \$233,442.25 \$8,576,341.34 \$42,053.25 \$91,836.50 \$4,523,100.12 \$358,258.58 \$51,735.50 \$79,861.00 \$59,088.00 \$29,377.75 \$13,749.00 \$29,166.74 \$31,576.00 \$239,752.62 \$37,849.00 \$1,927,660.82 \$63,298.00 \$16,362.50	0.79% 0.11% 0.67% 0.18% 4.55% 10.39% 0.36% 0.18% 1.35% 0.77% 0.59% 21.60% 0.11% 0.23% 11.39% 0.90% 0.13% 0.20% 0.15% 0.07% 0.03% 0.07% 0.03% 0.07% 0.08% 0.10% 4.86% 0.16% 0.04%
3 4 5 6 8 9 10 11 12 13 14 15 16 17 18 19 20 21 22 23 24 25 26 27 28 29 31 32 33 34 35 36 37 38 39 40 41 42 43 44 45 46 47 48 48 49 49 40 40 40 40 40 40 40 40 40 40 40 40 40	BAY BRADFORD BREVARD BROWARD CHARLOTTE CITRUS CLAY COLLIER COLUMBIA DADE DESOTO DIXIE DUVAL ESCAMBIA FLAGLER FRANKLIN GADSDEN GILCHRIST GLADES GULF HAMILTON HARDEE HENDRY HERNANDO HIGHLANDS HILLSBOROUGH INDIAN RIVER JACKSON JEFFERSON LAFAYETTE LAKE LEE	154 52 1,119 2,228 98 55 356 149 152 4,266 31 63 2,793 237 30 63 42 12 12 12 21 24 143 28 1,152 50 12	0.67% 0.23% 4.86% 9.68% 0.43% 0.24% 1.55% 0.65% 0.66% 18.54% 0.13% 0.27% 12.14% 1.03% 0.13% 0.27% 0.18%  0.05% 0.05% 0.09% 0.10% 0.62% 0.12% 5.01% 0.22% 0.05%	\$266,543.00 \$70,823.50 \$1,805,181.62 \$4,123,926.75 \$141,868.75 \$72,261.25 \$535,595.96 \$307,111.75 \$233,442.25 \$8,576,341.34 \$42,053.25 \$91,836.50 \$4,523,100.12 \$358,258.58 \$51,735.50 \$79,861.00 \$59,088.00 \$29,377.75 \$13,749.00 \$29,166.74 \$31,576.00 \$239,752.62 \$37,849.00 \$1,927,660.82 \$63,298.00 \$16,362.50	0.67% 0.18% 4.55% 10.39% 0.36% 0.18% 1.35% 0.77% 0.59% 21.60% 0.11% 0.23% 11.39% 0.90% 0.13% 0.20% 0.15% 0.07% 0.03% 0.07% 0.08% 0.60% 0.10% 4.86% 0.10%
4 5 6 8 9 10 11 12 13 14 15 16 17 18 19 20 21 22 23 24 25 26 27 28 29 31 32 33 34 35 36 37 38 39 40 41 42 43 44 45 46 47 48 48 49 50 51 51 51 51 51 51 51 51 51 51	BRADFORD BREVARD BROWARD CHARLOTTE CITRUS CLAY COLLIER COLUMBIA DADE DESOTO DIXIE DUVAL ESCAMBIA FLAGLER FRANKLIN GADSDEN GILCHRIST GLADES GULF HAMILTON HARDEE HENDRY HERNANDO HIGHLANDS HILLSBOROUGH INDIAN RIVER JACKSON JEFFERSON LAFAYETTE LAKE LEE	52 1,119 2,228 98 55 356 149 152 4,266 31 63 2,793 237 30 63 42 12 12 21 24 143 28 1,152 50 12	0.23% 4.86% 9.68% 0.43% 0.24% 1.55% 0.65% 0.66% 18.54% 0.13% 0.27% 12.14% 1.03% 0.13%  0.27% 0.18%  0.05% 0.05% 0.09% 0.10% 0.62% 0.12% 5.01% 0.22% 0.05%	\$70,823.50 \$1,805,181.62 \$4,123,926.75 \$141,868.75 \$72,261.25 \$535,595.96 \$307,111.75 \$233,442.25 \$8,576,341.34 \$42,053.25 \$91,836.50 \$4,523,100.12 \$358,258.58 \$51,735.50 \$79,861.00 \$59,088.00 \$29,377.75 \$13,749.00 \$29,166.74 \$31,576.00 \$239,752.62 \$37,849.00 \$1,927,660.82 \$63,298.00 \$16,362.50	0.18% 4.55% 10.39% 0.36% 0.18% 1.35% 0.77% 0.59% 21.60% 0.11% 0.23% 11.39% 0.90% 0.13%  0.20% 0.15%  0.07% 0.03% 0.07% 0.08% 0.10% 4.86% 0.16% 0.04%
5 6 8 9 10 11 12 13 14 15 16 17 18 19 20 21 22 23 24 25 26 27 28 29 31 32 33 34 35 36 37 38 39 40 41 42 43 44 45 46 46 47 48 49 49 40 40 40 40 40 40 40 40 40 40 40 40 40	BREVARD BROWARD CHARLOTTE CITRUS CLAY COLLIER COLUMBIA DADE DESOTO DIXIE DUVAL ESCAMBIA FLAGLER FRANKLIN GADSDEN GILCHRIST GLADES GULF HAMILTON HARDEE HENDRY HERNANDO HIGHLANDS HILLSBOROUGH INDIAN RIVER JACKSON JEFFERSON LAFAYETTE LAKE LEE	1,119 2,228 98 55 356 149 152 4,266 31 63 2,793 237 30 63 42 12 12 12 21 24 143 28 1,152 50 12	4.86% 9.68% 0.43% 0.24% 1.55% 0.65% 0.66% 18.54% 0.13% 0.27% 12.14% 1.03% 0.13% 0.27% 0.18% 0.05% 0.05% 0.05% 0.09% 0.10% 0.62% 0.12% 5.01% 0.22% 0.05%	\$1,805,181.62 \$4,123,926.75 \$141,868.75 \$72,261.25 \$535,595.96 \$307,111.75 \$233,442.25 \$8,576,341.34 \$42,053.25 \$91,836.50 \$4,523,100.12 \$358,258.58 \$51,735.50 \$79,861.00 \$59,088.00 \$29,377.75 \$13,749.00 \$29,166.74 \$31,576.00 \$29,166.74 \$31,576.00 \$1,927,660.82 \$63,298.00 \$16,362.50	4.55% 10.39% 0.36% 0.18% 1.35% 0.77% 0.59% 21.60% 0.11% 0.23% 11.39% 0.90% 0.13%  0.20% 0.15%  0.07% 0.03% 0.07% 0.08% 0.60% 0.10% 4.86% 0.10%
6 8 9 10 11 12 13 14 15 16 17 18 19 20 21 22 23 24 25 26 27 28 29 31 32 33 34 35 36 37 38 39 40 41 42 43 44 45 46 47 48 49 50 50 51 51 52 53 53 54 54 54 54 54 54 54 54 54 54 54 54 54	BROWARD CHARLOTTE CITRUS CLAY COLLIER COLUMBIA DADE DESOTO DIXIE DUVAL ESCAMBIA FLAGLER FRANKLIN GADSDEN GILCHRIST GLADES GULF HAMILTON HARDEE HENDRY HERNANDO HIGHLANDS HILLSBOROUGH INDIAN RIVER JACKSON JEFFERSON LAFAYETTE LAKE LEE	2,228 98 55 356 149 152 4,266 31 63 2,793 237 30 63 42 12 12 12 21 24 143 28 1,152 50 12	9.68% 0.43% 0.24% 1.55% 0.65% 0.66% 18.54% 0.13% 0.27% 12.14% 1.03% 0.13%  0.27% 0.18%  0.05% 0.05% 0.09% 0.10% 0.62% 0.12% 5.01% 0.22% 0.05%	\$4,123,926.75 \$141,868.75 \$72,261.25 \$535,595.96 \$307,111.75 \$233,442.25 \$8,576,341.34 \$42,053.25 \$91,836.50 \$4,523,100.12 \$358,258.58 \$51,735.50 \$79,861.00 \$59,088.00 \$29,377.75 \$13,749.00 \$29,166.74 \$31,576.00 \$239,752.62 \$37,849.00 \$1,927,660.82 \$63,298.00 \$16,362.50	10.39% 0.36% 0.18% 1.35% 0.77% 0.59% 21.60% 0.11% 0.23% 11.39% 0.90% 0.13%  0.20% 0.15%  0.07% 0.03% 0.07% 0.08% 0.60% 0.10% 4.86% 0.16% 0.04%
6 8 9 10 11 12 13 14 15 16 17 18 19 20 21 22 23 24 25 26 27 28 29 31 32 33 34 35 36 37 38 39 40 41 42 43 44 45 46 47 48 49 50 50 51 51 52 53 53 54 55 56 57 57 58 58 59 59 50 50 50 50 50 50 50 50 50 50	CHARLOTTE CITRUS CLAY COLLIER COLUMBIA DADE DESOTO DIXIE DUVAL ESCAMBIA FLAGLER FRANKLIN GADSDEN GILCHRIST GLADES GULF HAMILTON HARDEE HENDRY HERNANDO HIGHLANDS HILLSBOROUGH INDIAN RIVER JACKSON JEFFERSON LAFAYETTE LAKE LEE	98 55 356 149 152 4,266 31 63 2,793 237 30 63 42 12 12 12 21 24 143 28 1,152 50 12	0.43% 0.24% 1.55% 0.65% 0.66% 18.54% 0.13% 0.27% 12.14% 1.03% 0.13%  0.27% 0.18%  0.05% 0.05% 0.09% 0.10% 0.62% 0.12% 5.01% 0.22% 0.05%	\$141,868.75 \$72,261.25 \$535,595.96 \$307,111.75 \$233,442.25 \$8,576,341.34 \$42,053.25 \$91,836.50 \$4,523,100.12 \$358,258.58 \$51,735.50 \$79,861.00 \$59,088.00 \$29,377.75 \$13,749.00 \$29,166.74 \$31,576.00 \$239,752.62 \$37,849.00 \$1,927,660.82 \$63,298.00 \$16,362.50	0.36% 0.18% 1.35% 0.77% 0.59% 21.60% 0.11% 0.23% 1.39% 0.90% 0.13%  0.20% 0.15%  0.07% 0.03% 0.07% 0.08% 0.60% 0.10% 4.86% 0.10% 4.86% 0.16% 0.04%
9 10 11 12 13 14 15 16 17 18 19 20 21 22 23 24 25 26 27 28 29 31 32 33 34 35 36 37 38 39 40 41 42 43 44 45 46 47 48 49 50 51 52 53	CITRUS CLAY COLLIER COLUMBIA DADE DESOTO DIXIE DUVAL ESCAMBIA FLAGLER FRANKLIN GADSDEN GILCHRIST GLADES GULF HAMILTON HARDEE HENDRY HERNANDO HIGHLANDS HILLSBOROUGH INDIAN RIVER JACKSON JEFFERSON LAFAYETTE LAKE LEE	55 356 149 152 4,266 31 63 2,793 237 30 63 42 12 12 12 21 24 143 28 1,152 50 12	0.24% 1.55% 0.65% 0.66% 18.54% 0.13% 0.27% 12.14% 1.03% 0.13% 0.27% 0.18%  0.05% 0.05% 0.09% 0.10% 0.62% 0.12% 5.01% 0.22% 0.05%	\$72,261.25 \$535,595.96 \$307,111.75 \$233,442.25 \$8,576,341.34 \$42,053.25 \$91,836.50 \$4,523,100.12 \$358,258.58 \$51,735.50 \$79,861.00 \$59,088.00 \$29,377.75 \$13,749.00 \$29,166.74 \$31,576.00 \$239,752.62 \$37,849.00 \$1,927,660.82 \$63,298.00 \$16,362.50	0.18% 1.35% 0.77% 0.59% 21.60% 0.11% 0.23% 11.39% 0.90% 0.13% 0.20% 0.15%  0.07% 0.03% 0.07% 0.08% 0.60% 0.10% 4.86% 0.10% 4.86% 0.04%
9 10 11 12 13 14 15 16 17 18 19 20 21 22 23 24 25 26 27 28 29 31 32 33 34 35 36 37 38 39 40 41 42 43 44 45 46 47 48 49 50 51 52 53	CLAY COLLIER COLUMBIA DADE DESOTO DIXIE DUVAL ESCAMBIA FLAGLER FRANKLIN GADSDEN GILCHRIST GLADES GULF HAMILTON HARDEE HENDRY HERNANDO HIGHLANDS HILLSBOROUGH INDIAN RIVER JACKSON JEFFERSON LAFAYETTE LAKE LEE	356 149 152 4,266 31 63 2,793 237 30 63 42 12 12 21 24 143 28 1,152 50 12	1.55% 0.65% 0.66% 18.54% 0.13% 0.27% 12.14% 1.03% 0.13%  0.27% 0.18%  0.05% 0.05% 0.09% 0.10% 0.62% 0.12% 5.01% 0.22% 0.05%	\$72,261.25 \$535,595.96 \$307,111.75 \$233,442.25 \$8,576,341.34 \$42,053.25 \$91,836.50 \$4,523,100.12 \$358,258.58 \$51,735.50 \$79,861.00 \$59,088.00 \$29,377.75 \$13,749.00 \$29,166.74 \$31,576.00 \$239,752.62 \$37,849.00 \$1,927,660.82 \$63,298.00 \$16,362.50	0.18% 1.35% 0.77% 0.59% 21.60% 0.11% 0.23% 11.39% 0.90% 0.13% 0.20% 0.15%  0.07% 0.03% 0.07% 0.08% 0.60% 0.10% 4.86% 0.10% 4.86% 0.04%
10 11 12 13 14 15 16 17 18 19 20 21 22 23 24 25 26 27 28 29 31 32 33 34 35 36 37 38 39 40 41 42 43 44 45 46 47 48 49 50 51 52 53	CLAY COLLIER COLUMBIA DADE DESOTO DIXIE DUVAL ESCAMBIA FLAGLER FRANKLIN GADSDEN GILCHRIST GLADES GULF HAMILTON HARDEE HENDRY HERNANDO HIGHLANDS HILLSBOROUGH INDIAN RIVER JACKSON JEFFERSON LAFAYETTE LAKE LEE	356 149 152 4,266 31 63 2,793 237 30 63 42 12 12 21 24 143 28 1,152 50 12	1.55% 0.65% 0.66% 18.54% 0.13% 0.27% 12.14% 1.03% 0.13%  0.27% 0.18%  0.05% 0.05% 0.09% 0.10% 0.62% 0.12% 5.01% 0.22% 0.05%	\$535,595.96 \$307,111.75 \$233,442.25 \$8,576,341.34 \$42,053.25 \$91,836.50 \$4,523,100.12 \$358,258.58 \$51,735.50 \$79,861.00 \$59,088.00 \$29,377.75 \$13,749.00 \$29,166.74 \$31,576.00 \$29,166.74 \$31,576.00 \$239,752.62 \$37,849.00 \$1,927,660.82 \$63,298.00 \$16,362.50	1.35% 0.77% 0.59% 21.60% 0.11% 0.23% 11.39% 0.90% 0.13%  0.20% 0.15%  0.07% 0.03% 0.07% 0.08% 0.60% 0.10% 4.86% 0.16% 0.04%
11 12 13 14 15 16 17 18 19 20 21 22 23 24 25 26 27 28 29 31 32 33 34 35 36 37 38 39 40 41 42 43 44 45 46 47 48 49 50 51 52 53	COLLIER COLUMBIA DADE DESOTO DIXIE DUVAL ESCAMBIA FLAGLER FRANKLIN GADSDEN GILCHRIST GLADES GULF HAMILTON HARDEE HENDRY HERNANDO HIGHLANDS HILLSBOROUGH INDIAN RIVER JACKSON JEFFERSON LAFAYETTE LAKE LEE	149 152 4,266 31 63 2,793 237 30 63 42 12 12 12 21 24 143 28 1,152 50 12	0.65% 0.66% 18.54% 0.13% 0.27% 12.14% 1.03% 0.13% 0.27% 0.18% 0.05% 0.05% 0.09% 0.10% 0.62% 0.12% 5.01% 0.22% 0.05%	\$307,111.75 \$233,442.25 \$8,576,341.34 \$42,053.25 \$91,836.50 \$4,523,100.12 \$358,258.58 \$51,735.50 \$79,861.00 \$59,088.00 \$29,377.75 \$13,749.00 \$29,166.74 \$31,576.00 \$239,752.62 \$37,849.00 \$1,927,660.82 \$63,298.00 \$16,362.50	0.77% 0.59% 21.60% 0.11% 0.23% 11.39% 0.90% 0.13% 0.20% 0.15% 0.07% 0.03% 0.07% 0.08% 0.60% 0.10% 4.86% 0.16% 0.04%
12 13 14 15 16 17 18 19 20 21 22 23 24 25 26 27 28 29 31 32 33 34 35 36 37 38 39 40 41 42 43 44 45 46 47 48 49 50 51 52 53	COLUMBIA DADE DESOTO DIXIE DUVAL ESCAMBIA FLAGLER FRANKLIN GADSDEN GILCHRIST GLADES GULF HAMILTON HARDEE HENDRY HERNANDO HIGHLANDS HILLSBOROUGH INDIAN RIVER JACKSON JEFFERSON LAFAYETTE LAKE LEE	152 4,266 31 63 2,793 237 30 63 42 12 12 21 24 143 28 1,152 50 12	0.66% 18.54% 0.13% 0.27% 12.14% 1.03% 0.13% 0.13%  0.27% 0.18%  0.05% 0.05% 0.09% 0.10% 0.62% 0.12% 5.01% 0.22% 0.05%	\$233,442.25 \$8,576,341.34 \$42,053.25 \$91,836.50 \$4,523,100.12 \$358,258.58 \$51,735.50 \$79,861.00 \$59,088.00 \$29,377.75 \$13,749.00 \$29,166.74 \$31,576.00 \$239,752.62 \$37,849.00 \$1,927,660.82 \$63,298.00 \$16,362.50	0.59% 21.60% 0.11% 0.23% 11.39% 0.90% 0.13%  0.20% 0.15%  0.07% 0.03% 0.07% 0.08% 0.60% 0.10% 4.86% 0.10% 4.86% 0.04%
13 14 15 16 17 18 19 20 21 22 23 24 25 26 27 28 29 31 32 33 34 35 36 37 38 39 40 41 42 43 44 45 46 47 48 49 50 51 52 53	DADE DESOTO DIXIE DUVAL ESCAMBIA FLAGLER FRANKLIN GADSDEN GILCHRIST GLADES GULF HAMILTON HARDEE HENDRY HERNANDO HIGHLANDS HILLSBOROUGH INDIAN RIVER JACKSON JEFFERSON LAFAYETTE LAKE LEE	4,266 31 63 2,793 237 30 63 42 12 12 21 24 143 28 1,152 50 12	18.54% 0.13% 0.27% 12.14% 1.03% 0.13% 0.13%  0.27% 0.18%  0.05% 0.05% 0.09% 0.10% 0.62% 0.12% 5.01% 0.22% 0.05%	\$8,576,341.34 \$42,053.25 \$91,836.50 \$4,523,100.12 \$358,258.58 \$51,735.50 \$79,861.00 \$59,088.00 \$29,377.75 \$13,749.00 \$29,166.74 \$31,576.00 \$239,752.62 \$37,849.00 \$1,927,660.82 \$63,298.00 \$16,362.50	21.60% 0.11% 0.23% 11.39% 0.90% 0.13% 0.20% 0.15% 0.07% 0.03% 0.07% 0.08% 0.60% 0.10% 4.86% 0.16% 0.04%
14 15 16 17 18 19 20 21 22 23 24 25 26 27 28 29 31 32 33 34 35 36 37 38 39 40 41 42 43 44 45 46 47 48 49 50 51 52 53	DESOTO DIXIE DUVAL ESCAMBIA FLAGLER FRANKLIN GADSDEN GILCHRIST GLADES GULF HAMILTON HARDEE HENDRY HERNANDO HIGHLANDS HILLSBOROUGH INDIAN RIVER JACKSON JEFFERSON LAFAYETTE LAKE LEE	31 63 2,793 237 30 63 42 12 12 21 24 143 28 1,152 50 12	0.13% 0.27% 12.14% 1.03% 0.13% 0.27% 0.18% 0.05% 0.05% 0.09% 0.10% 0.62% 0.12% 5.01% 0.22% 0.05%	\$42,053.25 \$91,836.50 \$4,523,100.12 \$358,258.58 \$51,735.50 \$79,861.00 \$59,088.00 \$29,377.75 \$13,749.00 \$29,166.74 \$31,576.00 \$239,752.62 \$37,849.00 \$1,927,660.82 \$63,298.00 \$16,362.50	0.11% 0.23% 11.39% 0.90% 0.13%  0.20% 0.15%  0.07% 0.03% 0.07% 0.08% 0.60% 0.10% 4.86% 0.16% 0.04%
15 16 17 18 19 20 21 22 23 24 25 26 27 28 29 31 32 33 34 35 36 37 38 39 40 41 42 43 44 45 46 47 48 49 50 51 52 53	DIXIE DUVAL ESCAMBIA FLAGLER FRANKLIN GADSDEN GILCHRIST GLADES GULF HAMILTON HARDEE HENDRY HERNANDO HIGHLANDS HILLSBOROUGH INDIAN RIVER JACKSON JEFFERSON LAFAYETTE LAKE LEE	63 2,793 237 30 63 42 12 12 21 24 143 28 1,152 50 12	0.27% 12.14% 1.03% 0.13% 0.27% 0.18%  0.05% 0.05% 0.09% 0.10% 0.62% 0.12% 5.01% 0.22% 0.05%	\$91,836.50 \$4,523,100.12 \$358,258.58 \$51,735.50 \$79,861.00 \$59,088.00 \$29,377.75 \$13,749.00 \$29,166.74 \$31,576.00 \$239,752.62 \$37,849.00 \$1,927,660.82 \$63,298.00 \$16,362.50	0.23% 11.39% 0.90% 0.13% 0.20% 0.15% 0.07% 0.03% 0.07% 0.08% 0.60% 0.10% 4.86% 0.16% 0.04%
16 17 18 19 20 21 22 23 24 25 26 27 28 29 31 32 33 34 35 36 37 38 39 40 41 42 43 44 45 46 47 48 49 50 51 52 53	DUVAL ESCAMBIA FLAGLER FRANKLIN GADSDEN GILCHRIST GLADES GULF HAMILTON HARDEE HENDRY HERNANDO HIGHLANDS HILLSBOROUGH INDIAN RIVER JACKSON JEFFERSON LAFAYETTE LAKE LEE	2,793 237 30 63 42 12 12 21 24 143 28 1,152 50 12	12.14% 1.03% 0.13% 0.27% 0.18%  0.05% 0.05% 0.09% 0.10% 0.62% 0.12% 5.01% 0.22% 0.05%	\$4,523,100.12 \$358,258.58 \$51,735.50 \$79,861.00 \$59,088.00 \$29,377.75 \$13,749.00 \$29,166.74 \$31,576.00 \$239,752.62 \$37,849.00 \$1,927,660.82 \$63,298.00 \$16,362.50	11.39% 0.90% 0.13% 0.20% 0.15% 0.07% 0.03% 0.07% 0.08% 0.60% 0.10% 4.86% 0.16% 0.04%
17 18 19 20 21 22 23 24 25 26 27 28 29 31 32 33 34 35 36 37 38 39 40 41 42 43 44 45 46 47 48 49 50 51 52 53	ESCAMBIA FLAGLER FRANKLIN GADSDEN GILCHRIST GLADES GULF HAMILTON HARDEE HENDRY HERNANDO HIGHLANDS HILLSBOROUGH INDIAN RIVER JACKSON JEFFERSON LAFAYETTE LAKE LEE	237 30 63 42 12 12 21 24 143 28 1,152 50 12	1.03% 0.13% 0.27% 0.18% 0.05% 0.05% 0.10% 0.62% 0.12% 5.01% 0.22% 0.05%	\$358,258.58 \$51,735.50 \$79,861.00 \$59,088.00 \$29,377.75 \$13,749.00 \$29,166.74 \$31,576.00 \$239,752.62 \$37,849.00 \$1,927,660.82 \$63,298.00 \$16,362.50	0.90% 0.13% 0.20% 0.15% 0.07% 0.03% 0.07% 0.08% 0.60% 0.10% 4.86% 0.16% 0.04%
18 19 20 21 22 23 24 25 26 27 28 29 31 32 33 34 35 36 37 38 39 40 41 42 43 44 45 46 47 48 49 50 51 52 53	FLAGLER FRANKLIN GADSDEN GILCHRIST GLADES GULF HAMILTON HARDEE HENDRY HERNANDO HIGHLANDS HILLSBOROUGH INDIAN RIVER JACKSON JEFFERSON LAFAYETTE LAKE LEE	30 63 42 12 12 21 24 143 28 1,152 50 12	0.13% 0.27% 0.18% 0.05% 0.05% 0.09% 0.10% 0.62% 0.12% 5.01% 0.22% 0.05%	\$51,735.50 \$79,861.00 \$59,088.00 \$29,377.75 \$13,749.00 \$29,166.74 \$31,576.00 \$239,752.62 \$37,849.00 \$1,927,660.82 \$63,298.00 \$16,362.50	0.13% 0.20% 0.15% 0.07% 0.03% 0.07% 0.08% 0.60% 0.10% 4.86% 0.16% 0.04%
19 20 21 22 23 24 25 26 27 28 29 31 32 33 34 35 36 37 38 39 40 41 42 43 44 45 46 47 48 49 50 51 52 53	FRANKLIN GADSDEN GILCHRIST GLADES GULF HAMILTON HARDEE HENDRY HERNANDO HIGHLANDS HILLSBOROUGH INDIAN RIVER JACKSON JEFFERSON LAFAYETTE LAKE LEE	63 42 12 12 21 24 143 28 1,152 50 12	0.27% 0.18% 0.05% 0.05% 0.09% 0.10% 0.62% 0.12% 5.01% 0.22% 0.05%	\$79,861.00 \$59,088.00 \$29,377.75 \$13,749.00 \$29,166.74 \$31,576.00 \$239,752.62 \$37,849.00 \$1,927,660.82 \$63,298.00 \$16,362.50	0.20% 0.15% 0.07% 0.03% 0.07% 0.60% 0.10% 4.86% 0.16% 0.04%
20 21 22 23 24 25 26 27 28 29 31 32 33 34 35 36 37 38 39 40 41 42 43 44 45 46 47 48 49 50 51 52 53	GADSDEN GILCHRIST GLADES GULF HAMILTON HARDEE HENDRY HERNANDO HIGHLANDS HILLSBOROUGH INDIAN RIVER JACKSON JEFFERSON LAFAYETTE LAKE LEE	42 12 12 21 24 143 28 1,152 50 12	0.18%  0.05% 0.05% 0.09% 0.10% 0.62% 0.12% 5.01% 0.22% 0.05%	\$59,088.00 \$29,377.75 \$13,749.00 \$29,166.74 \$31,576.00 \$239,752.62 \$37,849.00 \$1,927,660.82 \$63,298.00 \$16,362.50	0.15%  0.07% 0.03% 0.07% 0.08% 0.60% 0.10% 4.86% 0.16% 0.04%
21 22 23 24 25 26 27 28 29 31 32 33 34 35 36 37 38 39 40 41 42 43 44 45 46 47 48 49 50 51 52 53	GILCHRIST GLADES GULF HAMILTON HARDEE HENDRY HERNANDO HIGHLANDS HILLSBOROUGH INDIAN RIVER JACKSON JEFFERSON LAFAYETTE LAKE LEE	42 12 12 21 24 143 28 1,152 50 12	0.18%  0.05% 0.05% 0.09% 0.10% 0.62% 0.12% 5.01% 0.22% 0.05%	\$59,088.00 \$29,377.75 \$13,749.00 \$29,166.74 \$31,576.00 \$239,752.62 \$37,849.00 \$1,927,660.82 \$63,298.00 \$16,362.50	0.15%  0.07% 0.03% 0.07% 0.08% 0.60% 0.10% 4.86% 0.16% 0.04%
22 23 24 25 26 27 28 29 31 32 33 34 35 36 37 38 39 40 41 42 43 44 45 46 47 48 49 50 51 52 53	GLADES GULF HAMILTON HARDEE HENDRY HERNANDO HIGHLANDS HILLSBOROUGH INDIAN RIVER JACKSON JEFFERSON LAFAYETTE LAKE LEE	12 12 21 24 143 28 1,152 50 12	0.05% 0.05% 0.09% 0.10% 0.62% 0.12% 5.01% 0.22% 0.05%	\$29,377.75 \$13,749.00 \$29,166.74 \$31,576.00 \$239,752.62 \$37,849.00 \$1,927,660.82 \$63,298.00 \$16,362.50	0.07% 0.03% 0.07% 0.08% 0.60% 0.10% 4.86% 0.16% 0.04%
23 24 25 26 27 28 29 31 32 33 34 35 36 37 38 39 40 41 42 43 44 45 46 47 48 49 50 51 52 53	GULF HAMILTON HARDEE HENDRY HERNANDO HIGHLANDS HILLSBOROUGH INDIAN RIVER JACKSON JEFFERSON LAFAYETTE LAKE LEE	12 21 24 143 28 1,152 50 12	0.05% 0.09% 0.10% 0.62% 0.12% 5.01% 0.22% 0.05%	\$13,749.00 \$29,166.74 \$31,576.00 \$239,752.62 \$37,849.00 \$1,927,660.82 \$63,298.00 \$16,362.50	0.03% 0.07% 0.08% 0.60% 0.10% 4.86% 0.16% 0.04%
24 25 26 27 28 29 31 32 33 34 35 36 37 38 39 40 41 42 43 44 45 46 47 48 49 50 51 52 53	HAMILTON HARDEE HENDRY HERNANDO HIGHLANDS HILLSBOROUGH INDIAN RIVER JACKSON JEFFERSON LAFAYETTE LAKE LEE	12 21 24 143 28 1,152 50 12	0.05% 0.09% 0.10% 0.62% 0.12% 5.01% 0.22% 0.05%	\$13,749.00 \$29,166.74 \$31,576.00 \$239,752.62 \$37,849.00 \$1,927,660.82 \$63,298.00 \$16,362.50	0.03% 0.07% 0.08% 0.60% 0.10% 4.86% 0.16% 0.04%
24 25 26 27 28 29 31 32 33 34 35 36 37 38 39 40 41 42 43 44 45 46 47 48 49 50 51 52 53	HARDEE HENDRY HERNANDO HIGHLANDS HILLSBOROUGH INDIAN RIVER JACKSON JEFFERSON LAFAYETTE LAKE LEE	12 21 24 143 28 1,152 50 12	0.05% 0.09% 0.10% 0.62% 0.12% 5.01% 0.22% 0.05%	\$13,749.00 \$29,166.74 \$31,576.00 \$239,752.62 \$37,849.00 \$1,927,660.82 \$63,298.00 \$16,362.50	0.03% 0.07% 0.08% 0.60% 0.10% 4.86% 0.16% 0.04%
25 26 27 28 29 31 32 33 34 35 36 37 38 39 40 41 42 43 44 45 46 47 48 49 50 51 52 53	HARDEE HENDRY HERNANDO HIGHLANDS HILLSBOROUGH INDIAN RIVER JACKSON JEFFERSON LAFAYETTE LAKE LEE	21 24 143 28 1,152 50 12	0.09% 0.10% 0.62% 0.12% 5.01% 0.22% 0.05%	\$29,166.74 \$31,576.00 \$239,752.62 \$37,849.00 \$1,927,660.82 \$63,298.00 \$16,362.50	0.07% 0.08% 0.60% 0.10% 4.86% 0.16% 0.04%
26 27 28 29 31 32 33 34 35 36 37 38 39 40 41 42 43 44 45 46 47 48 49 50 51 52 53	HENDRY HERNANDO HIGHLANDS HILLSBOROUGH INDIAN RIVER JACKSON JEFFERSON LAFAYETTE LAKE LEE	24 143 28 1,152 50 12	0.10% 0.62% 0.12% 5.01% 0.22% 0.05%	\$31,576.00 \$239,752.62 \$37,849.00 \$1,927,660.82 \$63,298.00 \$16,362.50	0.08% 0.60% 0.10% 4.86% 0.16% 0.04%
27 28 29 31 32 33 34 35 36 37 38 39 40 41 42 43 44 45 46 47 48 49 50 51 52 53	HERNANDO HIGHLANDS HILLSBOROUGH INDIAN RIVER JACKSON JEFFERSON LAFAYETTE LAKE LEE	143 28 1,152 50 12	0.62% 0.12% 5.01% 0.22% 0.05%	\$239,752.62 \$37,849.00 \$1,927,660.82 \$63,298.00 \$16,362.50	0.60% 0.10% 4.86% 0.16% 0.04%
28 29 31 32 33 34 35 36 37 38 39 40 41 42 43 44 45 46 47 48 49 50 51 52 53	HIGHLANDS HILLSBOROUGH INDIAN RIVER JACKSON JEFFERSON LAFAYETTE LAKE LEE	28 1,152 50 12	0.12% 5.01% 0.22% 0.05%	\$37,849.00 \$1,927,660.82 \$63,298.00 \$16,362.50	0.10% 4.86% 0.16% 0.04%
29 31 32 33 34 35 36 37 38 39 40 41 42 43 44 45 46 47 48 49 50 51 52 53	HILLSBOROUGH INDIAN RIVER JACKSON JEFFERSON LAFAYETTE LAKE LEE	1,152 50 12 282	5.01% 0.22% 0.05%	\$1,927,660.82 \$63,298.00 \$16,362.50	4.86% 0.16% 0.04%
31 32 33 34 35 36 37 38 39 40 41 42 43 44 45 46 47 48 49 50 51 52 53	INDIAN RIVER JACKSON JEFFERSON LAFAYETTE LAKE LEE	50 12 282	0.22% 0.05%	\$63,298.00 \$16,362.50	0.16% 0.04%
32 33 34 35 36 37 38 39 40 41 42 43 44 45 46 47 48 49 50 51 52 53	JACKSON JEFFERSON LAFAYETTE LAKE LEE	12 282	0.05%	\$16,362.50	0.04%
33 34 35 36 37 38 39 40 41 42 43 44 45 46 47 48 49 50 51 52 53	JEFFERSON LAFAYETTE LAKE LEE	282			
34 35 36 37 38 39 40 41 42 43 44 45 46 47 48 49 50 51 52 53	LAFAYETTE LAKE LEE		1 220/	\$396.065.50	1 00%
35 36 37 38 39 40 41 42 43 44 45 46 47 48 49 50 51 52 53	LAKE LEE		1 220/	\$396.065.50	1 በበ%
36 37 38 39 40 41 42 43 44 45 46 47 48 49 50 51 52 53	LEE		1 220/	\$396.065.50	1 በበ%
37 38 39 40 41 42 43 44 45 46 47 48 49 50 51 52 53		329	1.2370		1.00 /0
38 39 40 41 42 43 44 45 46 47 48 49 50 51 52 53	LEON		1.43%	\$620,001.75	1.56%
38 39 40 41 42 43 44 45 46 47 48 49 50 51 52 53		282	1.23%	\$478,510.90	1.21%
39 40 41 42 43 44 45 46 47 48 49 50 51 52 53	LEVY	89	0.39%	\$114,742.00	0.29%
40 41 42 43 44 45 46 47 48 49 50 51 52 53	LIBERTY			, ,	
41 42 43 44 45 46 47 48 49 50 51 52 53	MADISON	12	0.05%	\$14,290.75	0.04%
42 43 44 45 46 47 48 49 50 51 52 53	MANATEE	372	1.62%	\$748,744.03	1.89%
43 44 45 46 47 48 49 50 51 52 53					
44 45 46 47 48 49 50 51 52 53	MARION	265	1.15%	\$377,243.25	0.95%
45 46 47 48 49 50 51 52 53	MARTIN	89	0.39%	\$146,659.50	0.37%
46 47 48 49 50 51 52 53	MONROE				
47 48 49 50 51 52 53	NASSAU	83	0.36%	\$119,650.25	0.30%
48 49 50 51 52 53	OKALOOSA	242	1.05%	\$443,866.50	1.12%
49 50 51 52 53	OKEECHOBEE	35	0.15%	\$45,169.50	0.11%
50 51 52 53	ORANGE	1,784	7.75%	\$3,188,381.43	8.03%
51 52 53	OSCEOLA	489	2.13%	\$744,424.75	1.88%
51 52 53	PALM BEACH	1,228	5.34%	\$1,992,335.75	5.02%
52 53	PASCO	512	2.23%	\$837,823.25	2.11%
53	PINELLAS	899	3.91%	\$1,412,831.13	3.56%
	POLK	566	2.46%	\$821,696.25	2.07%
34					0.13%
	PUTNAM	38	0.17%	\$51,995.75	
55	ST. JOHNS	154	0.67%	\$284,725.57	0.72%
56	ST. LUCIE	162	0.70%	\$249,515.37	0.63%
57	SANTA ROSA	39	0.17%	\$59,137.50	0.15%
58	SARASOTA	354	1.54%	\$658,127.68	1.66%
59	SEMINOLE	512	2.23%	\$898,565.50	2.26%
60	SUMTER	17	0.07%	\$20,657.00	0.05%
61	SUWANNEE	69	0.30%	\$76,388.50	0.19%
62	TAYLOR				
63	UNION				
64	VOLUSIA	410	1.78%	\$653,615.75	1.65%
65	WAKULLA	21	0.09%	\$23,871.25	0.06%
66		14	0.06%	\$21,050.50	0.05%
67		12	0.05%	\$24,250.50	0.06%
71	WALTON	14	0.03/0	φ24,200.00	0.0070
	WALTON WASHINGTON				
72	WALTON WASHINGTON FLVS-FT				0.05%
73 TOTAL:	WALTON WASHINGTON	12	0.05%	\$17,985.75	

Note: Blanks indicate less than 11 students per district and are not displayed but calculated in total in order to protect student confidentiality.

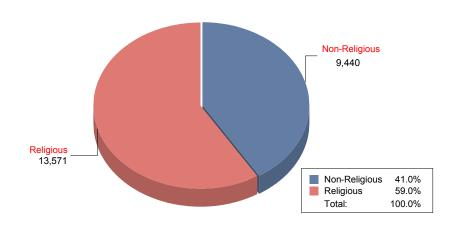
#### **Private Schools by District Serving McKay Students**

DISTRICT	DISTRICT NAME	SCHOOLS
1	ALACHUA	14
2	BAKER	2
3	BAY	6
4	BRADFORD	5
5	BREVARD	53
6	BROWARD	96
8	CHARLOTTE	9
9	CITRUS	4
10	CLAY	13
11	COLLIER	12
12	COLUMBIA	5
13	DADE	171
14	DESOTO	1
15	DIXIE	1
16	DUVAL	86
17	ESCAMBIA	15
18	FLAGLER	2
20	GADSDEN	4
21	GILCHRIST	2
22	GLADES	1
23	GULF	1
24	HAMILTON	2
25	HARDEE	2
26	HENDRY	2
27	HERNANDO	9
28	HIGHLANDS	5
29	HILLSBOROUGH	55
31	INDIAN RIVER	6
32	JACKSON	1
33	JEFFERSON	1
34	LAFAYETTE	1
35	LAKE	20
36	LEE	27
37	LEON	18
38	LEVY	3
40	MADISON	1
41	MANATEE	16
42	MARION	20
43	MARTIN	4
45	NASSAU	5
46	OKALOOSA	6
47	OKEECHOBEE	3
48	ORANGE	86
49	OSCEOLA	22
50	PALM BEACH	53
50 51	PASCO	20
51 52	PINELLAS	20 62
53 54	POLK	33
54 55	PUTNAM	2
55 50	ST. JOHNS	5
56 57	ST. LUCIE	5
57	SANTA ROSA	4
58	SARASOTA	27
59	SEMINOLE	33
60	SUMTER	1
61	SUWANNEE	2
62	TAYLOR	1
63	UNION	1
64	VOLUSIA	31
65	WAKULLA	2
66	WALTON	1
67	WASHINGTON	1
TOTAL:	62	1,102
I VIAL	<b></b>	1,102

# Private Schools by Type Participating in McKay Scholarship Program

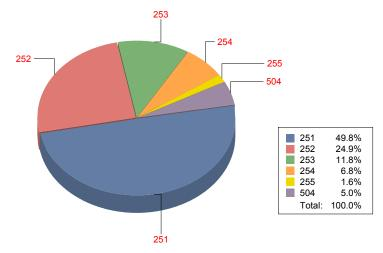


#### **McKay Student Enrollment by Type of Private School**



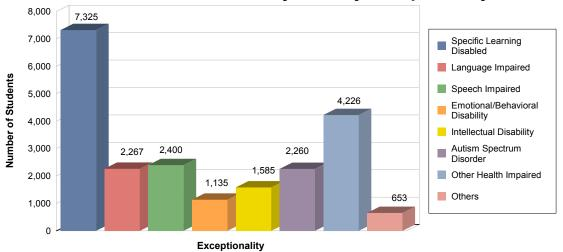
Total:	1.102	100.0%	23.011	100.0%
Religious	714	64.8%	13,571	59.0%
Non-Religious	388	35.2%	9,440	41.0%
SCHOOL TYPE	<u>SCHOOLS</u>	<u>%</u>	<u>STUDENTS</u>	<u>%</u>

#### **McKay Student Enrollment by Type**



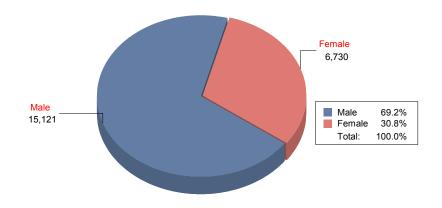
<u>TYPE</u>	<b>STUDENTS</b>	<b>PERCENTAGE</b>
251	11,470	49.8%
252	5,725	24.9%
253	2,713	11.8%
254	1,568	6.8%
255	375	1.6%
504	1,160	5.0%
Total:	23,011	100.0%

#### **IEP Student Enrollment by Primary Exceptionality**



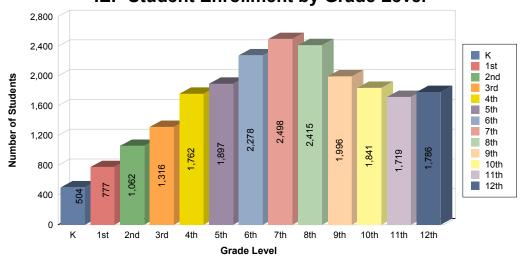
PRIMARY EXCEPTIONALITY	<u>STUDENTS</u>	PERCENTAGE
Specific Learning Disabled	7,325	33.5%
Language Impaired	2,267	10.4%
Speech Impaired	2,400	11.0%
Emotional/Behavioral Disability	1,135	5.2%
Intellectual Disability	1,585	7.3%
Autism Spectrum Disorder	2,260	10.3%
Other Health Impaired	4,226	19.3%
Others	653	3.0%
Total:	21,851	100.0%

#### IEP Student Enrollment by Gender



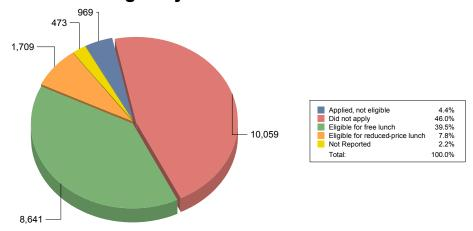
GENDER	<u>STUDENTS</u>	PERCENTAGE
Male	15,121	69.2%
Female	6,730	30.8%
Total:	21,851	100.0%

#### IEP Student Enrollment by Grade Level



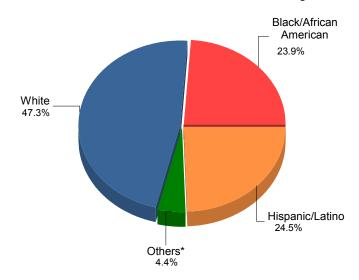
GRADE LEVEL	<u>STUDENTS</u>	PERCENTAGE
K	504	2.3%
1st	777	3.6%
2nd	1,062	4.9%
3rd	1,316	6.0%
4th	1,762	8.1%
5th	1,897	8.7%
6th	2,278	10.4%
7th	2,498	11.4%
8th	2,415	11.1%
9th	1,996	9.1%
10th	1,841	8.4%
11th	1,719	7.9%
12th	1,786	8.2%
Total:	21,851	100.0%

#### IEP Student Eligibility for Free/Reduced-Price Lunch



LUNCH PROGRAMS	<u>STUDENTS</u>	<u>PERCENTAGE</u>
Applied, not eligible	969	4.4%
Did not apply	10,059	46.0%
Eligible for free lunch	8,641	39.5%
Eligible for reduced-price lunch	1,709	7.8%
Not Reported	473	2.2%
Total:	21,851	100.0%

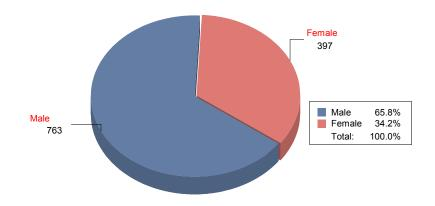
#### **IEP Student Race/Ethnicity**



RACE	<b>STUDENTS</b>	<u>PERCENTAGE</u>
White	10,333	47.3%
Black/African American	5,212	23.9%
Hispanic/Latino	5,353	24.5%
Others*	953	4.4%
Total:	21,851	100.0%

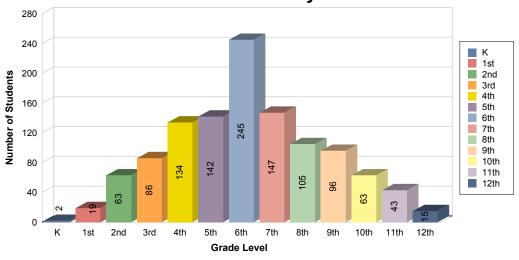
<sup>\*&</sup>quot;Others" include students who are American Indian or Alaskan Native, Asian, Native Hawaiian or Other Pacific Islander, Multiracial, and Race Not Reported.

#### **504 Student Enrollment by Gender**



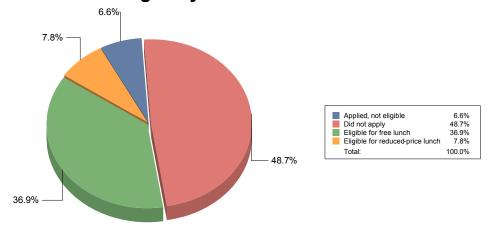
GENDER	<u>STUDENTS</u>	PERCENTAGE
Male	763	65.8%
Female	397	34.2%
Total:	1,160	100.0%

#### 504 Student Enrollment by Grade Level



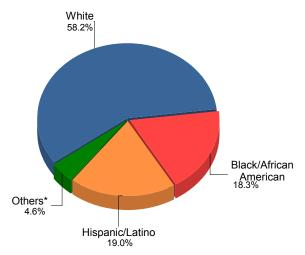
GRADE LEVEL	<u>STUDENTS</u>	<u>PERCENTAGE</u>
K	2	0.2%
1st	19	1.6%
2nd	63	5.4%
3rd	86	7.4%
4th	134	11.6%
5th	142	12.2%
6th	245	21.1%
7th	147	12.7%
8th	105	9.1%
9th	96	8.3%
10th	63	5.4%
11th	43	3.7%
12th	15	1.3%
Total:	1,160	100.0%

#### 504 Student Eligibility for Free/Reduced-Price Lunch



Total:	1,160	100.0%
Eligible for reduced-price lunch	91	7.8%
Eligible for free lunch	428	36.9%
Did not apply	565	48.7%
Applied, not eligible	76	6.6%
LUNCH PROGRAMS	<u>STUDENTS</u>	<u>PERCENTAGE</u>

### **504 Student Race/Ethnicity**



RACE	<b>STUDENTS</b>	<u>PERCENTAGE</u>
White	675	58.2%
Black/African American	212	18.3%
Hispanic/Latino	220	19.0%
Others*	53	4.6%
Total:	1,160	100.0%

<sup>\*&</sup>quot;Others" include students who are Asian, American Indian or Alaskan Native, Native Hawaiian or Other Pacific Islander, Multiracial, and Race Not Reported.

#### **Private Schools by District Serving 504 Students**

DISTRICT	DISTRICT NAME	SCHOOLS
1	ALACHUA	12
2	BAKER	1
3	BAY	2
4	BRADFORD	4
5	BREVARD	20
6	BROWARD	19
8	CHARLOTTE	6
9	CITRUS	2
10	CLAY	9
11	COLLIER	3
12	COLUMBIA	1
13	DADE	42
14	DESOTO	1
15	DIXIE	1
16	DUVAL	46
17	ESCAMBIA	5
18	FLAGLER	1
20	GADSDEN	1
21	GILCHRIST	2
25	HARDEE	2
26	HENDRY	2
27	HERNANDO	2
28	HIGHLANDS	1
29	HILLSBOROUGH	34
31	INDIAN RIVER	3
34	LAFAYETTE	1
35	LAKE	12
36	LEE	7
37	LEON	6
38	LEVY	3
41	MANATEE	7
42	MARION	9
43	MARTIN	3
45	NASSAU	3
46	OKALOOSA	4
47	OKEECHOBEE	1
48	ORANGE	39
49	OSCEOLA	16
50	PALM BEACH	28
51	PASCO	14
52	PINELLAS	36
53	POLK	24
54	PUTNAM	2
55	ST. JOHNS	2
56	ST. LUCIE	3
58	SARASOTA	14
59	SEMINOLE	17
60	SUMTER	1
61	SUWANNEE	2
63	UNION	1
64	VOLUSIA	11
65	WAKULLA	1
TOTAL:	52	489