

2020-21 Education Appropriations



March 2021

TABLE OF CONTENTS

Pa	ge
History and Policy: The Florida Lottery and Education	1
Educational Enhancement (Lottery) Trust Fund Appropriations by Fiscal Year	3
Educational Enhancement (Lottery) Trust Fund Appropriations, Operating and Capital Outlay	4
Appropriations from the Educational Enhancement (Lottery) Trust Fund 2018-19, 2019-20 and 2020-21 2015-16, 2016-17 and 2017-18 2012-13, 2013-14 and 2014-15 2009-10, 2010-11 and 2011-12 2006-07, 2007-08 and 2008-09 2003-04, 2004-05 and 2005-06 11999-00, 2000-01, 2001-02 and 2002-03 11995-96, 1996-97, 1997-98 and 1998-99 11991-92, 1992-93, 1993-94 and 1994-95 11989-90 and 1990-91 11987-88 and 1988-89 11	7 8 9 0 1 2 3 4 5
2020-21 Programs and Projects Funded from the Educational Enhancement (Lottery) Trust Fund Public School System	2 4
Educational Enhancement (Lottery) Trust Fund and Total Operating Funds for Education2	8
2020-21 Educational Enhancement (Lottery) Trust Fund Allocations for Operations29	9
Bright Futures Scholarship Program Student Disbursements by County and Year30	0
K-12 Public School Capital Outlay Construction Bonds	3
Historical Analysis of the General Revenue Fund	4
Educational Enhancement Trust Fund Financial Outlook Statement	5

HISTORY AND POLICY: THE FLORIDA LOTTERY AND EDUCATION

On November 4, 1986, a constitutional amendment was passed in a statewide election, creating Article X, section 15, of the Constitution of the State of Florida, providing for the operation of a state lottery. Of the 3,208,295 voters who voted on the amendment, 2,039,437, or 63.57 percent, voted for the amendment, while 1,168,858, or 36.43 percent, voted against it.

The 1987 Legislature enacted the Florida Public Education Lottery Act, codified as chapter 87-65, Laws of Florida (L.O.F.), to implement the constitutional amendment. Section 24.102(2), Florida Statutes (F.S.), expresses the intent of the Florida Legislature for the lottery to generate additional funds for education to be administered by a self-supporting, revenue-producing state department that functions as much as possible as a business enterprise. The Florida Public Education Lottery Act also created s. 24.121, F.S., which governs the allocation of revenues and expenditures of lottery tickets.

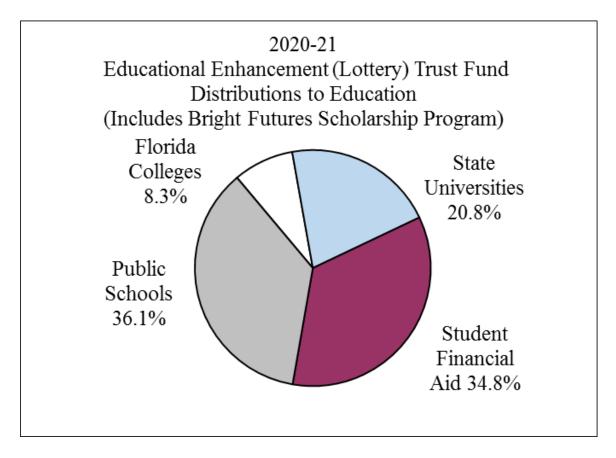
<u>Section 1010.70</u>, F.S., requires the Florida Department of the Lottery to determine variable percentages of the revenue generated from the sale of lottery tickets, not including application processing fees, to be deposited into the Educational Enhancement Trust Fund (EETF). These funds are used to support the programs described beginning on page 18 as determined annually by the Florida Legislature.

Taxes paid on slot machine revenues provide another source of proceeds for the EETF. Section 551.106(2), F.S., establishes a tax rate on slot machine revenues of 35 percent and requires that these proceeds go into the EETF.

In addition to transfers into the EETF from lottery proceeds, another source of revenue for the EETF is dealer collection allowances. <u>Section 212.12(1)(d)1., F.S.</u>, states that sales and use tax dealers that are entitled to a collection allowance as compensation for keeping prescribed records, filing timely returns, conducting proper accounting and remitting taxes on time may elect to donate their collection allowance to the EETF.

The remaining funds from lottery proceeds, after deductions are made to pay prizes and for education programs, are to be used to pay the expenses of running the lottery. If any funds are left unencumbered at the end of each fiscal year, the balance must be transferred to the EETF in accordance with <u>s. 24.121, F.S.</u>

In <u>chapter 97-77</u>, <u>L.O.F.</u>, the 1997 Legislature established the Florida Bright Futures Scholarship Program, with the intention that all components of the program be funded from the EETF (<u>s. 1009.53, F.S.</u>). Bright Futures appropriations are funded first, and the remainder of the funds is distributed to the education delivery systems. For 2020-21, 36.1 percent will be distributed to school districts, 8.3 percent to the Florida College System, 20.8 percent to the state universities, 31.3 percent to Bright Futures and 3.5 percent to other student financial aid.



As part of the Soundly-Made, Accountable, Reasonable and Thrifty (SMART) Schools Act of 1997, the legislature established a 20-year capital outlay funding program designed to provide approximately \$2 billion in lottery funds to school districts for the construction of permanent classrooms. Under this act, the Classrooms First Program, the Effort Index and Small County Assistance programs were created to alleviate overcrowding in Florida's public schools and the need for relocatable or portable classrooms. These programs were mainly funded through the issuance of bonds supported by lottery revenues.

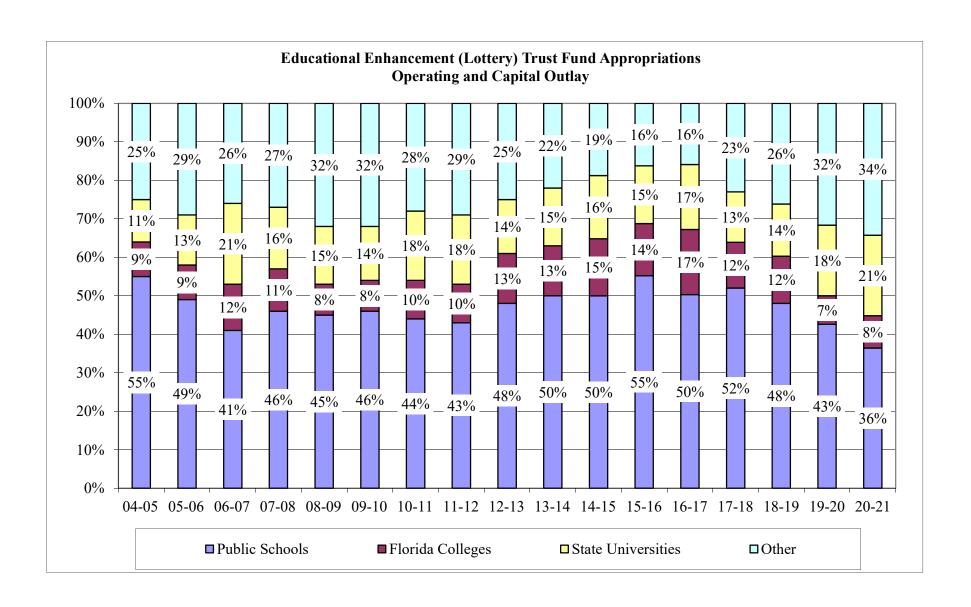
Other programs supported by lottery revenues include the Classrooms for Kids and the District Effort Recognition Programs, which were established by the 2003 Legislature to provide funding for class size reduction projects so that school districts could comply with the constitutional provisions for reducing class sizes. To date, the legislature has granted over \$2 billion in fixed capital outlay appropriations funded through the issuance of bonds supported by lottery revenues for this purpose.

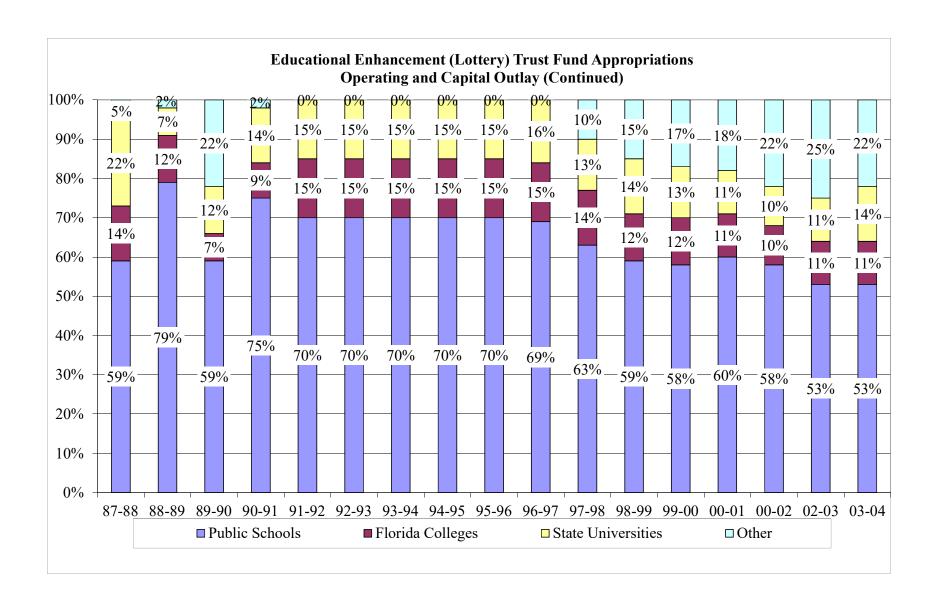
EDUCATIONAL ENHANCEMENT (LOTTERY) TRUST FUND Appropriations By Fiscal Year

Fiscal	Public	Florida	State		Total
Year	Schools (1)	Colleges	Universities	Other (2)	Appropriations
1987-88	\$ 84,902,081	\$ 20,160,701	\$ 32,254,063	\$ 7,175,081	\$ 144,491,926
1988-89	258,596,804	38,091,575	24,807,400	6,169,402	327,665,181
1989-90	678,145,713	79,728,147	141,354,226	252,627,355	1,151,855,441
1990-91	748,942,205	88,711,838	142,008,682	22,521,915	1,002,184,640
1991-92	597,070,000	127,915,000	127,915,000	-	852,900,000
1992-93	584,000,000	125,200,000	125,200,000	-	834,400,000
1993-94	601,000,000	128,900,000	128,900,000	-	858,800,000
1994-95	664,200,000	142,300,000	142,300,000	-	948,800,000
1995-96	580,230,000	124,350,000	124,400,000	-	828,980,000
1996-97	570,290,000	126,210,000	132,210,000	-	828,710,000
1997-98	518,995,289	111,379,348	111,229,348	80,000,000	821,603,985
1998-99	476,290,000	102,055,000	113,832,965	120,000,000	812,177,965
1999-00	453,101,000	97,170,000	104,067,504	130,000,000	784,338,504
2000-01	554,300,000	102,200,000	102,198,463	162,500,000	921,198,463
2001-02	576,410,000	98,679,510	98,679,510	221,415,980	995,185,000
2002-03	514,471,506	101,346,245	110,028,746	243,653,494	969,499,991
2003-04	614,600,000	124,079,148	163,968,799	256,112,881	1,158,760,828
2004-05	650,039,045	98,900,000	129,771,266	301,451,153	1,180,161,464
2005-06	556,776,676	106,800,000	144,700,000	329,900,000	1,138,176,676
2006-07	599,095,913	175,008,007	297,171,620	367,790,000	1,439,065,540
2007-08	709,795,379	161,401,183	239,024,125	422,299,817	1,532,520,504
2008-09	659,166,312	124,770,300	219,373,906	474,142,852	1,477,453,370
2009-10	651,508,725	116,959,158	201,172,732	454,227,268	1,423,867,883
2010-11	569,542,395	126,959,158	230,671,087	373,442,455	1,300,615,095
2011-12	587,820,636	130,359,158	253,924,085	400,688,958	1,372,792,837
2012-13	721,106,532	187,372,446	202,786,832	379,818,490	1,491,084,300
2013-14	803,287,420	209,534,163	236,823,731	359,823,381	1,609,468,695
2014-15	871,843,513	259,566,406	286,856,489	326,601,507	1,744,867,915
2015-16	1,014,308,598	249,497,224	275,609,599	297,823,973	1,837,239,394
2016-17	910,680,335	306,424,522	306,424,522	287,544,574	1,811,073,953
2017-18	1,031,972,911	236,346,325	259,684,809	456,683,491	1,984,687,536
2018-19	1,080,409,284	276,770,172	304,622,389	588,821,301	2,250,623,146
2019-20	888,787,427	154,814,894	383,331,415	659,656,382	2,086,590,118
2020-21	751,994,046	172,841,011	431,840,414	724,032,438	2,080,707,909
	, 5 2,5 5 .,5 10	= , = , 0 · · · , 0 · · ·	,,	. 2 1,032, 130	2,000,707,707

⁽¹⁾ Additional fixed capital outlay appropriations were received in the Lottery Capital Outlay Trust Fund for bonded projects to reduce class size. These appropriations were funded through the issuance of bonds supported by lottery revenues.

⁽²⁾ For 2002-03 and 2004-05, "Other" category did not consist entirely of Student Financial Aid.





EDUCATIONAL ENHANCEMENT (LOTTERY) TRUST FUND 2018-19 and 2019-20 Appropriations

	2018-19	2019-20	2020-21
Public Schools			
Class Size Reduction	\$ 103,776,356	\$ 103,776,356	\$ 103,776,356
Class Size Reduction Lottery Capital Outlay Program (Debt Service) ¹	133,524,413	133,387,970	128,652,817
Classrooms First Bond Program (Debt Service and Projects) ¹	101,307,519	82,328,303	40,616,014
Florida Education Finance Program	519,245,433	353,358,911	387,832,395
School District Discretionary Lottery Funds ² /School Recognition	134,582,877	134,582,877	3
	992,436,598	807,434,417	660,877,582
Workforce Education (non-FEFP)	87,972,686	81,353,010	91,116,464
	87,972,686	81,353,010	91,116,464
Florida Colleges			
Florida College System Program Funds ²	272,175,155	150,218,929	168,247,219
Educational Facilities (Debt Service)	4,595,017	4,595,965	4,593,792
	276,770,172	154,814,894	172,841,011
State Universities			
Education and General Activities ²	274,282,404	342,732,781	391,242,752
UF - Institute of Food and Agricultural Sciences	12,533,877	17,079,571	17,079,571
University of South Florida Medical Center	9,349,672	12,740,542	12,740,542
University of Florida Health Center	5,796,416	7,898,617	7,898,617
Florida State University Medical School	605,115	824,574	824,574
Educational Facilities (Debt Service)	2,054,905	2,055,330	2,054,358
	304,622,389	383,331,415	431,840,414
Student Financial Aid			
Florida's Bright Futures Scholarship Program	519,058,661	595,143,167	651,776,770
First Generation in College Matching Grant Program	0	0	0
Other State Student Financial Aid	69,762,640	64,513,215	72,255,668
	588,821,301	659,656,382	724,032,438
Total Department	\$ 2,250,623,146	\$ 2,086,590,118	\$ 2,080,707,909

^{1.} Additional fixed capital outlay appropriations were received in the Lottery Capital Outlay Trust Fund for projects to reduce class size. These appropriations are funded through the issuance of bonds supported by lottery revenues. The debt service reflects payments on the bonds.

^{2.} District School Boards, Florida College System Board of Trustees and State University System Board of Trustees determine the expenditure of these funds to enhance education.

^{3. 2020-21} School District Discretionary Lottery Funds/School Recognition amount of \$134,582,877 was vetoed.

EDUCATIONAL ENHANCEMENT (LOTTERY) TRUST FUND 2015-16, 2016-17 and 2017-18 Appropriations

	 2015-16	 2016-17	 2017-18
Public Schools		 _	
Class Size Reduction	\$ 103,776,356	\$ 103,776,356	\$ 103,776,356
Class Size Reduction Lottery Capital Outlay Program (Debt Service) ¹	151,262,548	151,265,624	143,845,811
Classrooms First Bond Program (Debt Service and Projects) ¹	155,820,162	155,786,420	170,305,246
Florida Education Finance Program	219,369,431	276,772,458	404,555,678
School District Discretionary Lottery Funds ² /School Recognition	 134,582,877	 134,582,877	 134,582,877
	764,811,374	822,183,735	957,065,968
Workforce Education (non-FEFP)	 79,157,830	 88,496,600	 74,906,943
	79,157,830	88,496,600	74,906,943
Florida Colleges			
Florida College System Program Funds ²	244,903,227	273,796,073	231,751,579
Educational Facilities (Debt Service)	 4,593,997	 4,595,500	 4,594,746
	249,497,224	278,391,573	236,346,325
State Universities			
Education and General Activities ²	245,270,069	276,084,320	229,344,945
UF - Institute of Food and Agricultural Sciences	12,533,877	12,533,877	12,533,877
University of South Florida Medical Center	9,349,672	9,349,672	9,349,672
University of Florida Health Center	5,796,416	5,796,416	5,796,416
Florida State University Medical School	605,115	605,115	605,115
Educational Facilities (Debt Service)	 2,054,450	 2,055,122	 2,054,784
	275,609,599	306,424,522	259,684,809
Student Financial Aid			
Florida's Bright Futures Scholarship Program	239,800,000	217,366,468	397,282,030
First Generation in College Matching Grant Program	5,308,663	5,308,663	0
Other State Student Financial Aid	 52,715,310	 64,869,443	 59,401,461
	297,823,973	287,544,574	456,683,491
Total Department	\$ 1,666,900,000	\$ 1,783,041,004	\$ 1,984,687,536

^{1.} Additional fixed capital outlay appropriations were received in the Lottery Capital Outlay Trust Fund for projects to reduce class size. These appropriations are funded through the issuance of bonds supported by lottery revenues. The debt service reflects payments on the bonds.

^{2.} District School Boards, Florida College System Board of Trustees and State University System Board of Trustees determine the expenditure of these funds to enhance education.

EDUCATIONAL ENHANCEMENT (LOTTERY) TRUST FUND 2012-13, 2013-14 and 2014-15 Appropriations

	2012-13	2013-14	2014-15
Public Schools			
Class Size Reduction	\$ 103,776,356	\$ 103,776,356	\$ 103,776,356
Class Size Reduction Lottery Capital Outlay Program (Debt Service) ¹	154,482,900	153,806,836	152,836,215
Classrooms First Bond Program (Debt Service and Projects) ¹	156,801,400	156,011,746	155,882,941
Florida Education Finance Program	122,740,767	197,752,820	242,352,820
School District Discretionary Lottery Funds ² /School Recognition	134,582,877	134,582,877	134,582,877
	672,384,300	745,930,635	789,431,209
Workforce Education (non-FEFP)	48,722,232	57,356,785	82,412,304
	48,722,232	57,356,785	82,412,304
Florida Colleges			
Florida College System Program Funds ²	180,808,060	204,938,935	254,972,113
Educational Facilities (Debt Service)	6,564,386	4,595,228	4,594,293
	187,372,446	209,534,163	259,566,406
State Universities			
Education and General Activities ²	171,566,138	206,483,766	256,516,943
UF - Institute of Food and Agricultural Sciences	12,533,877	12,533,877	12,533,877
University of South Florida Medical Center	9,349,672	9,349,672	9,349,672
University of Florida Health Center	5,796,416	5,796,416	5,796,416
Florida State University Medical School	605,115	605,115	605,115
Educational Facilities (Debt Service)	2,935,614	2,054,885	2,054,466
	202,786,832	236,823,731	286,856,489
Student Financial Aid ³			
Florida's Bright Futures Scholarship Program	329,408,935	309,413,826	266,191,952
First Generation in College Matching Grant Program	5,308,663	5,308,663	5,308,663
Other State Student Financial Aid	45,100,892	45,100,892	55,100,892
	379,818,490	359,823,381	326,601,507
Total Department	\$ 1,491,084,300	\$ 1,609,468,695	\$ 1,744,867,915

- 1. Additional fixed capital outlay appropriations were received in the Lottery Capital Outlay Trust Fund for projects to reduce class size. These appropriations are funded through the issuance of bonds supported by lottery revenues. The debt service reflects payments on the bonds.
- 2. District School Boards, Florida College System Board of Trustees and State University System Board of Trustees determine the expenditure of these funds to enhance education.
- 3. The 2014-15 Student Financial Aid total does not include the \$2,000,000 budget amendment funds allocated to the Benacquisto Scholarship Program (formerly referred to as the Florida National Merit Scholars Incentive Program).

EDUCATIONAL ENHANCEMENT (LOTTERY) TRUST FUND 2009-10, 2010-11 and 2011-12 Appropriations

	 2009-10	2010-11	 2011-12
Public Schools		_	 _
Class Size Reduction	\$ 189,849,480	\$ 103,776,356	\$ 103,776,356
Class Size Reduction Lottery Capital Outlay Program (Debt Service) ¹	151,922,482	154,721,252	154,883,241
Classrooms First Bond Program (Debt Service and Projects) ¹	166,957,717	164,766,967	162,109,596
Florida Education Finance Program	9,036,490	9,036,490	12,327,001
School District Discretionary Lottery Funds ² /School Recognition	129,914,030	129,914,030	119,596,643
	647,680,199	562,215,095	552,692,837
Workforce Education (non-FEFP)	3,828,526	 7,327,300	 35,127,799
	3,828,526	7,327,300	35,127,799
Community Colleges			
Community College Lottery Funds ²	 116,959,158	126,959,158	130,359,158
	116,959,158	126,959,158	130,359,158
State Universities			
Education and General Activities ²	173,816,968	203,274,204	225,687,387
UF - Institute of Food and Agricultural Sciences	12,533,877	12,533,877	12,533,877
University of South Florida Medical Center	8,436,061	8,461,475	9,301,290
University of Florida Health Center	5,796,416	5,796,416	5,796,416
Florida State University Medical School	 589,410	605,115	 605,115
	201,172,732	230,671,087	253,924,085
Student Financial Aid			
Florida's Bright Futures Scholarship Program	418,878,452	338,367,564	350,000,000
First Generation in College Matching Grant Program	6,848,120	6,574,195	5,588,066
Other State Student Financial Aid	 28,500,696	28,500,696	 45,100,892
	 454,227,268	373,442,455	400,688,958
Total Department	\$ 1,423,867,883	\$ 1,300,615,095	\$ 1,372,792,837

^{1.} Additional fixed capital outlay appropriations were received in the Lottery Capital Outlay Trust Fund for projects to reduce class size. These appropriations are funded through the issuance of bonds supported by lottery revenues. The debt service reflects payments on the bonds.

^{2.} District School Boards, Florida College System Board of Trustees and State University System Board of Trustees determine the expenditure of these funds to enhance education.

EDUCATIONAL ENHANCEMENT (LOTTERY) TRUST FUND 2006-07, 2007-08 and 2008-09 Appropriations

	2006-07	2007-08	2008-09
Public Schools			
Class Size Reduction	\$ 75,718,007	\$ 144,185,962 ³	
Class Size Reduction Lottery Capital Outlay Program (Debt Service) ¹	100,310,506	119,710,506 3	133,000,000
Classrooms First Bond Program (Debt Service and Projects) ¹	167,885,407	166,892,742	166,934,217
District Cost Differential (DCD) Transition Supplement	-	15,000,000	-
Excellent Teaching	-	3,000,000 3	
School District Discretionary Lottery Funds ²	125,894,447	100,538,358 3	
School Recognition/Merit Schools	129,287,546	157,587,811	147,235,894
School Safety/Emergency Preparedness	=	2,880,000	
	599,095,913	709,795,379	651,998,841
Workforce Education (non-FEFP)			7,167,471 4
	-	-	7,167,471
Community Colleges			
Community College Lottery Funds ²	120,000,000	112,252,800 3	124,770,300 4
Critical Jobs Initiative	20,000,000	-	-
Facilties Matching Program	35,008,007	-	-
Florida's Two Plus Two Public and Private Partnerships	-	489,600 3	-
Program Challenge Grants		48,658,783	
	175,008,007	161,401,183	124,770,300
State Universities			
Education and General Activities ²	157,843,843	149,410,324 3	
UF - Institute of Food and Agricultural Sciences	9,320,592	8,371,768 3	
University of South Florida Medical Center	2,698,719	$2,590,770^{-3}$	4,241,041
University of Florida Health Center	7,165,799	4,311,167 ³	7,026,684
Florida State University Medical School	3,132	3,132	1,022,947
Facility Enhancement Challenge Grants	55,971,620	-	-
Program Challenge Grants	64,167,915	74,336,964	
	297,171,620	239,024,125	219,373,906
Student Financial Aid			
Florida's Bright Futures Scholarship Program	346,342,906	383,185,153 3	435,275,538 4
First Generation in College Matching Grant Program	-	8,245,000 3	7,997,650
Other State Student Financial Aid	21,447,094	30,869,664	30,869,664
	367,790,000	422,299,817	474,142,852
Total Department	\$ 1,439,065,540	\$ 1,532,520,504	\$ 1,477,453,370

- 1. Additional fixed capital outlay appropriations were received in the Lottery Capital Outlay Trust Fund for projects to reduce class size. These appropriations are funded through the issuance of bonds supported by lottery revenues. The debt service reflects payments on the bonds.
- 2. District School Boards, Community College Board of Trustees and State University System Board of Trustees determine the expenditure of these funds to enhance education.
- 3. Changes in original appropriations were made in 2007-08 Special Session C and the Special Appropriations Act for Fiscal Year 2007-08. Please see chapter 2007-326, L.O.F., and chapter 2008-1, L.O.F.
- 4. Changes in original appropriations were made in 2008-09 Special Session A, some of which were vetoed by the Governor. Additional changes to the appropriations were made in the September 10, 2008, Legislative Budget Commission Meeting, and the June 17, 2009, Legislative Budget Commission Meeting.

EDUCATIONAL ENHANCEMENT (LOTTERY) TRUST FUND 2003-04, 2004-05 and 2005-06 Appropriations

	2003-04	2004-05	2005-06
Public Schools			
Assistance to Low-Performing Schools	\$ 998,000	\$ 5,500,000	\$ -
Class Size Reduction	80,000,007	97,904,975	75,718,007
Class Size Reduction Lottery Capital Outlay Program (Debt Service) 1	56,000,000	43,902,077	43,902,077
Classrooms First Bond Program (Debt Service and Projects) ¹	169,000,000	169,000,000	169,000,000
Education Partnerships	=	4,000,000	=
Excellent Teaching	475,000	=	=
Florida Information Resource Network/Reading	=	7,850,221	=
Florida School for the Deaf and Blind	130,000	-	-
Instructional Technology	-	1,000,000	-
K-8 Virtual Education	4,800,000	4,640,000	-
Mentoring/Student Assistance Initiatives	12,250,000	13,895,000	-
Public School Technology	2,250,000	-	-
Reading Programs	-	38,149,779	-
School and Instructional Enhancements	160,000	660,000	-
School District Discretionary Lottery Funds ²	123,449,842	103,449,842	146,240,454
School Recognition/Merit Schools	140,000,000	160,000,000	117,209,388
Supplemental Academic Instruction	25,000,000	-	, , , <u>-</u>
Teacher Professional Development	87,151	87,151	=
1	614,600,000	650,039,045	552,069,926
Workforce Education	,,,,,,,,	,,.	,,,,,,,,,,,,,,,,,,,,,,,,,,,,,,,,,,,,,,,
Critical Jobs Initiative	_	-	4,706,750
			4,706,750
Community Colleges			.,, ,,
Community College Lottery Funds ²	93,900,000	98,900,000	101,100,000
Critical Jobs Initiative		,,	5,700,000
Facilties Matching Program	_	_	-,,,,,,,,
Program Challenge Grants	30,179,148 3	_	_
Trogram Chanting Chanto	124,079,148	98,900,000	106,800,000
State Universities	121,075,110	50,500,000	100,000,000
Education and General Activities ²	86,731,478	111,473,560	122,286,758
UF - Institute of Food and Agricultural Sciences	5,087,910	9,563,810	8,720,592
University of South Florida Medical Center	2,601,539	2,698,719	2,698,719
University of Florida Health Center	4,132,041	4,490,799	4,490,799
Florida State University Medical School	3,132	3,132	3,132
Facility Enhancement Challenge Grants	3,132	5,132	5,152
Challenge Grants	65,412,699 3	1,541,246	6,500,000
Chancing Grants	163,968,799	129,771,266	144,700,000
State Board of Education	103,900,799	129,771,200	144,700,000
		5 000 000	
Assessment and Evaluation Total		5,000,000	
10181	-	5,000,000	-
Student Financial Aid			
	225 (00 (21	275 000 704 4	211 772 500
Florida's Bright Futures Scholarship Program	235,688,631	275,989,784 4	311,772,580
Other State Student Financial Aid	20,424,250	20,461,369	18,127,420
	256,112,881	296,451,153	329,900,000
Total Department	¢ 1 150 740 020	¢ 1 100 161 464	¢ 1 120 174 474
Total Department	\$ 1,158,760,828	\$ 1,180,161,464	\$ 1,138,176,676

^{1.} Additional fixed capital outlay appropriations were received in the Lottery Capital Outlay Trust Fund for bonded projects to reduce class size. T appropriations are funded through the issuance of bonds supported by lottery revenues. The debt service reflects payments on the bonds.

^{2.} District School Boards, Community College Board of Trustees and State University System Board of Trustees determine the expenditure of these enhance education.

^{3.} Includes \$6,179,148 for Community Colleges and \$23,968,779 for Universities for Challenge Grants from House Bill 43E.

^{4.} In 2004-05, a \$7,883,680 budget amendment to Bright Futures was approved.

EDUCATIONAL ENHANCEMENT (LOTTERY) TRUST FUND 1999-00, 2000-01, 2001-02 and 2002-03 Appropriations

	1999-00	2000-01	2001-02	2002-03
Public Schools				
School District Discretionary Lottery Funds ¹	\$ 151,176,000	\$ 190,125,000	\$ 195,250,000	\$ 184,155,000
School Recognition/Merit Schools ²	15,000,000	60,000,000	113,500,000	122,770,000
Classrooms First Bond Program (Debt Service and Projects)	180,000,000	180,000,000	180,000,000	180,000,000
Assistance to Low Performing Schools	-	17,250,000	$3,776,000^{-3}$	-
Pre-School Coalition Incentive Funds	2,085,000	2,085,000	-	-
School Readiness Partnership	1,075,000	1,075,000	-	-
Pre-School Projects	103,765,000	103,765,000	-	-
Public School Technology	-	-	62,400,000	-
Reading Programs	-	-	_ 3	-
Mentoring/Student Assistance Initiatives	-	-	12,390,000 3	12,300,000
Communities in Schools	-	-	1,000,000	-
Teacher Professional Development	-	-	- 3	-
School and Instructional Enhancements	-	-	$489,790^{-3}$	-
Teacher Training	-	-	7,354,210	-
Excellent Teaching	-	-	-	10,246,506
Extended School Year	-	-	-	5,000,000
Exceptional Education	-	-	_ 3	=
Teacher Recruitment Campaign	-	-	250,000	-
Total	453,101,000	554,300,000	576,410,000	514,471,506
Community Colleges				
Community College Lottery Funds ¹	95,170,000	102,200,000	94,687,500	92,900,000
Performance Based Incentive Programs	2,000,000	-	-	-
Information Technology Enhancement Grants	-	-	1,992,010	8,446,245
Library Automation		<u> </u>	2,000,000	
Total	97,170,000	102,200,000	98,679,510	101,346,245
State Universities				
Education and General Activities ¹	75,809,222	89,509,540	81,849,166	84,762,878
UF-Institute of Food and Agricultural Sciences	9,047,048	5,322,263	5,445,038	5,087,910
University of South Florida Medical Center	4,224,159	2,898,477	2,822,040	2,601,539
University of Florida Health Center	8,089,571	4,468,183	4,571,256	4,132,041
Florida State University Medical School	0,007,571	-,400,103	4,571,250	3,132
I-4 Corridor/High Technology Research	_	_	_	5,000,000
Board of Governors - Challenge Grants	6,897,504	-	3,992,010	8,441,246
Total	104,067,504	102,198,463	98,679,510	110,028,746
1041	101,007,501	102,170,103	70,077,510	110,020,710
State Board of Education				
Bright Futures Testing Program	-	-	-	7,905,600
Total	-	-	-	7,905,600
Chadana Firmanial Aid				
Student Financial Aid	120 000 000	142 100 000	202 000 000	210 070 000
Florida's Bright Futures Scholarship Program	130,000,000	143,100,000	202,000,000	218,970,000
Other State Student Financial Aid	120 000 000	19,400,000	19,415,980	16,777,894
Total	130,000,000	162,500,000	221,415,980	235,747,894
Total Department	\$ 784,338,504	\$ 921,198,463	\$ 995,185,000	\$ 969,499,991
	. ,,	. , ,	. , ,	, , , , , , , , ,

^{1.} District School Boards, Community College Board of Trustees and State University System Board of Trustees determine the expenditure of these funds to enhance education.

In 1999-00, an additional \$15 million budget amendment was approved.
 In 2000-01, an additional \$24 million budget amendment was approved.

^{3.} Assistance to Low Performing Schools, vetoed \$3,280,000; Reading Programs, vetoed \$1,731,428; Mentoring/Student Assistance Initiatives, vetoed \$1,425,000; Teacher Professional Development, vetoed \$1,250,000; School and Instructional Enhancements, vetoed \$6,843,572; Exceptional Education, vetoed \$600,000. The net decrease to the original appropriation was \$15,130,000, for an adjusted appropriation total of \$930,870,000.

^{4.} Mentoring/Student Assistance Initiatives, vetoed \$300,000.

EDUCATIONAL ENHANCEMENT (LOTTERY) TRUST FUND 1995-96, 1996-97, 1997-98 and 1998-99 Appropriations 1997-98 Revised Pursuant to House Bill 17-A

	1995-96	1996-97	1997-98	1998-99
Public Schools				
School District Discretionary Lottery Funds ¹	\$ 476,062,645	\$ 463,290,000	\$ 232,070,289	\$ 183,975,000
School Recognition/Merit Schools	-	-	-	5,390,000
Classrooms First Bond Program (Debt Service and Projects)	-	-	180,000,000	180,000,000
Coalition Incentive Funds	-	-	-	3,000,000
Technology Matching Grants	-	-	-	-
Pre-School Projects	104,167,355	107,000,000	106,925,000	103,925,000
Total	580,230,000	570,290,000	518,995,289	476,290,000
Community Colleges				
Community College Lottery Funds ¹	116,550,000	120,660,000	109,229,348	98,900,000
Community College Endowment	2,750,000	2,750,000	-	-
Nursing Education Challenge Grant Fund	800,000	800,000	-	-
Incentive Grants - Expanded Program	2,250,000	-	-	=
Endowment Matching Fund	-	-	=	1,155,000
Performance Based Incentive Program	2,000,000	2,000,000	2,000,000	2,000,000
Transfer to FIRN	-	-	150,000	=
Total	124,350,000	126,210,000	111,379,348	102,055,000
State Universities				
State University System Lottery Funds ¹	122,150,000	127,210,000	-	=
Education and General Activities ¹	-	-	88,167,837	78,065,877
UF-Institute of Food and Agriculture Sciences	-	-	9,718,244	9,628,107
University of South Florida Medical Center	-	-	4,578,866	4,531,456
University of Florida Health Center	-	-	8,764,401	8,674,560
Challenge Grants	2,250,000	5,000,000	-	12,932,965
Total	124,400,000	132,210,000	111,229,348	113,832,965
Student Financial Aid				
Florida's Bright Futures Scholarship Program	-	-	75,000,000	120,000,000
Prepaid Tuition Scholarships	-	-	2,000,000	-
Minority Teacher Scholarship Program	-	-	3,000,000	-
Total	-	-	80,000,000	120,000,000
Total Department	\$ 828,980,000	\$ 828,710,000	\$ 821,603,985	\$ 812,177,965

^{1.} District School Boards, Community College Board of Trustees and State University System Board of Trustees determine the expenditure of these funds to enhance education.

2. \$5,000,000 Vetoed

Notes:

Due to a revenue shortfall in 1995-96, appropriations were reduced as follows: Public Schools, \$3,080,000; Community Colleges, \$660,000; and State Universities, \$660,000.

Due to a revenue shortfall in 1996-97, appropriations were reduced as follows: Public Schools, \$10,010,000; Community Colleges, \$2,145,000; and State Universities, \$2,145,000.

EDUCATIONAL ENHANCEMENT (LOTTERY) TRUST FUND 1991-92, 1992-93, 1993-94 and 1994-95 Appropriations

	1991-92	1992-93	1993-94	1994-95
Public Schools				
School District Discretionary Lottery Funds ¹	\$ 505,639,799	\$ 505,427,645	\$ 483,527,645	\$ 502,032,645
Instructional Strategies Enhancement	8,857,846	=	=	=
High Performance Incentive Program	4,000,000	=	=	=
Performance Based Incentive Program	-	-	-	2,000,000
Public School Technology	=	=	38,900,000	56,000,000
Pre-School Projects	78,572,355	78,572,355	78,572,355	104,167,355
Total	597,070,000	584,000,000	601,000,000	664,200,000
Community Colleges				
Community College Lottery Funds ¹	124,365,000	121,650,000	123,851,436	125,782,430
Library Resources	, , -	, , , -	, , , , <u>-</u>	5,429,471
Auxiliary Learning Aids	-	-	-	998,700
Endowment Matching Fund	2,750,000	2,750,000	2,750,000	5,500,000
Library Automation	-	-	1,498,564	989,399
Performance Based Incentive Program	-	-	-	2,000,000
Nursing Education Challenge Grant Fund	800,000	800,000	800,000	1,600,000
Total	127,915,000	125,200,000	128,900,000	142,300,000
State Universities				
State University System Lottery Funds ¹	124,515,000	113,641,421	104,541,421	128,230,000
Library Resources	-	3,258,579	3,258,579	4,565,000
Transfer to Major Gifts Trust Fund	-	-	2,200,000	3,564,920
Transfer to Eminent Scholars Trust Fund	-	-	2,200,000	3,564,920
Student Financial Aid	-	8,300,000	8,300,000	-
Facility Enhancement Challenge Grant	3,400,000		8,400,000	2,375,160
Total	127,915,000	125,200,000	128,900,000	142,300,000
Total Department	\$ 852,900,000	\$ 834,400,000	\$ 858,800,000	\$ 948,800,000

^{1.} District School Boards, Community College Boards of Trustees and State University System Boards of Trustees determine the expenditure of these funds to enhance education.

Note: Due to a revenue shortfall for 1994-95, appropriations were reduced as follows: Public Schools, \$15,890,000; Community Colleges, \$3,405,000; and State Universities, \$3,405,000.

EDUCATIONAL ENHANCEMENT (LOTTERY) TRUST FUND 1989-90 and 1990-91 Appropriations

Florida Education Finance Program	Dallis Calcala	1989-90	1990-91
Transportation 18,000,000 14,795,770 School Bis Replacement 20,000,000 22,620,442 Compensatory Education 639,822 2,601,879 Diagnostic and Learning Resource Centers 33,262 134,100 Student Development Services 621,562 672,831 School Volunteer Program 100,000 102,070 PREP (K-3) Improvement) 13,061,911 15,230-461 Writing Skills 590,562 603,446 Summer Inservice Institutes 11,250,000 812,500 Safe School/School Resource Officers 362,237 4,630,825 Sefe School/School Resource Officers 362,237 4,630,825 Sefe School Frincipal Inservice Training 394,600 15,556,99 School Child Core 1,000,000 1,832,483 Elementary School Foreign Language 2,743,30 2,874,305 Elementary School Foreign Language 2,743,93 2,864,335 Pre-School Projects 49,187,48 47,268,378 Math/Scincer/Computer Plan 35,000 1,300,000 Instructional Technology 11	Public Schools Florida Education Finance Program	\$ 456,234,934	\$ 534,569,316
Instructional Materials	Transportation		14,795,770
Compensatory Education 639,822 2,601,879 Diagnostic and Learning Resource Centers 33,262 134,000 Student Development Services 621,562 672,831 School Volunteer Program 100,000 12,007 PREF (K.3 Improvement) 13,009,151 15,230,461 Writing Skills 590,562 603,446 Summer Inservice Institutes 11,250,000 812,500 Safe Schools School Resource Officers 362,237 4,630,825 Regional Centers of Excellence 425,000 555,699 School Principals Inservice Training 394,060 - Teachers As Advisors 661,32 678,439 Dropout Prevention 8,194,153 459,675.6 Middle Childhood (PRIME) 31,227,205 33,755,539 Merit School 10,000,000 - In-School Child Care 1,500,000 1,389,248 Elementary School Forcign Language 2,754,396 2,684,336 Pre-School Projects 49,187,748 47,268,878 MattyScience/Computer Plan 150,000 30,000	*		
Diagnostic and Learning Resource Centers 33,262 13,40,00 Community Schools 1,300,000 1,300,000 Student Development Services 621,562 672,831 School Volunteer Program 100,000 102,070 PREP (K.3 Improvement) 13,009,151 15,230,461 Writing Skills 590,562 603,446 Summer Inservice Institutes 11,250,000 812,590 Safe Schools School Resource Officers 362,237 4,608,825 Regional Centers of Excellence 425,000 555,699 School Principals Inservice Training 304,060 - Teachers As Advisors 646,132 678,439 Dropout Prevention 8,194,153 4,596,756 Middle Childhoof (PRIME) 31,227,205 33,755,539 Merit School 1,000,000 - - In-School Christer 1,000,000 1,389,248 Elementary School Foreign Language 2,754,396 47,268,878 Math'Science/Computer Plan 35,000 300,000 Instructional Technology 11,000,000 21,84			
Community Schools 1,300,000 1,300,000 Student Development Services 621,562 672,831 School Volunteer Program 100,000 102,070 PREP (K-3 Improvement) 13,069,151 15,230,461 Writing Skills 590,562 603,446 Summer Inservice Institutes 11,250,000 812,500 Safe Schools/School Resource Officers 362,227 4,630,825 Regional Centers of Excellence 425,000 555,699 School Principals Inservice Training 394,660 - Teachers As Advisors 464,6132 678,843 Dropout Prevention 8,194,153 45,966,756 Middle Childhood (PRIME) 31,327,205 33,755,539 Merit Schools 10,000,000 - In-School Child Care 1,500,000 1,389,248 Elementary School Foreign Language 2,754,396 2,684,336 Pre-School Projects 49,187,748 47,268,878 Math/Science/Computer Plan 350,000 300,000 Instructional Technology 11,000,000 2,1480,020 Liter	1 3		
School Volunteer Program 100,000 102,070 PREP (K.5 Improvement) 13,069,151 15,230,461 Writing Skills 590,562 603,446 Summer Inservice Institutes 11,250,000 812,2500 Safe Schools/School Resource Officers 362,227 4,630,825 Regional Centers of Excellence 425,000 555,699 School Principals Inservice Training 394,060 7-4,630,825 7,630,825			
PREP (K-S Improvement)			
Writing Skills 590,562 603,446 Summer Inservice Institutes 11,250,000 812,500 Safe Schools/School Resource Officers 362,237 4,630,825 Regional Centers of Excellence 425,000 555,699 School Principals Inservice Training 394,000 - Teachers As Advisors 646,132 678,439 Dropout Prevention 81,194,153 4,596,756 Middle Childhood (PRIME) 31,327,205 33,375,539 Merit Schools 11,000,000 1,389,248 Elementary School Foreign Language 2,754,396 2,684,336 Pre-School Projects 49,187,748 47,268,878 Math/Science/Computer Plan 350,000 300,000 Instructional Technology 11,900,000 22,1480,020 Middle School Advisement 1976,000 2,846,800 Literacy Centers 300,000 300,000 Curriculum Development and Renewal 335,000 100,000 Education Improvement Grants 225,000 100,000 Restructuring Learning 750,000 1,500,000 <	- Contract of the contract of		
Summer Inservice Institutes 11,250,000 812,500 Safe Schools/School Resource Officers 362,237 4,630,825 Regional Centers of Excellence 425,000 555,699 School Principals Inservice Training 394,060 - Teachers As Advisors 646,132 678,439 Dropout Prevention 8,194,133 4,596,756 Middle Childhood (PRIME) 31,327,205 33,755,539 Merit School Child Care 1,500,000 1,389,248 Elementary School Forcign Language 2,754,396 2,684,336 Pre-School Projects 49,187,748 47,268,878 MathViscience/Computer Plan 350,000 300,000 Instructional Technology 11,000,000 2,1480,020 Middle School Advisement 1975,000 2,248,620 Literacy Centers 300,000 300,000 Curriculum Development and Renewal 335,000 - Education Improvement Grants 225,000 1,000,000 Education Ingressence Gooperation 2,200,000 1,000,000 Restructing Learning 750,000			
Safe Schools/School Resource Officers 362,237 4,630,825 Regional Centers of Excellence 425,000 555,699 School Principals Inservice Training 394,000 - Teachers As Advisors 646,132 678,439 Dropout Prevention 8,194,153 4,596,756 Middle Childhood (PRIME) 31,327,205 33,755,539 Merit Schools 10,000,000 1,389,248 Elementary School Foreign Language 2,754,396 2,684,336 Pre-School Projects 49,187,748 47,268,878 Math/Science/Computer Plan 350,000 300,000 Instructional Technology 11,000,000 2,846,800 Licracy Centers 300,000 300,000 Curriculum Development and Renewal 335,000 1 Licracy Centers 300,000 1,860,000 Curriculum Development and Renewal 255,000 1,000,000 Restructuring Learning 750,000 1,000,000 Model Schools Consortium 2000,000 2,000,000 Internating Learning 2,000,000 2,32,41			
Regional Centers of Excellence 425,000 555,699 School Principals Inservice Training 394,060 78,439 Teachers As Advisors 646,132 678,439 Dropout Prevention 8,194,153 4,596,756 Middle Childhood (PRIME) 31,327,205 33,755,539 Middle Childhood (PRIME) 11,500,000 1,389,248 Elementary School Foreign Language 2,754,336 2,684,336 Pre-School Projects 49,187,748 47,268,878 Math/Science/Computer Plan 350,000 300,000 Instructional Technology 11,000,000 21,480,020 Middle School Advisement 1,976,000 2,846,800 Literacy Centers 300,000 300,000 Curriculum Development and Renewal 335,000 - Education Improvement Grants 225,000 100,000 Education Improvement Grants 225,000 1,000,000 Education Jearning 750,000 1,860,000 Restructuring Learning 750,000 1,860,000 Model Schools Consortium 2,000,000 -			
Teachers As Advisors			
Dropout Prevention S.194,153 3,375,539 Middle Childhood (PRIME) 31,327,205 33,755,539 Merit Schools 10,000,000 1-School Child Care 1,500,000 1,580,248 2,684,336 Pre-School Projects 49,187,748 47,268,878 Math/Science/Computer Plan 350,000 300,000 1,580,248 Math/Science/Computer Plan 350,000 300,000 300,000 Middle School Advisement 1,976,000 2,846,800 Literacy Centers 335,000 1,000,000 2,846,800 Literacy Centers 335,000 1,000,000 2,846,800 Literacy Centers 335,000 1,000,000 2,846,800 Literacy Centers 225,000 100,000 2,000,000 2,	School Principals Inservice Training	394,060	-
Middle Childhood (PRIME) 31,327,205 Merit Schools 10,000,000 In-School Child Care 1,500,000 Elementary School Foreign Language 2,754,396 Pre-School Projects 49,187,748 Math/Science/Computer Plan 350,000 Instructional Technology 11,000,000 Middle School Advisement 1,976,000 Literacy Centers 300,000 Curriculum Development and Renewal 335,000 Education Improvement Grants 225,000 Education Improvement Grants 225,000 Education Eserricular Scooperation 1,280,000 Restructuring Learning 750,000 Model Schools Consortium 2,000,000 International Science Fair 100,000 Governor's Summer Colleges Program 1250,000 Interragency Student Services/Cities in Schools 500,000 High Performace Incentive Program 10,000,000 Panhandle Area Ed Coop 250,000 School Board Training 150,000 Summer Science Teacher Training 500,000 Math & Science Stipends 170,800<			
Merit Schools 10,000,000 1,389,248	•		
In-School Child Care			
Elementary School Projects			
Math/Science/Computer Plan 350,000 21,480,020 Instructional Technology 11,000,000 21,480,020 Middle School Advisement 1,976,000 2,846,800 Literacy Centers 300,000 300,000 Curriculum Development and Renewal 225,000 100,000 Education/Business Cooperation 1,280,000 1,860,000 Restructuring Learning 750,000 1,000,000 Model Schools Consortium 2,000,000 - International Science Fair 100,000 - Governor's Summer Colleges Program 250,000 231,541 Interagency Student Services/Cities in Schools 500,000 - High Performance Incentive Program 10,000,000 2,924,732 Pahnandle Area Ed Coop 250,000 - Summer Science Teacher Training 500,000 - Summer Science Teacher Training 750,000 - Summer Science Stipends 750,000 - School Board Training 750,000 - Sumber Science Stipends 750,000 -			
Instructional Technology	Pre-School Projects	49,187,748	47,268,878
Middle School Advisement 1,976,000 300,000 Literacy Centers 300,000 300,000 Curriculum Development and Renewal 335,000 - Education Improvement Grants 225,000 100,000 Education/Business Cooperation 1,280,000 1,860,000 Restructuring Learning 750,000 1,000,000 Model Schools Consortium 2,000,000 - International Science Fair 100,000 - Governor's Summer Colleges Program 250,000 231,541 Interagency Student Services/Cities in Schools 500,000 - Interagency Student Services/Cities in Schools 500,000 - Interagency Student Services/Cities in Schools 500,000 - High Performance Incentive Program 10,000,000 2,924,732 Panhandle Area Ed Coop 250,000 - School Board Training 500,000 - Summer Science Teacher Training 500,000 - Summer Science Stipends 750,000 - Library Media Materials 10,785,614 10,452,341 <td></td> <td></td> <td></td>			
Literacy Centers			
Curriculum Development and Renewal 335,000 - Education Improvement Grants 225,000 100,000 Education Improvement Grants 1,280,000 1,860,000 Restructuring Learning 750,000 1,000,000 Model Schools Consortium 2,000,000 - International Science Fair 100,000 - Governor's Summer Colleges Program 10,000,000 231,541 Interagency Student Services/Cities in Schools 500,000 - High Performance Incentive Program 10,000,000 2,924,732 Panhandle Area Ed Coop 250,000 - School Board Training 500,000 - Summer Science Teacher Training 500,000 - Summer Science Teacher Training 500,000 500,000 Library Media Materials 10,785,614 10,452,341 Teacher of the Year 9,625 - School Related Person of the Year 9,625 - Slueprint for Career Preparation - 2,329,736 Pre-Teachers and Teacher Education Pilot Projects - 112,500 <td></td> <td></td> <td></td>			
Education Improvement Grants 225,000 1,00,000 Education/Business Cooperation 1,280,000 1,860,000 Restructuring Learning 750,000 1,000,000 Model Schools Consortium 2,000,000 - International Science Fair 100,000 231,541 Interagency Student Services/Cities in Schools 500,000 - High Performance Incentive Program 10,000,000 2,924,732 Panhandle Area Ed Coop 250,000 - School Board Training 105,000 - Summer Science Teacher Training 500,000 - Math & Science Stipends 750,000 500,000 Library Media Materials 10,785,614 10,452,341 Teacher of the Year 9,625 - School Related Person of the Year 9,625 - Blueprint for Career Preparation - 2,329,736 Pre-Teachers and Teacher Education Pilot Projects - 112,500 Total 678,145,713 748,942,205 Community Colleges Community College Program Fund 47,369,298			-
Restructuring Learning			100,000
Model Schools Consortium 1,000,000 1,000,000 1,000,000 1,000,000 2,000,000 2,000,000 2,000,000 1,000,000 2,000,000 1,000,000 2,000,000 1,000,000 2		1,280,000	1,860,000
International Science Fair 100,000 2-1,524 Governor's Summer Colleges Program 250,000 231,541 Interagency Student Services/Cities in Schools 500,000 2-1,500,000 High Performance Incentive Program 10,000,000 2,924,732 Panhandle Area Ed Coop 250,000 1,500,000 250,000 1,500,000			
Governor's Summer Colleges Program			
Interagency Student Services/Cities in Schools			
High Performance Incentive Program 10,000,000 2,924,732 Panhandle Area Ed Coop 250,000 -			231,311
School Board Training			2,924,732
Summer Science Teacher Training 500,000 - Math & Science Stipends 750,000 500,000 Library Media Materials 10,785,614 10,452,341 Teacher of the Year 29,250 - School Related Person of the Year 9,625 - Blueprint for Career Preparation - 2,329,736 Pre-Teachers and Teacher Education Pilot Projects - 112,500 Total 678,145,713 748,942,205 Community Colleges Community College Program Fund 47,369,298 63,833,981 Endowment Matching Fund 2,750,000 2,750,000 26,000 General Office 30,000 160,000 Instructional Equipment 4,841,689 4,841,689 Sunshine State Skills Program 3,931,202 1,506,881 Community College M.I.S. 40,000 - Library Automation 3,000,000 3,000,000 Literacy Centers 400,000 500,000 Deferred Maintenance 2,500,000 2,500,000 Quality Improvements ¹ 3,000,000 2,5	•		-
Math & Science Stipends 750,000 500,000 Library Media Materials 10,785,614 10,452,341 Teacher of the Year 29,250 - School Related Person of the Year 9,625 - Blueprint for Career Preparation - 2,329,736 Pre-Teachers and Teacher Education Pilot Projects - 112,500 Total 678,145,713 748,942,205 Community Colleges Community College Program Fund 47,369,298 63,833,981 Endowment Matching Fund 2,750,000 2,750,000 2,750,000 General Office 30,000 160,000 Instructional Equipment 4,841,689 4,841,689 Sunshine State Skills Program 3,931,202 1,506,881 Community College M.L.S. 40,000 - Library Automation 3,000,000 3,000,000 Literacy Centers 400,000 500,000 Deferred Maintenance 2,500,000 2,500,000 Quality Improvements ¹ 3,000,000 2,500,000 Learning Resource Centers Materials 6,000,000 <td>e e</td> <td></td> <td></td>	e e		
Library Media Materials 10,785,614 10,452,341 Teacher of the Year 29,250 School Related Person of the Year 9,625 Blueprint for Career Preparation - 2,2329,736 Pre-Teachers and Teacher Education Pilot Projects - 1112,500 Total 678,145,713 748,942,205 Community Colleges - 112,500 Community Colleges - 112,500 - 112,500 Community College Program Fund 47,369,298 63,833,981 Endowment Matching Fund 2,750,000 2,750,000 General Office 30,000 160,000 Instructional Equipment 4,841,689 4,841,689 Sunshine State Skills Program 3,931,202 1,506,881 Community College M.I.S. 40,000 - Library Automation 3,000,000 3,000,000 Literacy Centers 400,000 500,000 Deferred Maintenance 2,500,000 2,500,000 Quality Improvements 3,000,000 2,000,000 Learning Resource Centers Materials 6,000,000 6,000,000 Program Reviews 4,515,958 475,000 Technology Transfer Centers 650,000 - Nursing Education Challenge Grant Fund 500,000 800,000 Small and Minority Business Entrepreneurial Center 100,000 - Miami Book Fair International 100,000 100,000 Microcomputer Education for the Disabled - 50,000 Appleton Museum - Central Florida Community College - 194,287 Total 79,728,147 88,711,838 State Universities Education and General Activities 86,581,022 112,540,656 UF - Institute of Food and Agricultural Sciences 3,726,443 3,250,572 UF - Health Center 5,505,659 3,487,178 USF - Medical Center 1,186,034 1,725,358 General Office 35,349,551 18,432,637 Salary Increases 6,433,236 - Teacher Education Centers 2,572,281 2,572,281			
Teacher of the Year 29,250 - School Related Person of the Year 9,625 - Blueprint for Career Preparation - 2,329,736 Pre-Teachers and Teacher Education Pilot Projects - 112,500 Total 678,145,713 748,942,205 Community Colleges - 678,145,713 748,942,205 Community College Program Fund 47,369,298 63,833,981 610,000 2,750,000 3,000,000 3,000,000 3,000,000 3,000,000 3,000,000 2,000,000 2,000,000 2,000,000 2,000,000 2,000,000 2,000,000 2,000,000			
Blueprint for Career Preparation - 2,329,736	•		
Pre-Teachers and Teacher Education Pilot Projects Total	School Related Person of the Year	9,625	-
Total 678,145,713 748,942,205 Community Colleges Community College Program Fund 47,369,298 63,833,981 Endowment Matching Fund 2,750,000 2,750,000 General Office 30,000 160,000 Instructional Equipment 4,841,689 4,841,689 Sunshine State Skills Program 3,931,202 1,506,881 Community College M.I.S. 40,000 - Library Automation 3,000,000 3,000,000 Litracy Centers 400,000 500,000 Deferred Maintenance 2,500,000 2,500,000 Quality Improvements ¹ 3,000,000 2,000,000 Learning Resource Centers Materials 6,000,000 6,000,000 Program Reviews 4,515,958 475,000 Technology Transfer Centers 650,000 - Nursing Education Challenge Grant Fund 500,000 800,000 Small and Minority Business Entrepreneurial Center 100,000 - Miami Book Fair International 100,000 100,000 Appleton Museum - Central Florida Community College <		-	
Community Colleges 47,369,298 63,833,981 Endowment Matching Fund 2,750,000 2,750,000 General Office 30,000 160,000 Instructional Equipment 4,841,689 4,841,689 Sunshine State Skills Program 3,931,202 1,506,881 Community College M.I.S. 40,000 - Library Automation 3,000,000 3,000,000 Library Automation 3,000,000 500,000 Deferred Maintenance 2,500,000 2,500,000 Quality Improvements¹ 3,000,000 2,500,000 Learning Resource Centers Materials 6,000,000 6,000,000 Program Reviews 4,515,958 475,000 Technology Transfer Centers 650,000 - Nursing Education Challenge Grant Fund 500,000 800,000 Small and Minority Business Entrepreneurial Center 100,000 - Miami Book Fair International 100,000 - Microcomputer Education for the Disabled - 50,000 Appleton Museum - Central Florida Community College - 194,287 </td <td></td> <td>-</td> <td></td>		-	
Community College Program Fund 47,369,298 63,833,981 Endowment Matching Fund 2,750,000 2,750,000 General Office 30,000 160,000 Instructional Equipment 4,841,689 4,841,689 Sunshine State Skills Program 3,931,202 1,506,881 Community College M.LS. 40,000 - Library Automation 3,000,000 3,000,000 Literacy Centers 400,000 500,000 Deferred Maintenance 2,500,000 2,500,000 Quality Improvements¹ 3,000,000 2,000,000 Learning Resource Centers Materials 6,000,000 6,000,000 Program Reviews 4,515,958 475,000 Technology Transfer Centers 650,000 - Nursing Education Challenge Grant Fund 500,000 800,000 Small and Minority Business Entrepreneurial Center 100,000 100,000 Miami Book Fair International 100,000 100,000 Microcomputer Education for the Disabled - 50,000 Appleton Museum - Central Florida Community College -	Total	6/8,145,/13	748,942,205
Community College Program Fund 47,369,298 63,833,981 Endowment Matching Fund 2,750,000 2,750,000 General Office 30,000 160,000 Instructional Equipment 4,841,689 4,841,689 Sunshine State Skills Program 3,931,202 1,506,881 Community College M.LS. 40,000 - Library Automation 3,000,000 3,000,000 Literacy Centers 400,000 500,000 Deferred Maintenance 2,500,000 2,500,000 Quality Improvements¹ 3,000,000 2,000,000 Learning Resource Centers Materials 6,000,000 6,000,000 Program Reviews 4,515,958 475,000 Technology Transfer Centers 650,000 - Nursing Education Challenge Grant Fund 500,000 800,000 Small and Minority Business Entrepreneurial Center 100,000 100,000 Miami Book Fair International 100,000 100,000 Microcomputer Education for the Disabled - 50,000 Appleton Museum - Central Florida Community College -	Community Colleges		
General Office 30,000 160,000 Instructional Equipment 4,841,689 4,841,689 Sunshine State Skills Program 3,931,202 1,506,881 Community College M.I.S. 40,000 - Library Automation 3,000,000 3,000,000 Literacy Centers 400,000 500,000 Deferred Maintenance 2,500,000 2,500,000 Quality Improvements ¹ 3,000,000 2,000,000 Learning Resource Centers Materials 6,000,000 6,000,000 Program Reviews 4,515,958 475,000 Technology Transfer Centers 650,000 - Nursing Education Challenge Grant Fund 500,000 800,000 Small and Minority Business Entrepreneurial Center 100,000 - Miami Book Fair International 100,000 - Microcomputer Education for the Disabled - 50,000 Appleton Museum - Central Florida Community College - 194,287 Total 79,728,147 88,711,838 State Universities 86,581,022 112,540,656		47,369,298	63,833,981
Instructional Equipment	Endowment Matching Fund	2,750,000	2,750,000
Sunshine State Skills Program 3,931,202 1,506,881 Community College M.I.S. 40,000 - Library Automation 3,000,000 3,000,000 Literacy Centers 400,000 500,000 Deferred Maintenance 2,500,000 2,500,000 Quality Improvements ¹ 3,000,000 2,000,000 Learning Resource Centers Materials 6,000,000 6,000,000 Program Reviews 4,515,958 475,000 Technology Transfer Centers 650,000 - Nursing Education Challenge Grant Fund 500,000 800,000 Small and Minority Business Entrepreneurial Center 100,000 - Miami Book Fair International 100,000 - Microcomputer Education for the Disabled - 50,000 Appleton Museum - Central Florida Community College - 194,287 Total 79,728,147 88,711,838 State Universities Education and General Activities Education and General Activities State Universities Education and General Activities Food and Agricultural Sciences 3,726,443 3,250,572 UF - Health Center 5,505,659 3,487,178			
Community College M.I.S.	• •		
Library Automation 3,000,000 3,000,000 Literacy Centers 400,000 500,000 Deferred Maintenance 2,500,000 2,500,000 Quality Improvements¹ 3,000,000 2,000,000 Learning Resource Centers Materials 6,000,000 6,000,000 Program Reviews 4,515,958 475,000 Technology Transfer Centers 650,000 - Nursing Education Challenge Grant Fund 500,000 800,000 Small and Minority Business Entrepreneurial Center 100,000 - Miami Book Fair International 100,000 100,000 Microcomputer Education for the Disabled - 50,000 Appleton Museum - Central Florida Community College - 194,287 Total 79,728,147 88,711,838 State Universities Education and General Activities 86,581,022 112,540,656 UF - Institute of Food and Agricultural Sciences 3,726,443 3,250,572 UF - Health Center 5,505,659 3,487,178 USF - Medical Center 1,186,034 1,725,358 General			1,500,661
Deferred Maintenance 2,500,000 2,500,000 Quality Improvements¹ 3,000,000 2,000,000 Learning Resource Centers Materials 6,000,000 6,000,000 Program Reviews 4,515,958 475,000 Technology Transfer Centers 650,000 - Nursing Education Challenge Grant Fund 500,000 800,000 Small and Minority Business Entrepreneurial Center 100,000 - Miami Book Fair International 100,000 100,000 Microcomputer Education for the Disabled - 50,000 Appleton Museum - Central Florida Community College - 194,287 Total 79,728,147 88,711,838 State Universities Education and General Activities 86,581,022 112,540,656 UF - Institute of Food and Agricultural Sciences 3,726,443 3,250,572 UF - Health Center 5,505,659 3,487,178 USF - Medical Center 1,186,034 1,725,358 General Office 35,349,551 18,432,637 Salary Increases 6,433,236 - Teacher Educa			3,000,000
Quality Improvements ¹ 3,000,000 2,000,000 Learning Resource Centers Materials 6,000,000 6,000,000 Program Reviews 4,515,958 475,000 Technology Transfer Centers 650,000 - Nursing Education Challenge Grant Fund 500,000 800,000 Small and Minority Business Entrepreneurial Center 100,000 - Miami Book Fair International 100,000 100,000 Microcomputer Education for the Disabled - 50,000 Appleton Museum - Central Florida Community College - 194,287 Total 79,728,147 88,711,838 State Universities Education and General Activities Education and General Activities Education and General Activities State Universities Full Health Center 5,505,659 3,487,178 USF - Medical Center 1,186,034 1,725,358 USF - Medical Center 1,186,034 1,725,358 General Office 35,349,551 18,432,637 Salary Increases 6,433,236 - Teacher Education Centers 2,572,281 2,572,281	Literacy Centers	400,000	500,000
Learning Resource Centers Materials 6,000,000 6,000,000 Program Reviews 4,515,958 475,000 Technology Transfer Centers 650,000 - Nursing Education Challenge Grant Fund 500,000 800,000 Small and Minority Business Entrepreneurial Center 100,000 - Miami Book Fair International 100,000 100,000 Microcomputer Education for the Disabled - 50,000 Appleton Museum - Central Florida Community College - 194,287 Total 79,728,147 88,711,838 State Universities Education and General Activities 86,581,022 112,540,656 UF - Institute of Food and Agricultural Sciences 3,726,443 3,250,572 UF - Health Center 5,505,659 3,487,178 USF - Medical Center 1,186,034 1,725,358 General Office 35,349,551 18,432,637 Salary Increases 6,433,236 - Teacher Education Centers 2,572,281 2,572,281		2,500,000	2,500,000
Program Reviews 4,515,958 475,000 Technology Transfer Centers 650,000 - Nursing Education Challenge Grant Fund 500,000 800,000 Small and Minority Business Entrepreneurial Center 100,000 - Miami Book Fair International 100,000 100,000 Microcomputer Education for the Disabled - 50,000 Appleton Museum - Central Florida Community College - 194,287 Total 79,728,147 88,711,838 State Universities Education and General Activities 86,581,022 112,540,656 UF - Institute of Food and Agricultural Sciences 3,726,443 3,250,572 UF - Health Center 5,505,659 3,487,178 USF - Medical Center 1,186,034 1,725,358 General Office 35,349,551 18,432,637 Salary Increases 6,433,236 - Teacher Education Centers 2,572,281 2,572,281			
Technology Transfer Centers			
Nursing Education Challenge Grant Fund 500,000 800,000 Small and Minority Business Entrepreneurial Center 100,000 - Miami Book Fair International 100,000 100,000 Microcomputer Education for the Disabled - 50,000 Appleton Museum - Central Florida Community College - 194,287 Total 79,728,147 88,711,838 State Universities Education and General Activities 86,581,022 112,540,656 UF - Institute of Food and Agricultural Sciences 3,726,443 3,250,572 UF - Health Center 5,505,659 3,487,178 USF - Medical Center 1,186,034 1,725,358 General Office 35,349,551 18,432,637 Salary Increases 6,433,236 - Teacher Education Centers 2,572,281 2,572,281	•		4/3,000
Small and Minority Business Entrepreneurial Center 100,000 - Miami Book Fair International 100,000 100,000 Microcomputer Education for the Disabled - 50,000 Appleton Museum - Central Florida Community College - 194,287 Total 79,728,147 88,711,838 State Universities Education and General Activities 86,581,022 112,540,656 UF - Institute of Food and Agricultural Sciences 3,726,443 3,250,572 UF - Health Center 5,505,659 3,487,178 USF - Medical Center 1,186,034 1,725,358 General Office 35,349,551 18,432,637 Salary Increases 6,433,236 - Teacher Education Centers 2,572,281 2,572,281			800,000
Microcomputer Education for the Disabled - 50,000 Appleton Museum - Central Florida Community College - 194,287 Total 79,728,147 88,711,838 State Universities 86,581,022 112,540,656 UF - Institute of Food and Agricultural Sciences 3,726,443 3,250,572 UF - Health Center 5,505,659 3,487,178 USF - Medical Center 1,186,034 1,725,358 General Office 35,349,551 18,432,637 Salary Increases 6,433,236 - Teacher Education Centers 2,572,281 2,572,281			
Appleton Museum - Central Florida Community College - 194,287 Total 79,728,147 88,711,838 State Universities Education and General Activities 86,581,022 112,540,656 UF - Institute of Food and Agricultural Sciences 3,726,443 3,250,572 UF - Health Center 5,505,659 3,487,178 USF - Medical Center 1,186,034 1,725,358 General Office 35,349,551 18,432,637 Salary Increases 6,433,236 - Teacher Education Centers 2,572,281 2,572,281	Miami Book Fair International	100,000	100,000
Total 79,728,147 88,711,838 State Universities Education and General Activities 86,581,022 112,540,656 UF - Institute of Food and Agricultural Sciences 3,726,443 3,250,572 UF - Health Center 5,505,659 3,487,178 USF - Medical Center 1,186,034 1,725,358 General Office 35,349,551 18,432,637 Salary Increases 6,433,236 - Teacher Education Centers 2,572,281 2,572,281			
State Universities Education and General Activities 86,581,022 112,540,656 UF - Institute of Food and Agricultural Sciences 3,726,443 3,250,572 UF - Health Center 5,505,659 3,487,178 USF - Medical Center 1,186,034 1,725,358 General Office 35,349,551 18,432,637 Salary Increases 6,433,236 - Teacher Education Centers 2,572,281 2,572,281			
Education and General Activities 86,581,022 112,540,656 UF - Institute of Food and Agricultural Sciences 3,726,443 3,250,572 UF - Health Center 5,505,659 3,487,178 USF - Medical Center 1,186,034 1,725,358 General Office 35,349,551 18,432,637 Salary Increases 6,433,236 - Teacher Education Centers 2,572,281 2,572,281	10181	17,128,141	00,/11,838
Education and General Activities 86,581,022 112,540,656 UF - Institute of Food and Agricultural Sciences 3,726,443 3,250,572 UF - Health Center 5,505,659 3,487,178 USF - Medical Center 1,186,034 1,725,358 General Office 35,349,551 18,432,637 Salary Increases 6,433,236 - Teacher Education Centers 2,572,281 2,572,281	State Universities		
UF - Health Center 5,505,659 3,487,178 USF - Medical Center 1,186,034 1,725,358 General Office 35,349,551 18,432,637 Salary Increases 6,433,236 - Teacher Education Centers 2,572,281 2,572,281		86,581,022	112,540,656
USF - Medical Center 1,186,034 1,725,358 General Office 35,349,551 18,432,637 Salary Increases 6,433,236 - Teacher Education Centers 2,572,281 2,572,281	e e		
General Office 35,349,551 18,432,637 Salary Increases 6,433,236 - Teacher Education Centers 2,572,281 2,572,281			
Salary Increases 6,433,236 - Teacher Education Centers 2,572,281 2,572,281			
Teacher Education Centers 2,572,281 2,572,281			18,432,03/
			2,572,281
	Total		

1. College Level Academic Skills Test (CLAST)

(continued)

EDUCATIONAL ENHANCEMENT (LOTTERY) TRUST FUND 1989-90 and 1990-91 Appropriations (continued)

	1989-90	1990-91
Other Postsecondary Programs	217 155	
Postsecondary Education Planning Commission Scholarships and Grants	317,155 4,986,200	8,448,056
Auxiliary Learning Aids/PS Handicapped	100,000	1,328,978
College Reach Out Program	794,250	1,200,000
Technological Research & Development Authority	615,800	1,200,000
Gold Seal Diploma Scholar	100,000	-
FSU Professor Exchange	40,000	-
Edward Waters Upgrade	-	250,000
Bethune-Cookman Challenger	-	338,411
Bethune-Cookman College of Education	-	338,411
University of Miami Medical School Minority Affairs	-	143,378
Historically Black Colleges/Universities Library Fund	-	193,378
University of Miami Comprehensive Drug Prevention	-	100,000
Edward Waters - Building Restoration Match		500,000
Total	6,953,405	12,840,612
Oil B 1G :		
Other Programs and Services Florida School for the Deaf and the Blind	12 450	25 207
Other State Services	13,450 18,430,859	25,297
Industry Services	405,702	405,702
Vocational Business Exchange Program	150,000	150,000
New World School of the Arts	289,603	179,603
International Education Linkages	500,000	550,000
Hemispheric Policy Study Center	100,000	-
Centers of Agriculture Enhancement	275,420	62,067
Centers of Automotive Enhancement	60,000	600,000
Basic Skills-Vocational Students	662,000	-
Volunteer Literacy Corps	20,000	-
Computer Integrated Manufacturing	300,000	150,000
Endowment for Cuban-American Studies	1,000,000	-
Education Leadership Fund	7,163	-
Public Broadcasting	4,386,057	999,634
Education Outreach/International Volunteer Program	83,718	-
Florida Endowment for the Humanities	100,000	-
Florida Information Resource Network	4,048,569	-
Government Close Up Program	27,500	-
Management Training Act	1,700,000	-
Education Management Improvement	250,000	280,000
Health Occupations Education Enhancement Humanities Outreach - Tampa	-	289,000 250,000
Total	32,810,041	3,661,303
Total	32,010,041	3,001,303
Fixed Capital Outlay		
Transfer to PECO Trust Fund	49,945,359	-
Transfer to State Infrastructure Trust Fund	150,000,000	-
UF/Biotechnology Center (Planning)	600,000	-
UF/Biotechnology Matching Funds	-	1,550,000
FAU/Davie Campus (s,p,c,e)	2,000,000	-
FIU/Holocaust Center	70,000	-
UF/College of Dentistry Building Completion and Equipment	600,000	-
Sumter County/Bushnell and Wildwood High Schools	150,000	-
Columbia County/Columbia County High School	1,400,000	-
Union County/Roof Repair	700,000	-
K - 12 Capital Outlay Projects	1.750.000	2,405,000
UF/Vet Medicine Teaching Hospital Expansion Phase II	1,750,000	-
UF/Floyd Hall Renovation UF/Library East - Renovation / Restoration	2,021,100	-
USF/Sarasota Caples Project Completion	1,900,000 450,000	-
USF/Center for Economic Education		-
USF/Eye Institute Completion	237,500 360,000	-
USF/Psychiatric Hospital Completion	400,000	-
UWF/Performing Arts Completion	279,950	-
SUS Facility Enhancement Challenge Grants	-	2,065,000
Total	212,863,909	6,020,000
Total Department	\$ 1,151,855,441	\$ 1,002,184,640

EDUCATIONAL ENHANCEMENT (LOTTERY) TRUST FUND 1987-88 and 1988-89 Appropriations

	1987-88	1988-89
Public Schools Florida Education Finance Program	\$ 20,000,000	\$ 183,000,000
School Bus Replacement	5,000,000	-
Council on Environmental Education	-	18,000
PREP (K-3 Improvement)	8,500,000	9,677,414
Summer Inservice Institutes Regional Centers of Excellence	9,925,210	9,725,210 425,000
Dropout Prevention	2,563,000	1,485,000
Middle Childhood (PRIME)	15,000,000	15,000,000
Master Teacher Program	13,113,871	-
Merit Schools	10,000,000	10,000,000
Literacy Centers	300,000	150,000
Pre-School Projects	-	23,050,000
Curriculum Development and Renewal Florida Dropout Identification System	-	235,000
Governor's Summer Colleges Program	-	50,000 250,000
Library Media Materials	- -	5,531,180
Compact Pilot Program	500,000	-
Total	84,902,081	258,596,804
Community Colleges		
Community College Program Fund	2,840,484	15,927,578
Endowment Matching Fund General Office	2,000,000	- 22,400
Instructional Equipment	70,653 5,116,689	23,400 4,846,689
Library Books	1,760,500	4,040,009
Student Articulation System-Administration	72,375	_
Sunshine State Skills Program	3,000,000	3,985,702
Community College M.I.S.	-	40,000
Hispanic Vocational Program	-	100,000
Library Automation	-	310,750
Literacy Centers	400,000	200,000
Deferred Maintenance Quality Improvements	4,900,000	2,000,000 3,337,196
Community College Student Data	-	1,000,020
Learning Resource Centers Materials	-	4,535,240
Program Reviews	-	1,785,000
Total	20,160,701	38,091,575
State Universities		
Education and General Activities	9,561,600	15,818,000
UF-Institute of Food and Agricultural Sciences	1,783,006	830,137
USF-Florida Medical Center	265,403	291,943
University of Florida Health Center General Office	837,054 19,750,000	695,039
Florida Mental Health Institute	57,000	4,600,000
Teacher Education Centers	-	2,572,281
Total	32,254,063	24,807,400
Other Postsecondary Programs		
Scholarships and Grants	-	2,976,200
Auxiliary Learning Aids/PS Handicapped	-	100,000
Enhance Electronics Total	-	<u>512,500</u> 3,588,700
Other Programs and Services		
Truck Drivers Training Program	1,662,500	475,000
Vocational Business Exchange Program	150,000	150,000
International Education Linkages	300,000	-
Hemispheric Policy Study Center	200,000	100,000
Other State Services	-	400,000
Industry Services	-	405,702
Centers of Agriculture Enhancement	-	50,000
Centers of Automotive Enhancement Basic Skills - Vocational Students	-	775,000
Basic Skills - Vocational Students Total	2,312,500	225,000 2,580,702
Fixed Capital Outlay		
Transfer to PECO Trust Fund	4,862,581	-
Total	4,862,581	-
Total Department	\$ 144,491,926	\$ 327,665,181
1 our Department	φ 177,771,720	Ψ 321,003,101

2020-21 PROGRAMS AND PROJECTS FUNDED FROM THE EDUCATIONAL ENHANCEMENT (LOTTERY) TRUST FUND

PUBLIC SCHOOL SYSTEM

CLASSROOMS FIRST AND 1997 SCHOOL CAPITAL OUTLAY BOND PROGRAMS

EETF: Chapter 2020-111, L.O.F., Specific Appropriation 2: \$40,616,014

Funds in Specific Appropriation 2 are for the cash and debt service requirements of the Classrooms First and 1997 School Capital Outlay Bond programs established in chapter 97-384, L.O.F.

Proviso language allows for funds in Specific Appropriation 2 to be transferred using nonoperating budget authority into the Lottery Capital Outlay and Debt Service Trust Fund, pursuant to s. 1013.71, F.S., for the payment of debt service and project expenditures. There is appropriated from the Lottery Capital Outlay and Debt Service Trust Fund an amount sufficient to enable the payment of debt service obligations and projects resulting from these transfers.

During the 20-year period of the 1997 School Capital Outlay Bond Program, over \$2.0 billion in revenue was made available to public school districts for the construction of permanent classroom facilities. See page 33 for the authorized project funding by district. The \$40.6 million appropriation in Specific Appropriation 2 is used to pay the annual debt service obligation on the lottery bonds and to provide cash for projects in districts that elected not to participate in the issuance of bonds. Programs funded from the proceeds are described below.

The Classrooms First Program provided funds to school districts for new construction, removation, remodeling, repair and maintenance of educational facilities. Funds were allocated as follows: 25 percent based on capital outlay full-time equivalent membership, 65 percent based on growth in capital outlay full-time equivalent (FTE) membership and 10 percent based on the "sum of the years' digits" formula in s. 1013.64(1)(a), F.S. Districts could use the cash from their share of the appropriation for new construction, renovation, remodeling, major repair, maintenance of educational facilities or to pay debt service on bonds issued by the state on their behalf for these purposes. Proceeds from such bond issues were expended first to provide permanent classroom facilities.

The Classrooms First Program was initiated to fund or partially fund the construction of new schools and additions to existing schools in order to provide permanent classroom facilities. This program has been funded through the issuance of revenue bonds supported by lottery revenues. Lottery-based funds have been encumbered and/or expended by the public school districts for capital outlay projects including the construction of new schools and additions to existing schools, as well as the renovation and remodeling of existing schools.

Also funded from the proceeds were the School Infrastructure Thrift (SIT) Program awards, the Small County Assistance Program and Effort Index grants. The SIT program provided incentive grants to districts for savings realized through functional, frugal school construction. The Small County Assistance Program provided funds to school districts in counties with a population under 75,000 that had an urgent need for a school facility or major school building expansion, repairs and renovations, but lacked sufficient resources over a three-year period to complete such projects. The Effort Index Grant Program provided grants to assist districts that demonstrated a specified level of local funding and still had a need to build new student stations. The funds for these programs have also been fully disbursed by the Florida Department of Education (FDOE) to the qualifying districts.

CLASS SIZE REDUCTION LOTTERY - CAPITAL OUTLAY PROGRAM

EETF: Chapter 2020-111, L.O.F., Specific Appropriation 3: \$128,652,817

Proviso language allows for funds provided in Specific Appropriation 3 to be transferred using nonoperating budget authority to the Lottery Capital Outlay and Debt Service Trust Fund, pursuant to s. 1013.71, F.S., for the payment of debt service. There is appropriated from the Lottery Capital Outlay and Debt Service Trust Fund an amount sufficient to enable the payment of debt service resulting from these transfers.

Additionally, proviso language sets forth that funds provided in Specific Appropriation 3 are for fiscal year 2020-21 debt service obligations on all bonds authorized pursuant to s. 1013.737, F.S., including any other continuing payments necessary or incidental to the repayment of the bonds. These funds may be used to refinance any or all bond series if it is in the best interest of the state.

The Class Size Reduction Lottery Capital Outlay Program, referred to as the "Classrooms for Kids Program," was established in s. 1013.735, F.S., to provide funding to public school districts for the purpose of meeting constitutional class size reduction requirements. Additionally, the District Effort Recognition Program was established to provide funds to eligible public school districts for capital outlay purposes to reduce class size or for any lawful capital outlay purpose if the class size maximum has been met by a qualifying public school district. The first state appropriation for these programs, in an aggregate amount of \$600,000,000, was approved by the Florida Legislature for fiscal year 2003-04. Additional appropriations of \$654,697,990 for fiscal year 2006-07 and \$650,000,000 for fiscal year 2007-08 were approved by the legislature to fund class size reduction projects. These appropriations were funded through the issuance of revenue bonds supported by lottery revenues, with Specific Appropriation 3 being used to pay the annual debt service obligation on outstanding lottery bonds. Additional funds have not been provided for the program since 2007-08. See page 33 for the authorized bonded project funding by district. For fiscal years 2004-05 and 2005-06, class size reduction appropriations were granted from other revenue sources.

FLORIDA EDUCATION FINANCE PROGRAM

EETF: Chapter 2020-111, L.O.F., Specific Appropriation 8: \$387,832,395

In 1973, the Florida Legislature enacted the Florida Education Finance Program (FEFP) and established the state policy on equalized funding to guarantee to each student in the Florida public education system the availability of programs and services appropriate to his or her educational needs that are substantially equal to those available to any similar student notwithstanding geographic differences and varying local economic factors.

To provide equalization of educational opportunity, the FEFP formula recognizes: (1) varying local property tax bases; (2) varying education program costs; (3) varying costs of living; and (4) varying costs for equivalent educational programs due to sparsity and dispersion of the student population. Section 1011.62, F.S., outlines the formula that must be used to calculate funding through the FEFP.

The FEFP is the primary mechanism for funding the operating costs of Florida school districts. A key feature of the FEFP is that it bases financial support for education upon the individual student participating in a particular educational program rather than upon the number of teachers or classrooms. FEFP funding for school districts is calculated by multiplying the number of FTE students in each of the funded education programs by cost factors to obtain weighted FTE student data. This data is then multiplied by a base student allocation and district cost differential to determine the base funding from state and local FEFP funds.

The FEFP has a total appropriation of \$9,713,794,684 that is funded with \$387,832,395 from the EETF, \$9,148,823,387 from General Revenue and \$177,138,902 from the State School Trust Fund.

CLASS SIZE REDUCTION

EETF: Chapter 2020-111, L.O.F., Specific Appropriation 9: \$103,776,356

These funds are provided to implement the requirements of ss. 1003.03 and 1011.685, F.S. For 2020-21, the class size reduction allocation factor is \$1,301.57 for pre-kindergarten through grade 3, \$887.80 for grades 4 through 8, and \$889.95 for grades 9 through 12. The class size reduction allocation is recalculated based on enrollment through the October 2020 FTE survey, except as provided in s. 1003.03(4), F.S. If the total class size reduction allocation is greater than the appropriation in Specific Appropriations 9 and 93, funds are prorated to the level of the appropriation based on each district's calculated amount. The Commissioner of Education may withhold disbursement of these funds until a district is in compliance with reporting information required for class size reduction implementation.

Class Size Reduction has a total appropriation of \$3,145,795,385 that is funded with \$103,776,356 from the EETF, \$86,161,098 from the State School Trust Fund and \$2,955,857,931 from General Revenue.

WORKFORCE DEVELOPMENT

EETF: Chapter 2020-111, L.O.F., Specific Appropriation 12: \$91,116,464

Funds in Specific Appropriation 12 are provided for school district workforce education programs as defined in s. 1004.02(25), F.S., and are allocated along with other Workforce Development funds in Specific Appropriation 126 as follows:

Alachua \$336,075 Baker \$166,406 Bay \$2,854,566 Bradford \$966,583 Brevard \$3,478,404 Broward \$77,776,734 Calhoun \$79,804 Charlotte \$2,243,283 Citrus \$2,064,261 Clay \$495,645 Collier \$10,017,505 Columbia \$80,670,340 DeSoto \$607,940 Dixie \$69,289 Escambia \$3,840,386 Flagler \$996,068 Franklin \$75,902 Gadsden \$407,392 Glades \$79,216 Gulf \$79,816 Hamilton \$73,672 Hardee \$182,126 Hendry \$419,998 Hernando \$573,537 Hillsborough \$29,207,769 Indian River \$1,007,631 Jackson \$224,766 Jefferson \$82,209 Lafayette \$73,271 <	A1 1	7.5
Bay \$2,854,566 Bradford \$966,583 Brevard \$3,478,404 Broward \$77,776,734 Calhoun \$79,804 Charlotte \$2,243, 283 Citrus \$2,064,261 Clay \$495,645 Collier \$10,017,505 Columbia \$280,199 Miami-Dade \$80,670,340 DeSoto \$607,940 Dixie \$69,289 Escambia \$3,840,386 Flagler \$996,068 Franklin \$75,902 Gadsden \$407,392 Glades \$79,216 Gulf \$79,816 Hamilton \$73,672 Hardee \$182,126 Hendry \$419,998 Hernando \$573,537 Indian River \$1,007,631 Jackson \$224,766 Jefferson \$82,209 Lafayette \$73,271 Lake \$4,755,613 Lee \$9,947,091		
Bradford \$966,583 Brevard \$3,478,404 Broward \$77,776,734 Calhoun \$79,804 Charlotte \$2,243, 283 Citrus \$2,064,261 Clay \$495,645 Collier \$10,017,505 Columbia \$280,199 Miami-Dade \$80,670,340 DeSoto \$607,940 Dixie \$69,289 Escambia \$3,840,386 Flagler \$996,068 Franklin \$75,902 Gadsden \$407,392 Glades \$79,216 Gulf \$79,216 Gulf \$79,816 Hamilton \$73,672 Hardee \$182,126 Hendry \$419,998 Hermando \$573,537 Hillsborough \$52,007,669 Indian River \$1,007,631 Jackson \$22,4766 Jefferson \$82,209 Lafayette \$73,271 Lake \$4,755,613		
Brevard \$3,478,404 Broward \$77,776,734 Calhoun \$79,804 Charlotte \$2,243, 283 Citrus \$2,064,261 Clay \$495,645 Collier \$10,017,505 Columbia \$280,199 Miami-Dade \$80,670,340 DeSoto \$607,940 Dixie \$69,289 Escambia \$3,840,386 Flagler \$996,068 Franklin \$75,902 Gadsden \$407,392 Glades \$79,216 Gulf \$79,216 Hamilton \$73,672 Hardee \$182,126 Hendry \$419,998 Hermando \$573,537 Hillsborough \$520,769 Indian River \$1,007,631 Jackson \$224,766 Jefferson \$82,209 Lafayette \$73,271 Lake \$4,755,613 Lee \$9,947,091 Leon \$6,386,855 <	·	
Broward. \$77,776,734 Calhoun \$79,804 Charlotte \$2,243, 283 Citrus. \$2,064,261 Clay. \$495,645 Collier \$10,017,505 Columbia. \$280,199 Miami-Dade \$80,670,340 DeSoto \$607,940 Dixie \$69,289 Escambia \$3,840,386 Flagler \$996,068 Franklin \$75,902 Gadsden \$407,392 Glades \$79,216 Gulf \$79,816 Hamilton \$73,672 Hardee \$182,126 Hendry \$419,998 Hernando \$573,537 Hillsborough \$29,207,769 Indian River \$1,007,631 Jackson \$224,766 Jefferson \$82,209 Lafayette \$73,271 Lake \$4,755,613 Lee \$9,947,091 Leon \$6,386,855 Liberty \$89,377	•	
Calhoun \$79,804 Charlotte \$2,243, 283 Citrus \$2,064,261 Clay \$495,645 Collier \$10,017,505 Columbia \$280,199 Miami-Dade \$80,670,340 DeSoto \$607,940 Dixie \$69,289 Escambia \$3,840,386 Flagler \$996,068 Franklin \$75,902 Gadsden \$407,392 Glades \$79,216 Gulf \$79,816 Hamilton \$73,672 Hardee \$182,126 Hennando \$573,537 Hernando \$573,537 Indian River \$1,007,631 Jackson \$29,207,769 Indian River \$1,007,631 Jackson \$224,766 Jefferson \$82,209 Lafayette \$73,271 Lake \$4,755,613 Lee \$9,947,091 Leon \$6,386,855 Liberty \$89,377 Madison \$73,087		
Charlotte \$2,243, 283 Citrus \$2,064,261 Clay \$495,645 Collier \$10,017,505 Columbia \$280,199 Miami-Dade \$80,670,340 DeSoto \$607,940 Dixie \$69,289 Escambia \$3,840,386 Flagler \$996,068 Franklin \$75,902 Gadsden \$407,392 Glades \$79,216 Gulf \$79,816 Hamilton \$73,672 Hardee \$182,126 Hendry \$419,998 Hernando \$573,537 Hillsborough \$29,207,769 Indian River \$1,007,631 Jackson \$224,766 Jefferson \$82,209 Lafayette \$73,271 Lake \$4,755,613 Lee \$9,947,091 Leon \$6,386,855 Liberty \$89,377 Madison \$73,087		
Citrus. \$2,064,261 Clay. \$495,645 Collier \$10,017,505 Columbia. \$280,199 Miami-Dade \$80,670,340 DeSoto. \$607,940 Dixie \$69,289 Escambia \$3,840,386 Flagler \$996,068 Franklin \$75,902 Gadsden \$407,392 Glades \$79,216 Gulf \$79,816 Hamilton \$73,672 Hardee \$182,126 Hendry. \$419,998 Hernando \$573,537 Hillsborough \$29,207,769 Indian River \$1,007,631 Jackson \$224,766 Jefferson \$82,209 Lafayette \$73,271 Lake \$4,755,613 Lee \$9,947,091 Leon \$6,386,855 Liberty \$89,377 Madison \$73,087		
Clay \$495,645 Collier \$10,017,505 Columbia \$280,199 Miami-Dade \$80,670,340 DeSoto \$607,940 Dixie \$69,289 Escambia \$3,840,386 Flagler \$996,068 Franklin \$75,902 Gadsden \$407,392 Glades \$79,216 Gulf \$79,816 Hamilton \$73,672 Hardee \$182,126 Hendry \$419,998 Hernando \$573,537 Hillsborough \$29,207,769 Indian River \$1,007,631 Jackson \$224,766 Jefferson \$82,209 Lafayette \$73,271 Lake \$4,755,613 Lee \$9,947,091 Leon \$6,386,855 Liberty \$89,377 Madison \$73,087		
Collier \$10,017,505 Columbia \$280,199 Miami-Dade \$80,670,340 DeSoto \$607,940 Dixie \$69,289 Escambia \$3,840,386 Flagler \$996,068 Franklin \$75,902 Gadsden \$407,392 Glades \$79,216 Gulf \$78,816 Hamilton \$73,672 Hardee \$182,126 Hendry \$419,998 Hernando \$573,537 Hillsborough \$29,207,769 Indian River \$1,007,631 Jackson \$224,766 Jefferson \$82,209 Lafayette \$73,271 Lake \$4,755,613 Lee \$9,947,091 Leon \$6,386,855 Liberty \$89,377 Madison \$73,087		
Columbia \$280,199 Miami-Dade \$80,670,340 DeSoto \$607,940 Dixie \$69,289 Escambia \$3,840,386 Flagler \$996,068 Franklin \$75,902 Gadsden \$407,392 Glades \$79,216 Gulf \$79,816 Hamilton \$73,672 Hardee \$182,126 Hendry \$419,998 Hernando \$573,537 Hillsborough \$29,207,769 Indian River \$1,007,631 Jackson \$224,766 Jefferson \$82,209 Lafayette \$73,271 Lake \$4,755,613 Lee \$9,947,091 Leon \$6,386,855 Liberty \$89,377 Madison \$73,087		
Miami-Dade \$80,670,340 DeSoto \$607,940 Dixie \$69,289 Escambia \$3,840,386 Flagler \$996,068 Franklin \$75,902 Gadsden \$407,392 Glades \$79,216 Gulf \$79,816 Hamilton \$73,672 Hardee \$182,126 Hendry \$419,998 Hernando \$573,537 Hillsborough \$29,207,769 Indian River \$1,007,631 Jackson \$224,766 Jefferson \$82,209 Lafayette \$73,271 Lake \$4,755,613 Lee \$9,947,091 Leon \$6,386,855 Liberty \$89,377 Madison \$73,087		
DeSoto \$607,940 Dixie \$69,289 Escambia \$3,840,386 Flagler \$996,068 Franklin \$75,902 Gadsden \$407,392 Glades \$79,216 Gulf \$79,816 Hamilton \$73,672 Hardee \$182,126 Hendry \$419,998 Hernando \$573,537 Hillsborough \$29,207,769 Indian River \$1,007,631 Jackson \$224,766 Jefferson \$82,209 Lafayette \$73,271 Lake \$4,755,613 Lee \$9,947,091 Leon \$6,386,855 Liberty \$89,377 Madison \$73,087	Columbia\$280,19)9
Dixie \$69,289 Escambia \$3,840,386 Flagler \$996,068 Franklin \$75,902 Gadsden \$407,392 Glades \$79,216 Gulf \$79,816 Hamilton \$73,672 Hardee \$182,126 Hendry \$419,998 Hernando \$573,537 Hillsborough \$29,207,769 Indian River \$1,007,631 Jackson \$224,766 Jefferson \$82,209 Lafayette \$73,271 Lake \$4,755,613 Lee \$9,947,091 Leon \$6,386,855 Liberty \$89,377 Madison \$73,087	Miami-Dade	10
Escambia \$3,840,386 Flagler \$996,068 Franklin \$75,902 Gadsden \$407,392 Glades \$79,216 Gulf \$79,816 Hamilton \$73,672 Hardee \$182,126 Hendry \$419,998 Hernando \$573,537 Hillsborough \$29,207,769 Indian River \$1,007,631 Jackson \$224,766 Jefferson \$82,209 Lafayette \$73,271 Lake \$4,755,613 Lee \$9,947,091 Leon \$6,386,855 Liberty \$89,377 Madison \$73,087	DeSoto\$607,94	10
Flagler \$996,068 Franklin \$75,902 Gadsden \$407,392 Glades \$79,216 Gulf \$79,816 Hamilton \$73,672 Hardee \$182,126 Hendry \$419,998 Hernando \$573,537 Hillsborough \$29,207,769 Indian River \$1,007,631 Jackson \$224,766 Jefferson \$82,209 Lafayette \$73,271 Lake \$4,755,613 Lee \$9,947,091 Leon \$6,386,855 Liberty \$89,377 Madison \$73,087	Dixie\$69,28	39
Franklin \$75,902 Gadsden \$407,392 Glades \$79,216 Gulf \$79,816 Hamilton \$73,672 Hardee \$182,126 Hendry \$419,998 Hernando \$573,537 Hillsborough \$29,207,769 Indian River \$1,007,631 Jackson \$224,766 Jefferson \$82,209 Lafayette \$73,271 Lake \$4,755,613 Lee \$9,947,091 Leon \$6,386,855 Liberty \$89,377 Madison \$73,087	Escambia	36
Gadsden \$407,392 Glades \$79,216 Gulf \$79,816 Hamilton \$73,672 Hardee \$182,126 Hendry \$419,998 Hernando \$573,537 Hillsborough \$29,207,769 Indian River \$1,007,631 Jackson \$224,766 Jefferson \$82,209 Lafayette \$73,271 Lake \$4,755,613 Lee \$9,947,091 Leon \$6,386,855 Liberty \$89,377 Madison \$73,087	Flagler	68
Glades \$79,216 Gulf \$79,816 Hamilton \$73,672 Hardee \$182,126 Hendry \$419,998 Hernando \$573,537 Hillsborough \$29,207,769 Indian River \$1,007,631 Jackson \$224,766 Jefferson \$82,209 Lafayette \$73,271 Lake \$4,755,613 Lee \$9,947,091 Leon \$6,386,855 Liberty \$89,377 Madison \$73,087	Franklin)2
Gulf \$79,816 Hamilton \$73,672 Hardee \$182,126 Hendry \$419,998 Hernando \$573,537 Hillsborough \$29,207,769 Indian River \$1,007,631 Jackson \$224,766 Jefferson \$82,209 Lafayette \$73,271 Lake \$4,755,613 Lee \$9,947,091 Leon \$6,386,855 Liberty \$89,377 Madison \$73,087	Gadsden\$407,39	92
Hamilton\$73,672Hardee\$182,126Hendry\$419,998Hernando\$573,537Hillsborough\$29,207,769Indian River\$1,007,631Jackson\$224,766Jefferson\$82,209Lafayette\$73,271Lake\$4,755,613Lee\$9,947,091Leon\$6,386,855Liberty\$89,377Madison\$73,087	Glades	6
Hardee\$182,126Hendry\$419,998Hernando\$573,537Hillsborough\$29,207,769Indian River\$1,007,631Jackson\$224,766Jefferson\$82,209Lafayette\$73,271Lake\$4,755,613Lee\$9,947,091Leon\$6,386,855Liberty\$89,377Madison\$73,087	Gulf	6
Hendry\$419,998Hernando\$573,537Hillsborough\$29,207,769Indian River\$1,007,631Jackson\$224,766Jefferson\$82,209Lafayette\$73,271Lake\$4,755,613Lee\$9,947,091Leon\$6,386,855Liberty\$89,377Madison\$73,087	Hamilton	72
Hernando\$573,537Hillsborough\$29,207,769Indian River\$1,007,631Jackson\$224,766Jefferson\$82,209Lafayette\$73,271Lake\$4,755,613Lee\$9,947,091Leon\$6,386,855Liberty\$89,377Madison\$73,087	Hardee	26
Hillsborough\$29,207,769Indian River\$1,007,631Jackson\$224,766Jefferson\$82,209Lafayette\$73,271Lake\$4,755,613Lee\$9,947,091Leon\$6,386,855Liberty\$89,377Madison\$73,087	Hendry\$419,99	8
Indian River \$1,007,631 Jackson \$224,766 Jefferson \$82,209 Lafayette \$73,271 Lake \$4,755,613 Lee \$9,947,091 Leon \$6,386,855 Liberty \$89,377 Madison \$73,087	•	
Indian River \$1,007,631 Jackson \$224,766 Jefferson \$82,209 Lafayette \$73,271 Lake \$4,755,613 Lee \$9,947,091 Leon \$6,386,855 Liberty \$89,377 Madison \$73,087	Hillsborough	59
Jefferson \$82,209 Lafayette \$73,271 Lake \$4,755,613 Lee \$9,947,091 Leon \$6,386,855 Liberty \$89,377 Madison \$73,087	Indian River	31
Lafayette \$73,271 Lake \$4,755,613 Lee \$9,947,091 Leon \$6,386,855 Liberty \$89,377 Madison \$73,087	Jackson\$224,76	56
Lafayette \$73,271 Lake \$4,755,613 Lee \$9,947,091 Leon \$6,386,855 Liberty \$89,377 Madison \$73,087	Jefferson\$82,20)9
Lake		
Lee \$9,947,091 Leon \$6,386,855 Liberty \$89,377 Madison \$73,087	·	
Leon \$6,386,855 Liberty \$89,377 Madison \$73,087		
Liberty		
Madison\$73,087		
·	·	
Manatee	Manatee	
Marion		
Martin		

Monroe	\$609,617
Nassau	\$646,119
Okaloosa	\$2,223,670
Orange	\$31,942,536
Osceola	\$6,731,307
Palm Beach	
Pasco	\$3,111,881
Pinellas	\$25,958,745
Polk	\$7,590,670
Saint Johns	\$4,039,530
Santa Rosa	\$2,201,116
Sarasota	\$8,276,099
Sumter	\$184,581
Suwannee	\$853,532
Taylor	\$1,168,522
Union	
Wakulla	\$89,546
Walton	\$1,129,182
Washington	

Section 1004.02(25), F.S. – "Workforce education" means adult general education or career education and may consist of a continuing workforce education course or a program of study leading to an occupational completion point, a career certificate, an applied technology diploma or a career degree.

Workforce Development has a total appropriation of \$372,356,891 that is funded with \$91,116,464 from the EETF and \$281,240,427 from General Revenue.

FLORIDA COLLEGES

FIXED CAPITAL OUTLAY DEBT SERVICE

EETF: Chapter 2020-111, L.O.F., Specific Appropriation 4: \$6,648,150

Funds in Specific Appropriation 4 for educational facilities are provided for debt service requirements associated with bond proceeds from the Lottery Capital Outlay and Debt Service Trust Fund included in Specific Appropriations 17 and 17A of Chapter 2012-118, L.O.F., authorized pursuant to s. 1013.737, F.S. Funds in Specific Appropriation 4 shall be transferred, using nonoperating budget authority, to the Lottery Capital Outlay and Debt Service Trust Fund. There is hereby appropriated from the Lottery Capital Outlay and Debt Service Trust Fund an amount sufficient to enable the payment of debt service resulting from these transfers.

From the funds provided in Specific Appropriation 4, \$4,593,792 shall be allocated to pay for fixed capital outlay debt service attributed to Florida colleges (\$2,054,358 is allocated to pay for fixed capital outlay debt service attributed to state universities).

FLORIDA COLLEGE LOTTERY FUNDS

EETF: Chapter 2020-111, L.O.F., Specific Appropriation 14: \$168,247,219

Funds provided in Specific Appropriation 14 shall be allocated as follows:

Eastern Florida State College	\$6,486,585
Broward College	\$12,890,508
College of Central Florida	
Chipola College	\$2,160,479
Daytona State College	\$7,961,966
Florida SouthWestern State College	\$4,812,670
Florida State College at Jacksonville	\$11,842,730
The College of the Florida Keys	\$973,576
Gulf Coast State College	\$3,252,591
Hillsborough Community College	\$8,124,748
Indian River State College	\$7,040,265
Florida Gateway College	\$2,067,574
Lake-Sumter State College	\$1,968,738
State College of Florida, Manatee-Sarasota	\$3,309,960
Miami Dade College	\$26,669,758
North Florida College	\$1,079,289
Northwest Florida State College	\$2,939,956
Palm Beach State College	\$8,401,389
Pasco-Hernando State College	\$3,883,985
Pensacola State College	\$5,220,154
Polk State College	
Saint Johns River State College	
Saint Petersburg College	\$10,481,424
Santa Fe College	· · ·
Seminole State College of Florida	\$5,395,543
South Florida State College	
Tallahassee Community College	
Valencia College	\$9,052,905

The Florida College System Program Fund has a total appropriation of \$1,244,415,232 that is funded with \$168,247,219 from the EETF and \$1,076,168,013 from General Revenue.

STATE UNIVERSITIES

FIXED CAPITAL OUTLAY DEBT SERVICE

EETF: Chapter 2020-111, L.O.F., Specific Appropriation 4: \$6,648,150

Funds in Specific Appropriation 4 for educational facilities are provided for debt service requirements associated with bond proceeds from the Lottery Capital Outlay and Debt Service Trust Fund included in Specific Appropriations 17 and 17A of chapter 2012-118, L.O.F., authorized pursuant to s. 1013.737, F.S. Funds in Specific Appropriation 4 shall be transferred, using nonoperating budget authority, to the Lottery Capital Outlay and Debt Service Trust Fund. There is hereby appropriated from the Lottery Capital Outlay and Debt Service Trust Fund an amount sufficient to enable the payment of debt service resulting from these transfers.

From the funds provided in Specific Appropriation 4, \$2,054,358 shall be allocated to pay for fixed capital outlay debt service for state universities (\$4,593,792 is allocated to pay for fixed capital outlay debt service for Florida colleges).

STATE UNIVERSITY SYSTEM

EETF: Chapter 2020-111, L.O.F., Specific Appropriation 15: \$391,242,752, Specific Appropriation 16: \$17,079,571, Specific Appropriation 17: \$12,740,542, Specific Appropriation 18: \$7,898,617, Specific Appropriation 19: \$824,574

Funds in chapter 2020-111, L.O.F., Specific Appropriations 15 through 19 shall be expended in accordance with operating budgets that must be approved by each university's board of trustees.

The following Educational and General Activities allocations reflect chapter 2020-111, L.O.F., Specific Appropriation 15:

University of Florida	\$71,928,294
Florida State University	
Florida A&M University	\$22,663,971
University of South Florida	\$53,504,957
University of South Florida, St. Petersburg	\$2,370,094
University of South Florida, Sarasota/Manatee	\$2,044,903
Florida Atlantic University	\$31,914,300
University of West Florida	\$12,055,846
University of Central Florida	\$55,049,698
Florida International University	\$47,112,911
University of North Florida	\$19,590,528
Florida Gulf Coast University	\$10,919,250
New College of Florida	\$1,596, 249
Florida Polytechnic University	\$436,403

In addition, the EETF supports the following university programs:

Institute of Food and Agricultural Science – Chapter 2020-111, L.O.F., Specific Appropriation 16: \$17,079,571

University of South Florida Medical Center – Chapter 2020-111, L.O.F., Specific Appropriation 17: \$12,740,542

University of Florida Health Center – Chapter 2020-111, L.O.F., Specific Appropriation 18: \$7,898,617

Florida State University Medical School – Chapter 2020-111, L.O.F., Specific Appropriation 19: \$824,574

Educational and General Activities has a total appropriation of \$4,495,958,561. Of this total, \$391,242,752 is from the EETF, \$2,307,859,055 is from General Revenue, \$1,791,677,200 is from the Education/General Student & Other Fees Trust Fund and \$5,179,554 is from the Phosphate Research Trust Fund.

The Institute of Food and Agricultural Science has a total appropriation of \$170,247,148 that is funded partially by \$17,079,571 from the EETF and partially by \$153,167,577 from General Revenue.

The University of South Florida Medical Center has a total appropriation of \$146,648,862. Of this total, \$12,740,542 is from the Educational Enhancement Trust Fund, \$65,542,305 is from the Education/General Student & Other Fees Trust Fund and \$68,366,015 is from General Revenue.

The University of Florida Health Center has a total appropriation of \$152,748,178. Of this total, \$7,898,617 is from the EETF, \$37,517,537 is from the Education/General Student & Other Fees Trust Fund and \$106,682,231 is from General Revenue.

The Florida State University Medical School has a total appropriation of \$50,957,530. Of this total, \$824,574 is from the EETF, \$14,898,434 is from the Education/General Student & Other Fees Trust Fund and \$35,060,136 is from General Revenue.

Note: The detail above includes University System life and health insurance adjustments from Administered Funds.

STUDENT FINANCIAL AID

FLORIDA'S BRIGHT FUTURES SCHOLARSHIP PROGRAM

EETF: Chapter 2020-111, Specific Appropriation 6: \$651,776,770

The Florida Bright Futures Scholarship Program serves students graduating from Florida high schools, home education students, General Education Development students and certain out-of-state students who merit recognition of high academic achievement and enroll in an eligible Florida public or private postsecondary education institution within three years of graduation from high school.

The Bright Futures Scholarship Program consists of four types of awards: the Florida Academic Scholars award, the Florida Medallion Scholars award, the Florida Gold Seal Vocational Scholarship award and the Florida Gold Seal Cape Scholarship. Section 1009.53, F.S., describes the provisions of the scholarship program. There were 111,957 students who received funding for a Bright Futures Scholarship in 2019-20.

In 2020-21, Florida Academic Scholars shall receive an award equal to 100 percent of tuition and applicable fees, and an additional \$300 each fall and spring semester for textbooks and college-related expenses, for up to five years for a maximum of 120 semester hours (or equivalent) toward the completion of a certificate or a first baccalaureate degree.

Medallion Scholars shall receive an award equal to the amount necessary to pay 75 percent of tuition and applicable fees, for up to five years for a maximum of 120 semester hours (or equivalent) toward the completion of a certificate or a first baccalaureate degree.

For Florida Gold Seal Vocational Scholars and Florida Career and Professional Education (CAPE) Vocational Scholars, the award per credit hour or credit hour equivalent for the 2020-21 academic year shall be as follows:

Gold Seal Vocational Scholars and CAPE Vocat	tional Scholars
Career Certificate Program	\$39
Applied Technology Diploma Program	\$39
Technical Degree Education Program	\$48
Gold Seal CAPE Vocational Scholars Bachelor of Science Program with States Articulation Agreement Florida College System Bachelor of App Science Program	\$48 lied

The additional stipend for Top Scholars shall be \$44 per credit hour. A Top Scholar is a disbursed Florida Academic Scholar in each school district who is awarded an additional per credit hour award for fall and spring. Academic Scholars who attend in the fall

following high school graduation are ranked based on the product of their Bright Futures weighted GPA and their best college entrance exam score.

STUDENT FINANCIAL AID

EETF: Chapter 2020-111, L.O.F., Specific Appropriation 7: \$72,255,668

The funds in Specific Appropriation 7 are for the Florida Student Assistance Grant (FSAG) public full-time and part-time student grant programs.

The funds in Specific Appropriation 7 are allocated with funds in Specific Appropriation 74 pursuant to the following guidelines:

FSAG – Public Full- and Part-Time	\$235,293,171
FSAG – Private	\$23,739,177
FSAG – Postsecondary	\$6,791,473
FSAG – Career Education	
Children/Spouses of Deceased/Disabled Veterans	\$8,432,576
Florida Work Experience	
Rosewood Family Scholarships	
Florida Farmworker Scholarships	
Total	·

From the funds provided in Specific Appropriations 7 and 74, the maximum grant to any student from the Florida Public, Private, Career Education and Postsecondary Assistance Grant Programs shall be \$3,260.

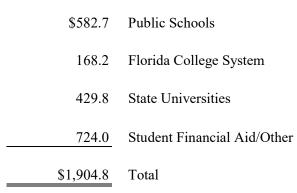
Institutions that received state funds in fiscal year 2019-20 for student scholarships or grants administered by the Office of Student Financial Assistance shall report the following two reports in a format prescribed by the FDOE, both due by December 1, 2020: (1) federal loan information, including the total federal loan amounts disbursed and the total number of students who received federal loans; and (2) student-level data for all grants, scholarships, and awards to students who apply for and/or receive state-funded tuition assistance and aid.

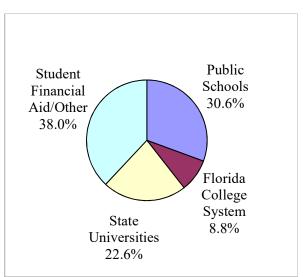
Student Financial Aid has a total appropriation of \$281,021,887. Of this total, \$72,255,668 is from the EETF, \$100,000 is from the Federal Grants Trust Fund and \$208,666,219 is from General Revenue.

EDUCATIONAL ENHANCEMENT (LOTTERY) TRUST FUND AND TOTAL OPERATING FUNDS FOR EDUCATION 2020-21 Legislative Session

Funds from this year's lottery account for 2.6 percent of Florida's total public school education operating budget and 6.4 percent of the combined total operating budgets of the public schools, the florida college system and the state universities. This analysis includes funds from the General Appropriations Act as passed by the Florida Legislature, but excludes fixed capital outlay funds.

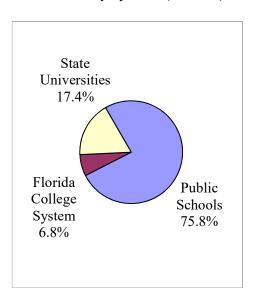
2020-21 Educational Enhancement Trust Fund Appropriations for Operations (millions)





2020-21 Operating Funds and Student Tuition for Educational Delivery Systems (millions)

\$22,504.7	Public Schools (General Revenue, State School Fund, Lottery and Local)
2,006.5	Florida College System (General Revenue, Lottery and Fees)
5,176.0	State Universities ⁽¹⁾ (General Revenue, Lottery and Fees)
\$29,687.2	Total



Based on an average daily operating cost of \$118.4 million, the \$582.7 million in lottery funds available to public schools would operate the public schools for approximately five days.

⁽¹⁾ Includes University System health and life insurance benefits funded from Administered Funds.

2020-21 Educational Enhancement (Lottery) Trust Fund Allocations for Operations 1

		Estimated	Class Size				2019-20	
		School Recognition/	Reduction	Workforce	Florida	State	Bright Futures	
	<i>a</i> .	Discretionary K-12 ²	Operating ²	Development	Colleges	Universities -5-	Disbursements ^{2,3}	Total
1	County Alachua	-1- \$ -	-2- \$ 1,065,035	-3- \$ 131,179	-4- \$ 4,901,725	-5- \$71,928,294	-6- \$ 9,196,304	-7- \$ 87,222,537
2	Baker		172,837	40,720	3 4,901,723	3/1,920,294	624,238	837,795
3	Bay	-	906,892	698,518	3,252,591	_	4,224,937	9,082,938
4	Bradford	-	103,771	236,525	-, - ,	-	132,216	472,512
5	Brevard	-	2,637,446	851,172	6,486,585	_	20,478,301	30,453,504
6	Broward	-	10,026,297	19,032,120	12,890,508	-	74,781,332	116,730,257
7	Calhoun	-	69,577	19,528	-	-	250,533	339,638
8	Charlotte	-	557,852	548,936	-	-	3,074,731	4,181,519
9	Citrus	-	525,039	505,129	-	-	2,431,862	3,462,030
10	Clay	-	1,372,629	121,285	-	-	8,900,504	10,394,418
11	Collier	-	1,849,277	2,451,303	-	-	10,326,760	14,627,340
12	Columbia	-	351,642	68,565	2,067,574	-	848,095	3,335,876
13	Dade	-	12,741,528	19,740,191	26,669,758	47,112,911	74,521,325	180,785,713
14 15	DeSoto	-	170,765	148,764	-	-	228,059	547,588
16	Dixie Duval	-	76,643 4,892,298	16,955	11,842,730	19,590,528	66,746 25,052,795	160,344 61,378,351
17	Escambia	_	1,409,081	939,750	5,220,154	12,055,846	5,555,455	25,180,286
18	Flagler	_	430,606	243,740	5,220,154	12,033,040	1,869,192	2,543,538
19	Franklin	_	42,586	18,573	-	_	67,980	129,139
20	Gadsden	-	168,107	99,690	-	_	150,328	418,125
21	Gilchrist	-	100,808	-	-	-	190,437	291,245
22	Glades	-	66,057	19,384	-	-	69,675	155,116
23	Gulf	-	65,117	19,531	-	-	200,321	284,969
24	Hamilton	-	51,346	18,028	-	-	42,618	111,992
25	Hardee	-	172,697	44,567	-	-	268,759	486,023
26	Hendry	-	253,183	102,774	-	-	390,891	746,848
27	Hernando	-	801,808	140,346	-	-	2,996,450	3,938,604
28	Highlands	-	412,866	-	2,422,780	-	1,276,736	4,112,382
29	Hillsborough	-	8,123,198	7,147,199	8,124,748	53,504,957	53,052,898	129,953,000
30	Holmes	-	101,827	-	-		290,644	392,471
31	Indian River	-	633,551	246,569	-	-	3,634,468	4,514,588
32	Jackson	-	207,384	55,001	2,160,479	-	585,679	3,008,543
33	Jefferson Lafayette	-	27,528	20,117	-	-	177,358	225,003
35	Latayette	-	39,170 1,624,553	17,930 1,163,708	1,968,738	-	154,501 6,657,468	211,601 11,414,467
36	Lee	_	3,524,828	2,434,073	4,812,670	10,919,250	17,256,529	38,947,350
37	Leon		1,284,168	1,562,876	4,811,587	82,719,319	10,523,262	100,901,212
38	Levy	_	187,257	1,502,070	-	-	314,659	501,916
39	Liberty	-	42,497	21,871	-	_	44,559	108,927
40	Madison	-	81,404	17,884	1,079,289	-	158,785	1,337,362
41	Manatee	-	1,793,135	2,316,210	3,309,960	-	8,426,489	15,845,794
42	Marion	-	1,522,275	970,173	3,554,423	-	6,936,147	12,983,018
43	Martin	-	711,687	271,422	-	-	5,962,996	6,946,105
44	Monroe	-	325,865	149,174	973,576	-	1,844,902	3,293,517
45	Nassau	-	447,537	158,107	-		2,281,065	2,886,709
46	Okaloosa	-	1,171,402	544,136	2,939,956	-	6,721,300	11,376,794
47	Okeechobee	-	226,806				363,549	590,355
48	Orange	-	7,895,658	7,816,401	9,052,905	55,049,698	46,482,999	126,297,661
49	Osceola	-	2,524,934	1,647,164	- 0.401.200	-	6,881,508	11,053,606
	Palm Beach	-	7,446,029	4,329,506	8,401,389	31,914,300	55,914,681	108,005,905
	Pasco Pinellas	-	2,783,365	761,483 6 352 156	3,883,985	2,370,094	14,570,815	21,999,648
	Pinellas Polk	_	3,590,807	6,352,156	10,481,424	436,403	25,861,511	48,655,992 21,387,257
	Poik Putnam	_	3,850,431 364,218	1,857,452	3,889,855 2,650,056	436,403	11,353,116 842,248	3,856,522
55	St. Johns	_	1,619,083	988,481	2,030,030	-	16,862,837	19,470,401
56		-	1,533,627	700,401	7,040,265		5,080,218	13,654,110
57	Santa Rosa	_	1,033,478	538,617	-	_	6,008,831	7,580,926
58	Sarasota	_	1,622,606	2,025,178	-	3,641,152	13,972,020	21,260,956
59	Seminole	-	2,394,260	-	5,395,543	-	23,168,356	30,958,159
60	Sumter		305,346	45,167		-	1,204,568	1,555,081
61	Suwannee	-	194,213	208,861	-	-	524,303	927,377
62	Taylor	-	90,164	285,940	-	-	195,636	571,740
63	Union	-	80,876	19,253	-	-	246,583	346,712
64	Volusia	-	2,204,373	-	7,961,966	-	10,528,454	20,694,793
65	Wakulla	-	179,586	21,912	-	-	677,686	879,184
66	Walton	-	371,814	276,313	-	-	1,114,074	1,762,201
67	Washington	-	121,626	588,857	-	-	188,903	899,386

TOTAL - \$ 103,776,356 \$ 91,116,464 \$ 168,247,219 \$ 391,242,752 \$ 615,284,186 \$ 1,369,666,977

Excludes fixed capital outlay appropriations.
 Categories exclude allocations for the Florida Virtual School.
 The Bright Futures Scholarship Program county allocations in this table do not include the funds for the Florida School for the Deaf and the Blind, Adult High School or non-Florida schools cited on page 36. The SUS Lab School funds are included for the county in which the school is located.

EDUCATIONAL ENHANCEMENT (LOTTERY) TRUST FUND¹

Bright Futures Scholarship Program
Student Disbursments by County and Year (Public and Private High Schools)

County	1997-98	1998-99	1999-00	2000-01	2001-02	2002-03	2003-04	2004-05	2005-06
	-1-	-2-	-3-	-4-	-5-	-6-	-7-	-8-	-9-
1 Alachua	\$ 1,347,089	\$ 1,735,957	\$ 2,419,660	\$ 3,017,815	\$ 3,140,297		\$ 3,998,520	\$ 4,342,048	\$ 4,947,96
2 Baker 3 Bay	83,026 735,966	112,042 964,113	177,874 1,391,772	202,328 1,679,662	222,784 1,859,334	245,992 2,000,760	234,237 2,269,869	255,448 2,535,202	298,83 2,842,35
4 Bradford	85,605	104,397	148,873	189,545	189,389	201,317	2,209,809	2,333,202	269,64
5 Brevard	2,779,957	3,875,196	5,326,066	6,536,924	7,215,950	8,177,362	9,834,330	11,355,967	12,768,04
6 Broward	7,219,156	9,856,386	14,370,834	18,396,544	19,416,298	22,766,345	26,513,300	31,126,254	35,737,96
7 Calhoun	88,230	98,585	107,547	132,206	148,986	163,880	197,344	197,616	237,77
8 Charlotte	663,433	853,579	1,174,276	1,480,365	1,525,018	1,723,884	1,888,654	2,090,769	2,420,90
9 Citrus	552,051	703,449	947,878	1,064,724	1,078,390	1,248,233	1,371,816	1,664,560	1,767,91
10 Clay	933,191	1,268,570	1,660,511	2,056,382	2,121,718	2,482,637	2,833,265	3,393,281	3,878,79
11 Collier	785,516	1,125,212	1,592,476	2,189,114	2,320,174	2,782,066	3,526,927	4,099,754	4,636,22
12 Columbia	225,907	299,878	374,477	451,911	459,868	516,513	622,156	692,303	754,90
13 Miami-Dade	5,959,260	8,788,434	13,176,073	17,325,935	18,512,256	21,623,555	25,324,415	29,180,784	32,961,81
14 De Soto	67,607	96,661	138,592	166,199	168,678	214,340	271,688	294,700	281,67
15 Dixie	28,912	35,625	54,622	70,372	73,893	79,567	112,507	132,439	126,21
16 Duval 17 Escambia	3,221,474 1,304,987	4,366,782 1,774,099	5,998,727 2,504,545	7,494,197 3,173,431	7,973,862 3,233,005	9,275,408 3,721,807	10,660,463 4,078,647	12,076,124 4,366,174	13,729,20 4,843,88
18 Flagler	251,606	319,408	426,454	463,982	488,945	548,740	637,328	797,543	1,004,87
19 Franklin	30,333	44,259	56,320	74,697	55,871	42,589	52,835	45,215	41,61
20 Gadsden	55,546	93,355	150,156	184,349	172,150	194,973	195,499	232,340	256,13
21 Gilchrist	79,331	107,196	139,386	154,755	154,365	164,404	169,611	194,705	236,47
22 Glades	9,154	14,924	26,442	31,060	34,958	47,758	40,102	47,366	47,48
23 Gulf	90,517	109,234	121,334	144,629	138,688	145,624	183,266	178,522	218,15
24 Hamilton	37,114	46,193	55,909	62,794	61,463	69,197	70,261	54,999	68,45
25 Hardee	110,892	161,793	257,459	290,457	233,751	243,038	239,384	267,161	307,40
26 Hendry	100,878	146,344	201,738	257,912	265,175	313,171	367,073	376,990	387,73
27 Hernando	531,603	673,396	966,957	1,142,994	1,194,987	1,357,534	1,513,073	1,733,010	1,937,20
28 Highlands	368,383	475,355	612,811	717,311	725,586	713,200	821,164	849,256	935,81
29 Hillsborough	6,129,055	7,766,340	10,384,330	12,647,526	13,314,874	15,190,627	17,978,984	20,331,933	23,246,55
30 Holmes	89,894	107,192	168,056	198,126	203,065	236,503	241,760	254,834	290,89
31 Indian River	345,522	533,284	769,577	1,046,731	1,130,015	1,342,848	1,578,816	1,771,528	1,991,5
32 Jackson	262,524	353,206	490,896	530,223	556,091	574,338	625,487	598,433	649,78
33 Jefferson	49,557 38,596	64,080 43,269	80,721 71,739	75,876 84,978	70,167 82,873	94,421 87,617	126,200 77,107	137,517 106,031	145,98 95,28
34 Lafayette 35 Lake	804,446	1,058,982	1,433,424	1,758,517	1,861,212	2,180,652	2,477,463	2,867,073	3,417,17
36 Lee	1,714,637	2,316,253	3,148,164	3,847,387	4,206,608	4,832,175	5,608,606	6,495,119	7,152,36
37 Leon	1,596,248	2,082,724	2,833,010	3,308,893	3,446,277	3,958,162	4,603,191	5,189,296	6,038,93
38 Levy	107,512	156,830	225,953	277,816	263,006	297,431	292,026	311,338	374,85
39 Liberty	39,964	60,244	81,951	81,796	88,679	96,996	100,387	101,911	107,92
40 Madison	91,670	95,220	94,263	122,014	127,283	161,669	184,324	188,674	224,30
41 Manatee	840,715	1,129,824	1,492,479	1,907,273	2,127,876	2,484,661	3,072,414	3,615,795	4,212,63
42 Marion	909,632	1,285,061	1,798,317	2,119,382	2,330,298	2,681,114	2,956,814	3,226,009	3,769,00
43 Martin	666,967	786,018	1,078,199	1,304,855	1,472,391	1,704,099	1,995,036	2,395,168	2,841,92
44 Monroe	246,471	383,512	508,968	692,190	741,683	816,075	987,636	1,076,826	1,252,61
45 Nassau	170,862	276,164	417,944	571,774	642,834	703,050	829,324	914,552	1,000,50
46 Okaloosa	1,105,970	1,445,773	2,033,593	2,501,481	2,694,625	2,978,131	3,443,235	3,948,626	4,430,30
47 Okeechobee	136,986	183,466	258,909	302,180	302,772	310,012	316,314	330,864	346,8
48 Orange 49 Osceola	4,007,195	5,383,341	7,671,018	9,698,598	10,157,960	11,967,944 1,836,985	14,264,211	16,614,047 2,501,497	19,407,60 3,030,80
50 Palm Beach	657,683 4,275,352	832,585 5,942,950	1,114,657 8,432,783	1,412,480 10,832,495	1,462,770 11,628,655	1,836,985	2,171,093 15,917,086	2,501,497 18,428,779	21,342,6
51 Pasco	1,265,038	1,716,643	2,285,391	2,867,421	3,005,416	3,450,316	4,036,149	4,755,603	5,497,85
52 Pinellas	4,503,949	6,053,019	8,246,436	9,978,537	10,602,574	12,309,780	14,583,215	16,429,637	18,118,36
53 Polk	1,963,147	2,728,711	3,724,955	4,701,820	4,826,137	5,425,956	5,923,749	6,492,270	7,346,71
54 Putnam	278,909	331,668	491,661	574,874	569,145	664,573	730,335	758,502	803,29
55 St. Johns	618,642	865,904	1,318,295	1,738,017	1,899,477	2,224,859	2,768,827	3,372,281	3,983,6
56 St. Lucie	617,020	782,926	1,183,834	1,473,388	1,565,980	1,781,046	2,107,149	2,388,632	2,685,8
57 Santa Rosa	693,506	909,172	1,413,981	1,815,185	1,951,117	2,358,213	2,754,529	3,264,506	3,794,72
58 Sarasota	1,363,195	1,807,373	2,543,901	3,176,906	3,508,841	4,168,601	4,978,546	5,564,609	6,479,53
59 Seminole	2,904,358	3,961,843	5,562,608	6,727,620	7,156,169	8,224,737	9,327,748	10,416,046	11,657,69
60 Sumter	102,817	145,828	170,155	220,236	213,928	218,861	245,740	316,810	368,98
61 Suwannee	172,182	241,211	297,189	362,197	346,628	406,776	418,545	446,313	504,49
62 Taylor	90,660	131,272	180,792	209,597	214,609	275,269	270,763	280,286	283,4
63 Union	57,070	66,813	96,729	117,105	109,714	114,413	134,381	148,682	159,5
64 Volusia	2,009,117	2,743,510	3,852,943	4,719,168	4,934,758	5,743,921	6,302,791	7,199,009	8,034,10
65 Wakulla 66 Walton	112,626 85,951	140,497 113,992	217,339	221,036	221,822	270,686	290,723	352,704 313,222	389,2
67 Washington	106,864	113,992	176,846 197,289	236,887 223,626	230,508 243,265	280,029 252,025	272,163 229,760	233,962	413,29 272,7
68 School for Deaf & Blind	100,804	2,196	12,080	12,679	14,813	14,430	11,122	6,717	5,1
71 Florida Virtual School	-	2,190	12,080	12,079	14,615	14,430	-	0,717	J,1. -
72 FAU Lab School	-	-	-	-	-	-	-	-	6,0
73 FSU Lab School	103,985	136,125	164,723	198,903	182,443	206,531	196,977	188,801	245,3
74 FAMU Lab School	11,484	31,044	41,486	55,455	48,818	54,736	40,922	32,912	35,6
	97,131	117,032	152,120	206,940	201,667	213,001	248,518	270,005	275,0
75 UF Lab School				,	. ,	- /	- ,	,	,0
75 UF Lab School 77 Comm. Coll Adult HS	-	8,078	-	-	120,825	162,687	208,074	207,941	210,1

\$174,914,916 * \$202,204,806 * \$ 235,188,754 * \$ 268,896,952 ** \$ 306,335,218 *

Total

\$69,263,553 \$93,906,554 \$131,849,245 \$164,845,459

^{1. 2019-20} Bright Futures Scholarship Program data represents the latest available data at time of publication.

NOTE: The sum of district totals may not equal total due to rounding.

^{*}Totals correspond to end-of-year reports.

^{**}State total disbursement differs slightly from Office of Student Financial Aid end of year totals due to the timing of the two reports. Furthermore, district sum is \$2,501 less than total because one funded student had no district designation.

EDUCATIONAL ENHANCEMENT (LOTTERY) TRUST FUND¹

Bright Futures Scholarship Program

Student Disbursments by County and Year (Public and Private High Schools) (Continued)

County	2006-07	2007-08	2008-09	2009-10	2010-11	2011-12	2012-13	2013-14	2014-15
1 Alachua	\$ 5,624,924	\$ 5,790,431	\$ 6,478,051	-13- \$ 6,115,589	-14- \$ 5,944,215	-15- \$ 4,706,165	\$ 4,349,142	\$ 4,295,944	\$ 3,880,182
2 Baker	377,337	423,231	429,433	433,875	423,259	290,704	256,518	287,046	254,083
3 Bay	3,397,167	3,589,413	4,022,148	3,981,677	3,824,471	2,835,647	2,640,186	2,526,337	2,020,376
4 Bradford	321,133	305,518	303,306	293,125	250,845	162,730	182,800	186,468	136,488
5 Brevard	14,624,066	16,181,006	18,383,253	17,880,859	17,649,957	13,759,846	12,818,484	12,255,598	10,421,703
6 Broward 7 Calhoun	39,943,021	44,078,082	49,936,037 264,976	49,983,995	50,434,381 250,118	40,051,442	38,009,686	36,775,627	30,923,627
8 Charlotte	267,193 2,633,330	244,662 2,773,040	3,099,349	253,066 2,876,561	2,935,438	189,730 2,339,085	185,243 2,192,659	171,311 2,065,476	156,635 1,761,446
9 Citrus	2,062,839	2,220,947	2,482,359	2,485,913	2,428,058	1,855,950	1,657,908	1,595,055	1,394,662
10 Clay	4,454,069	4,932,551	5,609,148	5,759,661	5,673,955	4,722,313	4,552,528	4,486,313	3,888,573
11 Collier	5,252,310	5,764,017	6,563,829	6,573,208	7,038,042	5,559,982	5,371,871	5,346,625	4,458,166
12 Columbia	842,349	854,714	965,844	893,684	925,718	699,254	638,479	569,624	440,398
13 Miami-Dade	36,671,558	40,371,227	45,860,153	46,037,445	46,093,264	36,685,319	34,524,826	33,633,653	27,778,139
14 De Soto 15 Dixie	297,788 147,828	311,185 160,015	291,961 144,324	311,985 142,278	283,324 136,993	259,869 104,828	190,427 82,636	182,964 88,399	129,246 76,451
16 Duval	15,367,760	16,460,511	17,571,389	16,939,649	16,734,300	13,577,960	12,656,632	12,382,849	10,855,318
17 Escambia	5,204,595	5,846,256	6,367,600	5,835,771	5,384,989	4,026,686	3,572,846	3,440,470	2,941,536
18 Flagler	1,242,892	1,394,192	1,651,599	1,706,341	1,733,249	1,392,144	1,278,345	1,166,438	948,531
19 Franklin	56,250	61,999	74,160	61,256	50,391	47,594	40,420	43,915	34,137
20 Gadsden	248,657	229,864	241,158	225,453	236,381	192,935	170,082	150,972	104,897
21 Gilchrist	283,603	306,111	334,873	335,344	351,256	242,622	266,145	225,178	165,331
22 Glades	37,612	43,818	41,665	59,777	58,438	42,907	43,591	41,717	25,925
23 Gulf 24 Hamilton	236,476 84,381	234,698 91,959	323,224 92,732	292,758 71,442	308,283 60,176	213,249 49,345	198,436 43,595	180,563 56,999	132,112 49,424
25 Hardee	343,997	398,975	418,352	391,054	390,693	301,253	260,624	240,781	181,901
26 Hendry	476,302	494,532	579,659	540,061	515,898	383,028	387,020	394,705	288,037
27 Hernando	2,173,336	2,398,402	2,768,102	2,946,873	2,962,498	2,466,871	2,180,041	2,036,880	1,693,963
28 Highlands	1,093,405	1,199,016	1,261,676	1,149,346	1,094,809	830,632	799,716	755,511	608,209
29 Hillsborough	26,546,222	28,839,156	32,958,301	32,418,957	31,864,699	25,386,948	23,986,350	23,689,339	20,750,636
30 Holmes	327,590	364,008	381,800	349,063	343,093	269,502	260,004	254,279	170,642
31 Indian River	2,183,299	2,444,108	2,732,731	2,666,752	2,828,751	2,179,014	2,024,015	2,027,087	1,766,753
32 Jackson 33 Jefferson	800,555 128,093	829,747 131,124	945,203 160,766	891,347 164,880	915,582 144,145	687,446 115,730	602,017 104,111	582,400 110,428	463,675 89,792
34 Lafayette	119,112	113,084	130,070	115,998	118,940	95,484	87,588	86,692	72,239
35 Lake	4,007,359	4,622,197	5,276,437	5,272,164	5,491,934	4,195,871	3,907,409	3,641,771	2,919,862
36 Lee	8,198,927	9,146,195	10,431,088	10,304,363	10,717,434	8,631,230	8,102,660	8,105,466	6,954,769
37 Leon	6,633,510	7,031,475	7,443,726	7,278,358	7,170,431	5,609,088	5,088,148	4,729,992	4,262,977
38 Levy	433,851	437,326	498,831	480,518	488,971	366,586	346,319	301,713	221,672
39 Liberty	133,701	126,971	144,263	123,180	115,636	111,867	72,813	66,495	63,198
40 Madison 41 Manatee	238,510 5,059,028	230,361 5,689,588	228,231 6,531,930	257,465 6,347,394	269,572 6,240,409	177,208 5,022,397	127,173 4,614,789	106,074 4,440,975	82,875 3,709,898
42 Marion	4,403,262	4,928,893	5,640,259	5,696,912	5,596,796	4,376,194	4,068,097	3,818,571	3,303,393
43 Martin	3,330,900	3,722,781	4,311,000	4,288,365	4,432,427	3,571,986	3,498,910	3,458,385	2,925,855
44 Monroe	1,367,980	1,399,916	1,546,462	1,447,494	1,387,790	1,043,405	985,466	1,004,392	850,394
45 Nassau	1,217,599	1,244,429	1,412,785	1,361,338	1,437,714	1,166,462	1,006,759	961,475	802,323
46 Okaloosa	5,154,579	5,655,100	6,113,677	6,113,129	5,891,448	4,359,175	3,851,410	3,694,894	3,063,681
47 Okeechobee	388,561	445,567	478,531	443,576	475,468	372,259	317,709	312,079	249,703
48 Orange 49 Osceola	22,151,334	24,217,516	27,315,704	26,704,071	26,924,338	21,292,527	20,303,370 3,765,058	19,888,765 3,626,805	17,304,924
49 Osceola 50 Palm Beach	3,634,815 24,361,677	4,096,948 27,382,440	4,839,526 31,563,641	4,874,529 31,855,904	5,070,629 32,338,459	4,080,343 25,162,147	23,967,176	23,907,879	2,912,841 20,669,800
51 Pasco	6,489,268	7,159,251	8,306,482	8,594,051	9,102,689	7,486,127	7,234,613	7,119,456	5,993,225
52 Pinellas	19,886,303	21,081,696	23,667,207	23,250,941	22,441,069	17,683,031	16,219,049	15,397,871	12,714,953
53 Polk	8,082,682	8,680,380	9,897,373	9,978,241	9,615,592	7,830,594	6,904,512	6,531,522	5,367,465
54 Putnam	946,106	932,566	1,001,155	914,276	862,029	664,552	549,596	492,792	368,624
55 St. Johns	4,746,714	5,453,814	6,349,118	6,457,571	6,674,966	5,487,305	5,420,500	5,660,620	5,202,563
56 St. Lucie	3,075,923	3,404,633	3,894,011	4,036,550	3,985,888	3,208,631	2,968,223	2,765,774	2,239,978
57 Santa Rosa 58 Sarasota	4,425,651 7,378,805	4,962,217 8,068,083	5,728,039 9,200,282	5,470,971 8,646,374	5,325,375 8,282,729	4,077,242 6,414,760	3,679,610 5,908,529	3,454,633 5,954,533	2,753,750 5,136,296
59 Seminole	13,128,071	14,539,445	16,217,948	15,969,334	15,977,304	12,220,199	11,209,674	10,994,105	9,341,784
60 Sumter	444,677	539,394	655,243	690,927	741,825	611,478	599,140	557,387	453,997
61 Suwannee	501,897	525,874	525,361	510,033	540,777	404,665	353,061	327,984	261,550
62 Taylor	341,298	345,714	338,586	292,250	297,506	230,007	206,288	208,235	180,252
63 Union	179,175	208,422	215,904	189,867	175,103	124,410	97,943	88,127	67,896
64 Volusia	8,956,015	9,672,391	10,889,043	10,043,941	9,932,079	7,604,314	6,949,354	6,460,607	5,257,947
65 Wakulla	426,565	448,818	514,394	501,966	500,312	401,173	396,263	335,220	291,202
66 Walton 67 Washington	555,211 341,696	606,452 349,254	693,894 393,392	718,370 366,418	762,610 392,312	578,224 305,914	540,454 261,738	488,354 241,884	389,149 176,735
68 School for Deaf & Blind	8,735	10,793	11,511	13,605	17,203	9,816	13,138	10,206	8,232
71 Florida Virtual School	-					-,010		42,240	78,262
72 FAU Lab School	15,819	35,043	46,396	73,532	92,299	92,930	97,308	100,187	140,113
73 FSU Lab School	317,980	371,585	415,963	407,542	448,822	369,752	323,863	356,350	291,484
74 FAMU Lab School	28,606	29,997	22,047	36,670	45,872	38,424	36,064	31,597	29,414
75 UF Lab School	288,387	306,899	341,203	363,371	408,166	341,311	366,791	355,534	271,118
77 Comm. Coll Adult HS	256,054	258,976	327,286	335,181	292,475	219,989	179,647	133,949	95,199
99 Non Florida Schools	1,606,164	1,623,913	1,714,950	1,636,991	64,883	1,164,692	996,995	911,225	728,481

Total <u>\$ 347,014,439 * \$ 379,874,911 * \$ 429,012,109 * \$ 423,532,775 * \$ 421,417,950 * \$ 333,832,499 * \$ 312,150,590 * \$ 303,419,763 * \$ 257,201,066 *</u>

^{1. 2019-20} Bright Futures Scholarship Program data represents the latest available data at time of publication.

NOTE: The sum of district totals may not equal total due to rounding.

^{*}Totals correspond to end of year reports.

EDUCATIONAL ENHANCEMENT (LOTTERY) TRUST FUND 1

Bright Futures Scholarship Program
Student Disbursments by County and Year (Public and Private High Schools) (Continued)

	County	2015-16 -19-	2016-17 -20-		2017-18 -21-	2018-19 -22-	2019-20 -23-
1	Alachua	\$ 3,497,023	\$ 3,181,287	\$	6,657,431	\$ 8,154,238	\$ 8,585,9
	Baker	221,110	206,129	-	320,645	487,598	624,2
	Bay	1,752,797	1,579,266		3,197,636	3,983,908	4,224,9
	Bradford	123,676	74,858		104,952	135,634	132,2
_	Brevard	9,333,807	8,400,055		15,603,425	19,702,140	20,478,3
	Broward	26,912,172	24,080,888		43,017,124	64,652,577	74,781,3
	Calhoun	133,433	112,031		150,003	199,835	250,5
	Charlotte Citrus	1,415,622	1,227,335		2,131,056	2,732,579	3,074,7
-	Clay	1,169,315 3,365,045	1,014,825 3,088,321		1,680,248 5,928,990	2,313,632 8,169,773	2,431,8 8,900,5
	Collier	3,871,113	3,404,662		6,231,794	8,823,707	10,326,7
	Columbia	366,840	306,937		509,719	817,388	848,0
13	Miami-Dade	23,946,468	20,890,570		39,461,346	62,017,052	74,521,3
14	De Soto	88,045	78,397		94,835	185,117	228,0
	Dixie	58,324	57,029		60,767	67,446	66,7
	Duval	9,692,317	8,737,938		16,544,268	22,980,715	25,052,7
	Escambia	2,550,003	2,201,729		3,825,410	4,960,113	5,555,4
	Flagler	800,335	721,548		1,194,383	1,789,897	1,869,1
	Franklin Gadsden	28,819 74,162	22,890 54,078		24,504 85,296	35,578 136,307	67,9 150,3
	Gilchrist	123,098	100,031		124,401	193,115	190,4
	Glades	21,349	12,089		17,208	57,380	69,6
	Gulf	101,670	73,305		134,269	178,127	200,3
	Hamilton	29,585	29,918		71,202	68,177	42,6
	Hardee	143,641	120,185		177,934	221,364	268,7
	Hendry	224,855	167,043		219,149	344,513	390,8
	Hernando	1,438,372	1,284,517		1,939,965	2,775,518	2,996,4
	Highlands	503,805	401,023		824,477	1,202,775	1,276,7
	Hillsborough Holmes	18,632,757 152,633	17,252,026 121,660		32,316,685 164,754	46,097,849 240,166	53,052,8 290,6
	Indian River	1,479,623	1,309,181		2,325,226	3,354,571	3,634,4
	Jackson	324,608	248,228		371,067	570,536	585,6
	Jefferson	78,797	61,818		109,006	178,968	177,3
	Lafayette	58,804	60,354		91,831	104,705	154,5
35	Lake	2,608,710	2,315,683		3,816,124	5,882,581	6,657,4
	Lee	6,534,717	6,086,685		12,743,999	16,217,820	17,256,5
	Leon	3,905,275	3,495,977		6,578,711	9,053,237	9,988,4
	Levy	204,350	159,954		211,037	305,777	314,6
	Liberty Madison	64,839 54,664	51,885 44,046		69,472 82,054	82,206 113,765	44,5 158,7
	Manatee	3,191,998	2,908,016		5,246,526	7,514,050	8,426,4
	Marion	2,997,210	2,629,988		5,278,252	6,466,448	6,936,1
	Martin	2,540,703	2,265,812		4,120,999	5,725,821	5,962,9
	Monroe	730,977	602,601		1,123,701	1,786,510	1,844,9
45	Nassau	716,120	671,256		1,158,428	1,915,944	2,281,0
	Okaloosa	2,590,323	2,452,373		4,676,993	6,169,499	6,721,3
	Okeechobee	187,355	158,677		248,449	336,766	363,5
	Orange	15,390,380	14,302,761		27,565,915	40,551,399	46,482,9
	Osceola Poles Pooch	2,410,383	2,160,956		4,087,873	5,909,245	6,881,5
	Palm Beach Pasco	18,949,412 5,324,809	17,557,687 4,723,233		34,830,718 8,436,846	47,958,977 12,523,482	54,483,9 14,570,8
	Pinellas	10,804,668	9,516,246		17,272,514	23,309,228	25,861,5
	Polk	4,544,770	3,940,626		6,730,035	10,150,964	11,353,1
	Putnam	264,731	211,188		409,794	622,798	842,2
	St. Johns	4,934,578	4,801,506		9,915,341	14,129,089	16,862,8
	St. Lucie	1,905,878	1,520,224		2,776,072	4,237,183	5,080,2
	Santa Rosa	2,377,113	2,122,203		3,994,804	5,471,954	6,008,8
	Sarasota	4,642,730	4,279,368		8,941,597	12,267,168	13,972,0
	Seminole	8,242,654	7,515,604		14,148,878	19,953,310	23,168,3
	Sumter Suwannee	376,283	353,257 220,578		638,884	1,002,767 509,860	1,204,5 524,3
	Taylor	252,209 122,458	220,578 115,250		361,189 158,844	181,910	524,3 195,6
	Union	77,212	70,978		106,141	172,357	246,5
	Volusia	4,437,995	3,928,549		7,032,184	9,287,969	10,528,4
	Wakulla	239,466	234,054		422,946	610,496	677,6
	Walton	329,499	317,133		602,200	985,061	1,114,0
	Washington	138,354	113,195		135,642	170,474	188,9
	School for Deaf & Blind	7,812	11,044		19,452	32,594	21,2
	Florida Virtual School	109,667	165,195		359,063	596,123	792,7
	FAU Lab School	160,049	267,166		654,042	1,123,176	1,430,7
	FSU Lab School	224,861 14 770	194,416		322,335 16,707	491,940 11 474	531,2 3,5
	FAMU Lab School UF Lab School	14,770 261,586	13,701 258,722		16,707 426,726	11,474 575,142	3,5 610,3
13	Comm. Coll Adult HS	59,695	42,843		53,715	72,021	56,2
77		37,073	72,073		23,113	12,021	20,2
	Non Florida Schools	641,988	624,693		1,263,648	1,995,678	2,452,7

^{1. 2019-20} Bright Futures Scholarship Program data represents the latest available data at time of publication NOTE: The sum of district totals may not equal total due to rounding.

*Totals correspond to end of year reports.

K-12 Public School Capital Outlay Construction Bonds

County	Classrooms First*	2003-04 District Effort Recognition	2003-04 Classrooms for Kids Allocations	2006-07 Classrooms for Kids Allocations	2007-08 Classrooms for Kids Allocations	Total
1 411	-I-	-2-	-3-	-4- © 5.250.402	-5-	-6-
1 Alachua	\$ 19,216,634	\$ 419,099	\$ 3,296,557	\$ 5,259,403		\$ 33,919,330
2 Baker 3 Bay	2,681,131 15,624,882	312,908	644,730 4,107,770	1,865,015 6,020,288	1,105,938 3,380,434	6,296,814 29,446,282
4 Bradford	2,404,496	512,700	1,096,794	436,537	524.422	4,462,249
5 Brevard	43,146,937	_	12,813,233	6,734,089	7,059,949	69,754,208
6 Broward	281,536,984	791,603	43,226,914	24,075,788	22,505,759	372,137,048
7 Calhoun	1,429,060	-	354,532	251,874	245,901	2,281,367
8 Charlotte	15,442,537	85,810	3,948,972	1,527,843	2,910,824	23,915,986
9 Citrus	9,195,958	· -	2,447,354	4,317,471	7,455,967	23,416,750
10 Clay	29,913,944	111,601	8,275,859	22,804,678	31,556,356	92,662,438
11 Collier	14,059,265	-	17,156,690	23,239,385	7,854,863	62,310,203
12 Columbia	5,863,848		1,616,162	3,033,362	1,158,000	11,671,372
13 Miami-Dade	249,217,537	4,767,022	45,557,948	31,841,630	30,616,996	362,001,133
14 De Soto	2,502,469	· · · · ·	600,718	496,139	858,431	4,457,757
15 Dixie	1,452,772		215,221	364,794	488,345	2,521,132
16 Duval	84,717,252	543,468	17,752,872	13,700,263	12,265,719	128,979,574
17 Escambia	26,393,641	418,940	3,966,914	4,163,338	4,061,135	39,003,968
18 Flagler	9,864,160	52,088	5,138,061	16,040,488	23,858,139	54,952,936
19 Franklin	1,450,780	<u>.</u>	160,380	162,000	146,700	1,919,860
20 Gadsden	4,837,724	-	670,697	696,057	2,694,027	8,898,505
21 Gilchrist	2,457,269	-	540,214	630,896	434,718	4,063,097
22 Glades	2,491,160	-	114,343	468,644	121,011	3,195,158
23 Gulf	1,760,593	30,089	415,469	266,447	1,170,198	3,642,796
24 Hamilton	1,029,834	-	207,274	232,033	576,688	2,045,829
25 Hardee	3,379,131	-	1,567,550	896,493	1,884,896	7,728,070
26 Hendry	6,512,952	-	1,620,360	728,423	742,656	9,604,391
27 Hernando	12,679,144	239,247	6,152,470	13,824,636	16,756,747	49,652,244
28 Highlands	8,234,358	207,217	2,027,286	2,290,249	5,674,283	18,226,176
29 Hillsborough	138,946,878	2,699,045	70,999,118	83,136,437	32,337,930	328,119,408
30 Holmes	2,867,462	2,077,013	309,574	693,721	321,091	4,191,848
31 Indian River	4,485,195	277,685	4,198,399	4,870,372	5,174,852	19,006,503
32 Jackson	4,651,903	27,761	1,224,653	1,801,279	2,404,806	10,110,402
33 Jefferson	1,414,820	27,701	253,792	192,046	180,564	2,041,222
34 Lafayette	466,979	_	125,217	279,936	617,911	1,490,043
35 Lake	34,625,585	676,014	15,838,151	15,876,781	31,512,781	98,529,312
36 Lee	40,210,895	070,014	20,557,312	43,853,559	37,272,835	141,894,601
37 Leon	15,434,055	1,165,027	4,271,562	7,659,840	7,885,038	36,415,522
38 Levy	4,696,731	1,103,027	758,001	616,778	2,009,988	8,081,498
39 Liberty	997,779		244,519	914,278	550,114	2,706,690
40 Madison	1,596,483	_	262,775	275,465	253,926	2,388,649
41 Manatee	26,398,468	1,399,092	10,035,150	19,752,915	3,886,852	61,472,477
42 Marion	32,203,144	50,156	9,196,293	14,133,028	15,850,264	71,432,885
43 Martin	15,970,399	-	7,314,379	4,170,429	5,956,614	33,411,821
44 Monroe	5,338,193	141,170	978,346	1,005,106	890,164	8,352,979
45 Nassau	14,754,331	111,170	1,840,495	3,850,626	5,225,718	25,671,170
46 Okaloosa	16,652,703	_	2,762,334	3,827,966	2,769,177	26,012,180
47 Okeechobee	4,107,241	_	916,731	1,326,935	2,019,818	8,370,725
48 Orange	153,184,961	7,736,243	35,111,140	39,353,395	15,834,213	251,219,952
49 Osceola	79,367,481	2,177,514	22,596,087	22,099,441	35,256,838	161,497,361
50 Palm Beach	137,031,375	1,076,752	42,596,719	17,957,905	13,599,649	212,262,400
51 Pasco	42,560,357	149,579	20,100,560	29,769,917	37,066,223	129,646,636
52 Pinellas	83,646,728	1,817	17,895,617	15,045,087	10,615,544	127,204,793
53 Polk	58,495,708	-	24,469,514	48,615,388	62,051,089	193,631,699
54 Putnam	10,045,986	52,211	1,418,203	1,318,299	1,276,612	14,111,311
55 St. Johns	26,134,482	162,064	12,550,747	18,997,065	26,594,997	84,439,355
56 St. Lucie	23,378,992	325,171	10,212,030	20,471,516	54,352,358	108,740,067
57 Santa Rosa	24,848,427	121,383	5,619,846	4,201,038	7,387,260	42,177,954
58 Sarasota	32,097,640	430,238	9,258,101	9,527,510	9,754,856	61,068,345
59 Seminole	43,405,640	1,221,849	12,900,922	12,544,043	5,409,345	75,481,799
60 Sumter	5,567,448	1,221,017	878,121	682,918	537,893	7,666,380
61 Suwannee	4,447,393	_	610,400	1,618,844	2,076,238	8,752,875
62 Taylor	2,614,860	_	385,052	349,706	322,980	3,672,598
63 Union	2,137,517	_	215,498	898,035	647,206	3,898,256
64 Volusia	41,853,226	2,280,318	11,390,642	10,409,030	10,079,213	76,012,429
65 Wakulla	4,206,055	57,036	554,566	1,490,289	3,583,126	9,891,072
66 Walton	5,554,869		2,216,111	2,960,743	954,324	11,686,047
67 Washington 68 Washington Special	2,855,876	-	859,402	1,213,392	1,422,802	6,351,472
69 FAMU Lab School	533,474	-	62,208	88,322	61,059	745,063
70 FAU Lab School	707,324	-	197,152	367,113	49,938	1,321,527
71 FSU Broward	707,324	<u> </u>	197,132	307,113	49,936	1,321,327
72 FSU Leon	931,338	-	-	-	- -	931,338
72 FSU Leon 73 UF Lab School	928,221		121,217	113,235	109,055	1,271,728
74 Fla Virtual School	920,221	-	121,21/	113,233	107,033	1,2/1,/20
, . I ia virtuai Deliooi				-		
Total	\$ 2,011,851,074	\$ 30,000,000	\$ 570,000,000	\$ 654,697,990	\$ 650,000,000	\$ 3,916,549,064

^{*}A total of \$963,242 is disbursed in cash payments annually to selected districts that elected not to participate in the bond sales.

All programs in columns 1 through 5 above are funded through the issuance of bonds.

The debt service obligation on these bonds is payable through lottery funds.

For fiscal years 2004-05 and 2005-06, class size reduction appropriations were granted from other revenue sources and are not included herein.

Historical Analysis of the General Revenue Fund Total Appropriations and Education Appropriations* (millions)

	Total Appropriations		Non Recurring		Recurring		Total Education Appropriations		Non Recurring		Recurring		Recurring Education Appropriations as a Percentage of Total Recurring Appropriations	Education Appropriations as a Percentage of Total Appropriations
1986-87	\$	7,788.5	\$	291.2	\$	7,497.3	\$	4,651.7	\$	64.2	\$	4,587.5	61.19%	59.73%
1987-88	•	8,629.9	•	83.1	4	8,546.8	•	5,111.4	-	2.3	*	5,109.1	59.78%	59.23%
1988-89		9,513.0		109.3		9,403.7		5,552.0		36.1		5,515.9	58.66%	58.36%
1989-90		9,976.4		67.5		9,908.9		5,724.5		3.1		5,721.4	57.74%	57.38%
1990-91		10,473.2		58.4		10,414.8		5,807.5		14.4		5,793.1	55.62%	55.45%
1991-92		11,061.2		22.2		11,039.0		5,804.7		1.9		5,802.8	52.57%	52.48%
1992-93		11,837.1		28.7		11,808.4		6,010.5		0.3		6,010.2	50.90%	50.78%
1993-94		13,039.5		150.1		12,889.4		6,550.0		57.6		6,492.4	50.37%	50.23%
1994-95		13,875.1		61.2		13,813.9		6,995.6		15.4		6,980.2	50.53%	50.42%
1995-96		14,797.4		401.4		14,396.0		7,503.8		122.9		7,380.9	51.27%	50.71%
1996-97		15,563.8		400.3		15,163.5		8,128.9		84.1		8,044.8	53.05%	52.23%
1997-98		17,098.1		696.8		16,401.3		9,212.4		395.4		8,817.0	53.76%	53.88%
1998-99		18,009.8		599.6		17,410.2		9,649.0		138.3		9,510.7	54.63%	53.58%
1999-00		18,447.1		709.7		17,737.4		10,236.3		368.1		9,868.2	55.63%	55.49%
2000-01		19,607.4		517.3		19,090.1		10,655.8		142.9		10,512.9	55.07%	54.35%
2001-02		19,077.3		554.7		18,522.6		10,046.8		215.9		9,830.9	53.08%	52.66%
2002-03		20,494.1		464.8		20,029.3		10,814.1		63.2		10,750.9	53.68%	52.77%
2003-04		21,179.7		70.5		21,109.2		11,223.5		1.2		11,222.3	53.16%	52.99%
2004-05		23,670.2		1,111.9		22,558.4		12,144.0		184.5		11,959.5	53.02%	51.31%
2005-06		26,472.6		1,654.1		24,818.5		13,379.8		324.8		13,055.0	52.60%	50.54%
2006-07		29,135.2		2,488.4		26,646.8		14,233.0		259.6		13,973.4	52.44%	48.85%
2007-08		28,475.4		1,900.5		26,574.9		14,503.3		552.2		13,951.1	52.50%	50.93%
2008-09		24,802.8		678.5		24,124.3		12,329.0		37.3		12,291.7	50.95%	49.71%
2009-10		21,126.2		509.1		20,617.1		11,375.2		48.2		11,327.0	54.94%	53.84%
2010-11		23,877.6		1,343.4		22,534.2		12,557.7		359.3		12,198.4	54.13%	52.59%
2011-12		23,006.5		281.3		22,725.2		12,009.8		21.3		11,988.5	52.75%	52.20%
2012-13		24,565.5		80.0		24,485.5		12,671.7		(204.3)		12,876.0	52.59%	51.58%
2013-14		26,482.6		340.2		26,142.4		14,157.1		81.1		14,076.0	53.84%	53.46%
2014-15		27,480.1		547.1		26,933.0		14,464.2		135.5		14,328.7	53.20%	52.64%
2015-16		28,869.4		616.3		28,253.1		15,113.0		97.8		15,015.2	53.15%	52.35%
2016-17		30,314.5		846.9		29,467.6		15,585.0		260.4		15,324.5	52.00%	51.41%
2017-18		31,368.5		662.7		30,705.9		16,620.1		24.0		16,596.1	54.05%	52.98%
2018-19		32,613.4		839.4		31,774.1		17,000.8		(23.1)		17,023.8	53.58%	52.13%
2019-20		33,888.1		997.6		32,890.4		17,463.8		(58.9)		17,522.7	53.28%	51.53%
2020-21		34,751.2		669.3		34,081.9		17,900.8		(175.8)		18,079.4	53.05%	51.51%

The purpose of this table is to demonstrate the continuity of General Revenue appropriations for education since the inception of the Florida Lottery. The EETF supplements, but does not supplant, state funding of education through the General Revenue Fund and other revenue sources. This table excludes fixed capital outlay appropriations.

^{*} Data for this chart are available from OPB/Governor's Office or legislative staff. The FDOE does not have access to LAS/PBS data other than Education.

EDUCATIONAL ENHANCEMENT TRUST FUND FINANCIAL OUTLOOK STATEMENT

Including Results of the December 2020 Revenue Estimating Conferences FY 2020-21 through FY 2025-26 (\$ MILLIONS)

DATE: December 14, 2020

	RECURRING	<u>NON-</u> RECURRING	TOTAL
FUNDS AVAILABLE 2020-21			
Balance Forward from 2019-20	0.0	151.3	151.3
Revenues from Lottery Ticket Sales	1,920.8	0.0	1,920.8
Transfer from DOL Administrative Trust Fund	2.3	5.2	7.5
Revenues from Slot Machine Activity	154.5	0.0	154.5
Interest Earnings	1.2	0.0	1.2
Total 2020-21 Funds Available	2,078.8	156.5	2,235.3
EFFECTIVE APPROPRIATIONS 2020-21			
Public Schools	395.8	95.8	491.6
Workforce Education	91.1	0.0	91.1
State University System	429.8	0.0	429.8
Florida College System	168.2	0.0	168.2
Bright Futures	651.8	0.0	651.8
Student Financial Assistance	72.3	0.0	72.3
SMART Schools/Classrooms First	40.6	0.0	40.6
Class Size Reduction/Debt Service	128.7	0.0	128.7
Other Education Facilities	6.6	0.0	6.6
Total 2019-20 Effective Appropriations	1,984.9	95.8	2,080.7
AVAILABLE RESERVES	93.9	60.7	154.6
FUNDS AVAILABLE 2021-22			
Balance Forward from 2020-21	0.0	154.6	154.6
Revenues from Lottery Ticket Sales	1,894.3	0.0	1,894.3
Transfer from DOL Administrative Trust Fund	2.3	5.2	7.5
Revenues from Slot Machine Activity	192.7	0.0	192.7
Interest Earnings	1.7	0.0	1.7
Total 2021-22 Funds Available	2,091.0	159.8	2,250.8
FUNDS AVAILABLE 2022-23			
Revenues from Lottery Ticket Sales	1,929.8	0.0	1,929.8
Transfer from DOL Administrative Trust Fund	2.3	5.2	7.5
Revenues from Slot Machine Activity	195.1	0.0	195.1
Interest Earnings	2.1	0.0	2.1
Total 2022-23 Funds Available	2,129.3	5.2	2,134.5
FUNDS AVAILABLE 2023-24			
Revenues from Lottery Ticket Sales	1,977.5	0.0	1,977.5
Transfer from DOL Administrative Trust Fund	2.3	5.2	7.5
Revenues from Slot Machine Activity	197.5	0.0	197.5
Interest Earnings	2.4	0.0	2.4
Total 2023-24 Funds Available	2,179.7	5.2	2,184.9

EDUCATIONAL ENHANCEMENT TRUST FUND FINANCIAL OUTLOOK STATEMENT

Including Results of the December 2020 Revenue Estimating Conferences FY 2020-21 through FY 2025-26 (\$ MILLIONS)

DATE: December 14, 2020

		NON-	
	RECURRING	RECURRING	<u>TOTAL</u>
FUNDS AVAILABLE 2024-25			
Revenues from Lottery Ticket Sales	1,970.1	0.0	1,970.1
Transfer from DOL Administrative Trust Fund	2.3	5.2	7.5
Revenues from Slot Machine Activity	199.9	0.0	199.9
Interest Earnings	2.7	0.0	2.7
Total 2024-25 Funds Available	2,175.0	5.2	2,180.2
FUNDS AVAILABLE 2025-26			
Revenues from Lottery Ticket Sales	1,991.3	0.0	1,991.3
Transfer from DOL Administrative Trust Fund	2.3	5.2	7.5
Revenues from Slot Machine Activity	202.4	0.0	202.4
Interest Earnings	3.2	0.0	3.2
Total 2025-26 Funds Available	2,199.2	5.2	2,204.4