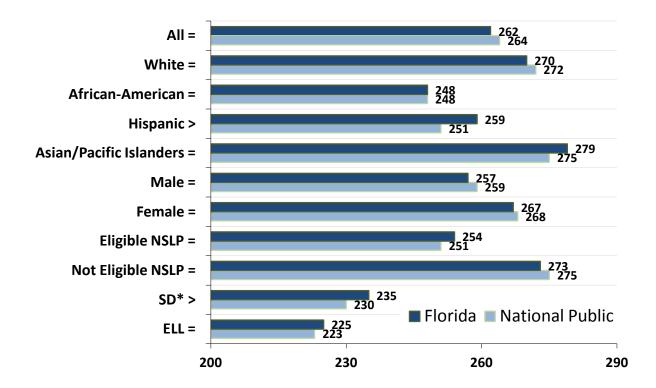
NAEP 2011 Reading, Grade 8 Florida vs. National Student Demographic Groups Average Scale Scores



Scale scores range from 0 to 500 and serve as the basis for achievement levels. NAEP 2011 Cut Scores: *Basic* 243 to 280; *Proficient* 281 to 322; *Advanced* 323 to 500. Scores below 243 are classified as below *Basic*.

Legend

- > Florida significantly higher than the nation's public schools
- = No significant difference between Florida and the nation's public schools
- < Florida significantly lower than the nation's public schools



- In 2011, the average scale scores of the following groups of Florida's grade 8 public school students were significantly *higher* than those of their national counterparts: Hispanic and SDs. **
- In 2011, the average scale scores of the following groups of Florida's grade 8 public school students were *not significantly different* from those of their national counterparts: All, White, African-American, Asian/Pacific Islander, male, female, students eligible and not eligible for NSLP, and ELLs.

^{*}SD includes students with disabilities and students with Section 504 Plans.

^{**}Notes: NSLP=National School Lunch Program (used as an indicator of socioeconomic standing). ELL=English language learners. Comparisons based on statistical tests (.05 level) using unrounded numbers that consider the magnitude of difference and standard errors. Source: U.S. Department of Education, Institute of Education Sciences, National Center of Education Statistics, National Assessment of Educational Progress (NAEP), 2011 Reading Assessment. Visit Florida NAEP on the web at http://www.fldoe.org/asp/naep/. NAEP Data Explorer Search Criteria: Reading, Grade 8. Jurisdictions: National Public, Florida. Year: 2011. Variables: All; Disability status of student, including those with 504 plan (SD); Gender; National School Lunch Program (NSLP) eligibility; Race/Ethnicity used to report trends, school-reported; Status as English Language Learner (ELL). Edit Reports: Statistics Options, Average Scale Scores.

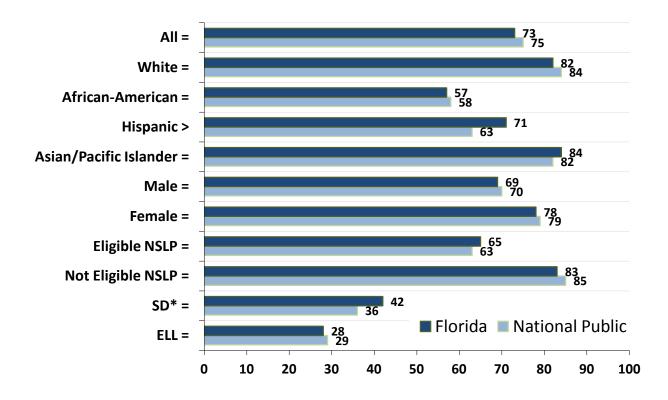
NAEP 2011 Reading, Grade 8 Florida vs. National Student Demographic Groups At or Above *Basic* Achievement Level



Scale scores range from 0 to 500 and serve as the basis for achievement levels. NAEP 2011 Cut Scores: *Basic* 243 to 280; *Proficient* 281 to 322; *Advanced* 323 to 500. Scores below 243 are classified as below *Basic*.

Legend

- > Florida significantly higher than the nation's public schools
- = No significant difference between Florida and the nation's public schools
- Florida significantly lower than the nation's public schools



- In 2011, the percentage of Florida's grade 8 public school Hispanic students performing at or above *Basic* on NAEP Reading was significantly *higher* than that of their national counterparts.**
- In 2011, the percentages of the following groups of Florida's grade 8 public school students performing at or above *Basic* on NAEP Reading were *not significantly different* from those of their national counterparts: All, White, African-American, Asian/Pacific Islander, male, female, students eligible and not eligible for NSLP, SDs, and ELLs.

^{*}SD includes students with disabilities and students with Section 504 Plans.

^{**}Notes: NSLP=National School Lunch Program (used as an indicator of socioeconomic standing). ELL= English language learners. Comparisons based on statistical tests (.05 level) using unrounded numbers that consider the magnitude of difference and standard errors. Source: U.S. Department of Education, Institute of Education Sciences, National Center of Education Statistics, National Assessment of Educational Progress (NAEP), 2011 Reading Assessment. Visit Florida NAEP on the web at http://www.fldoe.org/asp/naep/. NAEP Data Explorer Search Criteria: Reading, Grade 8. Jurisdictions: National Public, Florida. Year: 2011. Variables: All; Disability status of student, including those with 504 plan (SD); Gender; National School Lunch Program (NSLP) eligibility; Race/Ethnicity used to report trends, school-reported; Status as English Language Learner (ELL). Edit Reports: Statistics Options, Achievement Levels, Cumulative.

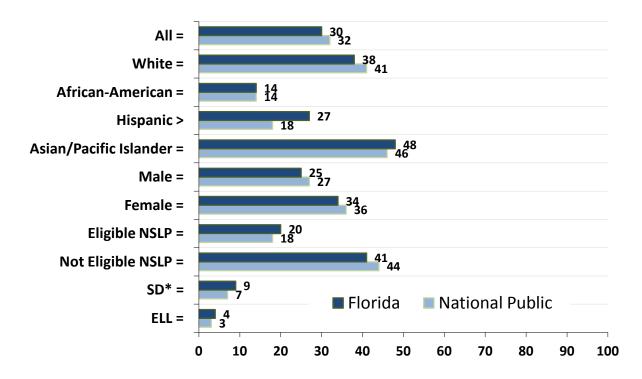
NAEP 2011 Reading, Grade 8 Florida vs. National Student Demographic Groups At or Above *Proficient* Achievement Level



Scale scores range from 0 to 500 and serve as the basis for achievement levels. NAEP 2011 Cut Scores: *Basic* 243 to 280; *Proficient* 281 to 322; *Advanced* 323 to 500. Scores below 243 are classified as below *Basic*.

Legend

- > Florida significantly higher than the nation's public schools
- = No significant difference between Florida and the nation's public schools
- < Florida significantly lower than the nation's public schools



- In 2011, the percentage of Florida's grade 8 public school Hispanic students performing at or above *Proficient* on NAEP Reading was significantly *higher* than that of their national counterparts.**
- In 2011, the percentages of the following groups of Florida's grade 8 public school students performing at or above *Proficient* on NAEP Reading were *not significantly different* from those of their national counterparts: All, White, African-American, Asian/Pacific Islander, male, female, students eligible and not eligible for NSLP, SDs, and ELLs.

^{*}SD includes students with disabilities and students with Section 504 Plans.

^{**}Notes: NSLP=National School Lunch Program (used as an indicator of socioeconomic standing). ELL=English language learners. Comparisons based on statistical tests (.05 level) using unrounded numbers that consider the magnitude of difference and standard errors. Source: U.S. Department of Education, Institute of Education Sciences, National Center of Education Statistics, National Assessment of Educational Progress (NAEP), 2011 Reading Assessment. Visit Florida NAEP on the web at http://www.fldoe.org/asp/naep/. NAEP Data Explorer Search Criteria: Reading, Grade 8. Jurisdictions: National Public, Florida. Year: 2011. Variables: All; Disability status of student, including those with 504 plan (SD); Gender; National School Lunch Program (NSLP) eligibility; Race/Ethnicity used to report trends, school-reported; Status as English Language Learner (ELL). Edit Reports: Statistics Options, Achievement Levels, Cumulative.