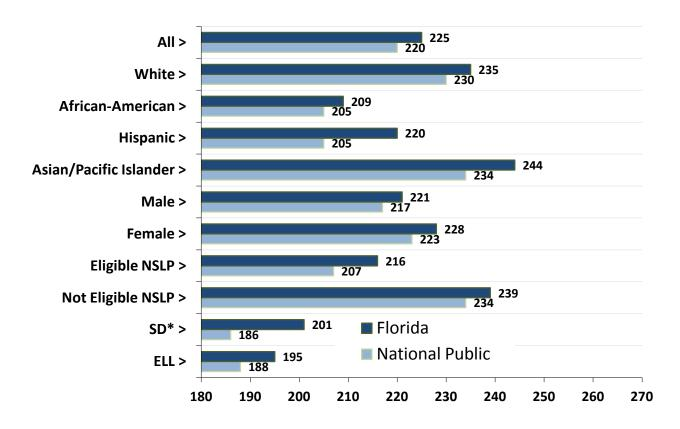
NAEP 2011 Reading, Grade 4 Florida vs. National Student Demographic Groups Average Scale Scores



Scale scores range from 0 to 500 and serve as the basis for achievement levels. NAEP 2011 Cut Scores: *Basic* 208 to 237; *Proficient* 238 to 267; *Advanced* 268 to 500. Scores below 208 are classified as below *Basic*.

Legend

- > Florida significantly higher than the nation's public schools
- = No significant difference between Florida and the nation's public schools
- < Florida significantly lower than the nation's public schools



• In 2011, the average scale scores of the following groups of Florida's grade 4 public school students were significantly *higher* than those of their national counterparts: All, White, African-American, Hispanic, Asian/Pacific Islanders, male, female, students eligible and not eligible for NSLP, SDs, and ELLs.**

*SD includes students with disabilities and students with Section 504 Plans.

**Notes: NSLP=National School Lunch Program (used as an indicator of socioeconomic standing). ELL=English language learners. Comparisons based on statistical tests (.05 level) using unrounded numbers that consider the magnitude of difference and standard errors. Source: U.S. Department of Education, Institute of Education Sciences, National Center of Education Statistics, National Assessment of Educational Progress (NAEP), 2011 Reading Assessment. Visit Florida NAEP on the web at <u>http://www.fldoe.org/asp/naep/</u>. <u>NAEP Data Explorer</u> Search Criteria: Reading, Grade 4. Jurisdictions: National Public, Florida. Year: 2011. Variables: All; Disability status of student, including those with 504 plan (SD); Gender; National School Lunch Program (NSLP) eligibility; Race/Ethnicity used to report trends, school-reported; Status as English Language Learner (ELL). Edit Reports: Statistics Options, Average Scale Scores.

NAEP 2011 Reading Grade 4 Florida Department of Education Division of Accountability, Research, and Measurement; Office of Assessment June 2013

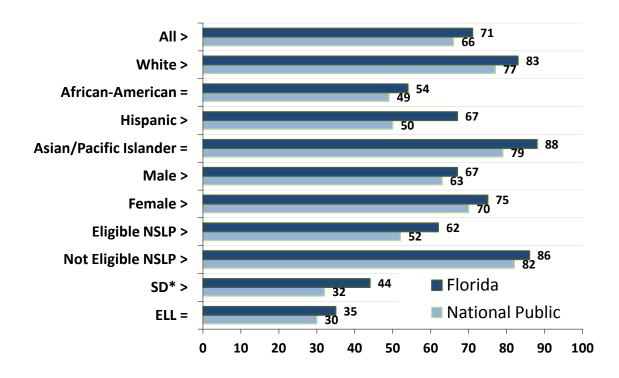
NAEP 2011 Reading, Grade 4 Florida vs. National Student Demographic Groups At or Above *Basic* Achievement Level



Scale scores range from 0 to 500 and serve as the basis for achievement levels. NAEP 2011 Cut Scores: *Basic* 208 to 237; *Proficient* 238 to 267; *Advanced* 268 to 500. Scores below 208 are classified as below *Basic*.

Legend

- > Florida significantly higher than the nation's public schools
- = No significant difference between Florida and the nation's public schools
- < Florida significantly lower than the nation's public schools



- In 2011, the percentages of the following groups of Florida's grade 4 public school students scoring at or above *Basic* on NAEP Reading were significantly *higher* than those of their national counterparts: All, White, Hispanic, male, female, students eligible and not eligible for NSLP, and SDs.**
- In 2011, the percentages of the following groups of Florida's grade 4 public school students scoring at or above *Basic* were *not significantly different* from those of their national counterparts: African-American, Asian/Pacific Islander, and ELLs.

*SD includes students with disabilities and students with Section 504 Plans.

**Notes: NSLP=National School Lunch Program (used as an indicator of socioeconomic standing). ELL=English language learners. Comparisons based on statistical tests (.05 level) using unrounded numbers that consider the magnitude of difference and standard errors. Source: U.S. Department of Education, Institute of Education Sciences, National Center of Education Statistics, National Assessment of Educational Progress (NAEP), 2011 Reading Assessment. Visit Florida NAEP on the web at <u>http://www.fldoe.org/asp/naep/.</u> <u>NAEP Data Explorer</u> Search Criteria: Reading, Grade 4. Jurisdictions: National Public, Florida. Year: 2011. Variables: All; Disability status of student, including those with 504 plan (SD); Gender; National School Lunch Program (NSLP) eligibility; Race/Ethnicity used to report trends, school-reported; Status as English Language Learner (ELL). Edit Reports: Statistics Options, Achievement Levels, Cumulative.

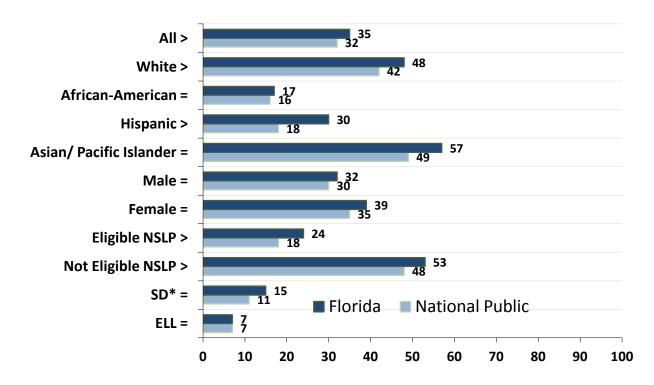
NAEP 2011 Reading, Grade 4 Florida vs. National Student Demographic Groups At or Above *Proficient* Achievement Level



Scale scores range from 0 to 500 and serve as the basis for achievement levels. NAEP 2011 Cut Scores: *Basic* 208 to 237; *Proficient* 238 to 267; *Advanced* 268 to 500. Scores below 208 are classified as below *Basic*.

Legend

- > Florida significantly higher than the nation's public schools
- = No significant difference between Florida and the nation's public schools
- < Florida significantly lower than the nation's public schools



- In 2011, the percentages of the following groups of Florida's grade 4 public school students scoring at or above *Proficient* on NAEP Reading were significantly *higher* than those of their national counterparts: All, White, Hispanic, and students eligible and not eligible for NSLP.**
- In 2011, the percentages of the following groups of Florida's grade 4 public school students scoring at or above *Proficient* on NAEP Reading were *not significantly different* from their national counterparts: African-American, Asian/Pacific Islander, male, female, SDs, and ELLs.

*SD includes students with disabilities and students with Section 504 Plans.

**Notes: NSLP=National School Lunch Program (used as an indicator of socioeconomic standing). ELL=English language learners. Comparisons based on statistical tests (.05 level) using unrounded numbers that consider the magnitude of difference and standard errors. Source: U.S. Department of Education, Institute of Education Sciences, National Center of Education Statistics, National Assessment of Educational Progress (NAEP), 2011 Reading Assessment. Visit Florida NAEP on the web at <u>http://www.fldoe.org/asp/naep/.</u> <u>NAEP Data Explorer</u> Search Criteria: Reading, Grade 4. Jurisdictions: National Public, Florida. Year: 2011. Variables: All; Disability status of student, including those with 504 plan (SD); Gender; National School Lunch Program (NSLP) eligibility; Race/Ethnicity used to report trends, school-reported; Status as English Language Learner (ELL). Edit Reports: Statistics Options, Achievement Levels, Cumulative.