#### STATE BOARD OF EDUCATION Update

March 18, 2014

**SUBJECT:** Florida College System Update

#### PROPOSED BOARD ACTION

N/A

#### **AUTHORITY FOR STATE BOARD ACTION**

N/A

#### **EXECUTIVE SUMMARY**

The Florida College System (FCS) Council of Presidents has identified several items that will be monitored throughout the 2014 legislative session. President Jim Henningsen will provide an update on Florida College System issues and legislative priorities that will affect the FCS.

Chancellor Randy Hanna will provide a brief overview of the Florida College System.

**Supporting Documentation Included:** Florida College System Council of Presidents Update and Florida College System Presentation

**Facilitators/Presenters:** Dr. Jim Henningsen, President, College of Central Florida and Randy Hanna, Chancellor, Florida College System

# Florida College System Council of Presidents Update for State Board of Education March 18, 2014

The Florida College System Council of Presidents has identified several items that will be monitored throughout the 2014 legislative session.

#### **PERFORMANCE MEASURES:**

The FCS has embraced this concept in the past and for the future. Following the approval of performance measures by the State Board of Education a few months ago, we have continued to work with the Chancellor's office to ensure the measures are suitable for our institutions. We had a committee review the measures and suggest any changes needed and have vetted their work with the Division of Florida Colleges, Legislative staff, and the Governor's office staff. Presidents approved the revised measures in February as a one year pilot so they can revise the measures if needed in the future.

#### **DREAM ACT / RESIDENCY ISSUES:**

Speaker Weatherford has recently spoken out in the press about his support for addressing the residency issues that face some of our students. The presidents have been supportive of this issue in years past, and reaffirmed their support of the issue at the February Council of Presidents meeting.

#### **TECHNICAL COLLEGES:**

COP members were recently briefed on the career and technical center bill, which contains a provision for career and technical centers to become technical colleges while remaining accredited by the Council of Occupational Education (COE). The bill also authorizes technical colleges to offer Associate in Applied Science (AAS) degrees and any college credit certificate program. They would have to go before the State Board of Education to seek approval for AAS degrees, but not the certificate programs. General education courses would be allowed, but only the ones for their approved AAS degrees. The bill would also require technical centers to ensure the faculty credentials for the general education courses met the same standards as Southern Association of Colleges and Schools (SACS) accreditation requirements to ensure seamless transfer to the Florida College System.

#### **TEXTBOOK AFFORDABILITY:**

Bills are sponsored by Senator Flores and Representative Porter. The colleges have long sought to help improve affordability for students and are working with the sponsors and Governor's office on these important bills.

#### **2014-15 BUDGET:**

The Council of Presidents was pleased that Governor Scott recognized our system with his budget recommendations for \$40 million in new funds. We will now turn our attention to the Legislature to maximize funding to support our nearly one million students, maintain affordability and high-quality access, as well as embrace performance funding.

# Florida College System

Randy Hanna Chancellor

March 18, 2014



#### **About the FCS**

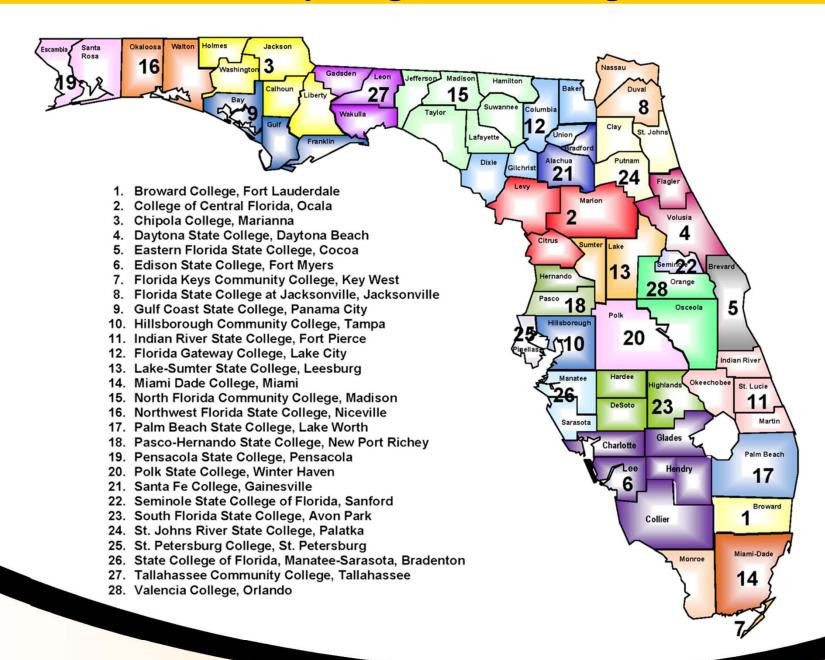
- 28 colleges
  - 16 "state" colleges
  - 4 "community" colleges
  - 8 "colleges"
- 68 campuses
- 178 sites
- 45,809 employees
- 843,733 students enrolled in a course



Source: 2013 & 2014 Florida College System Fact Books



### **Map by County**





### **Statutory Mission**

- Providing lower-level undergraduate instruction and awarding associate degrees
- Preparing students directly for careers requiring less than baccalaureate degrees
- Providing student development services
- Promoting economic development for the state
- Providing dual enrollment instruction
- Providing upper-level instruction and awarding baccalaureate degrees as specifically authorized by law



Source: Section 1004.65, Florida Statutes

### **Students**

What do FCS students look like?					
Total Students Enrolled	843,733				
Full-Time Students	37%				
Part-Time Students	63%				
Average Student Age	26				
Gender	58% female				
Minority Enrollment	55%				

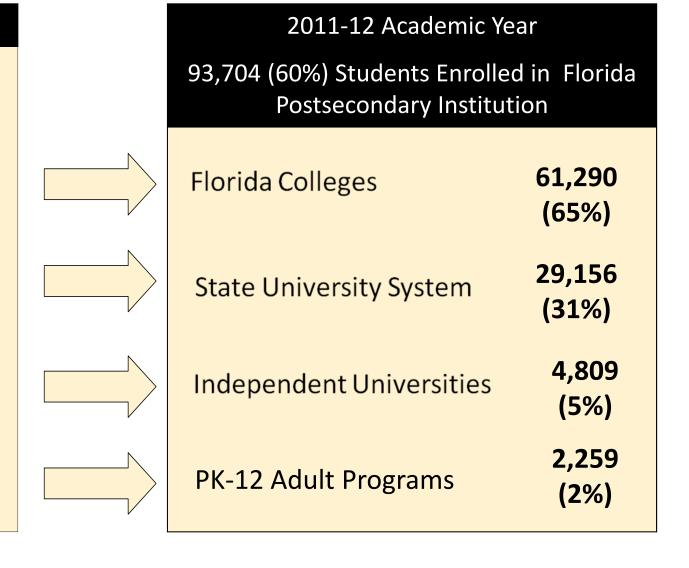


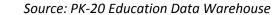
Fall 2013 Source: 2014 Florida College System Fact Book

## After High School Graduation

155,132
High School
Diploma
Recipients

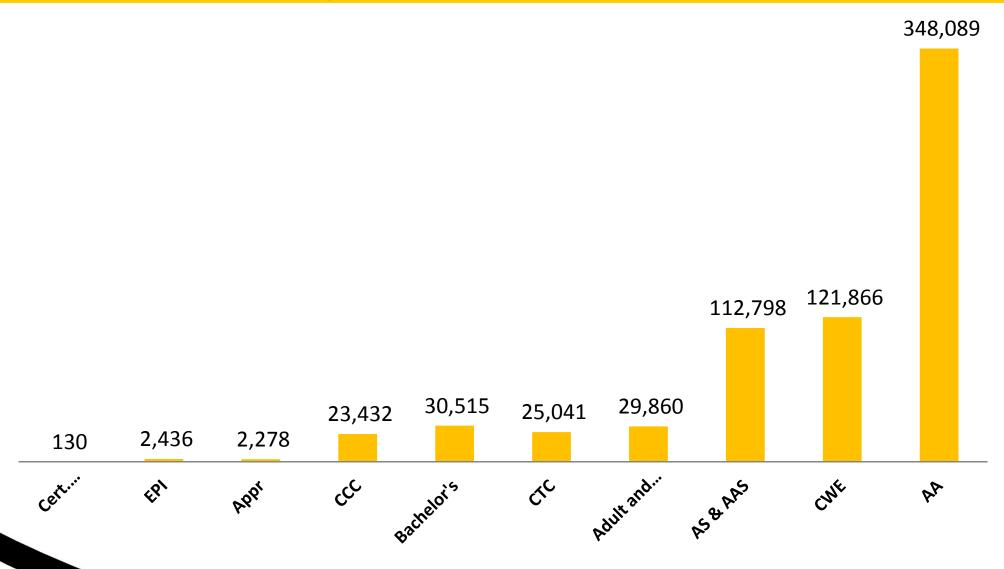
2010-11







## **Program Enrollment**

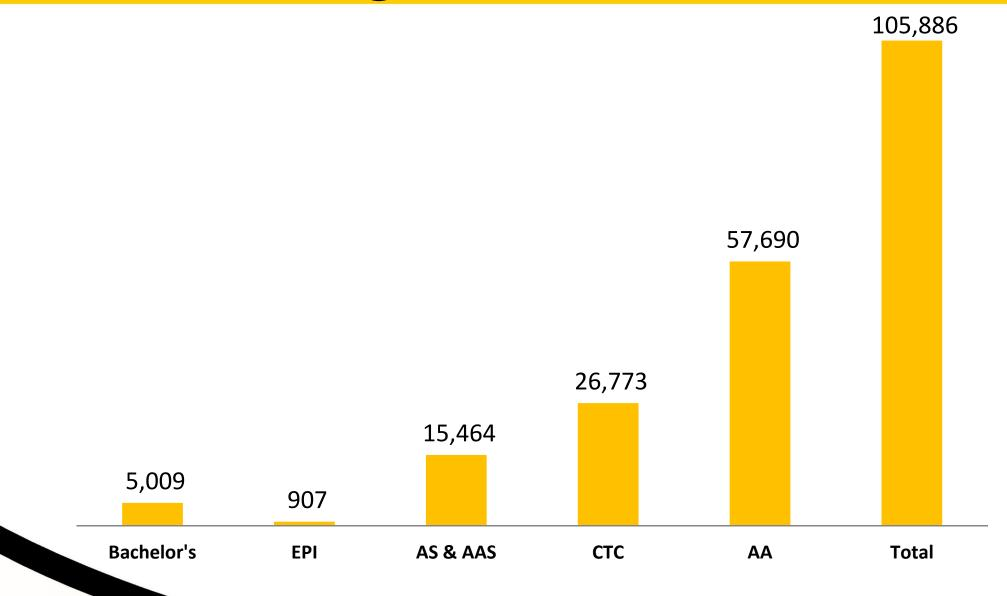




Source: 2014 Florida College System Fact Book Note: Students may enroll in more than one program



# Degrees Earned

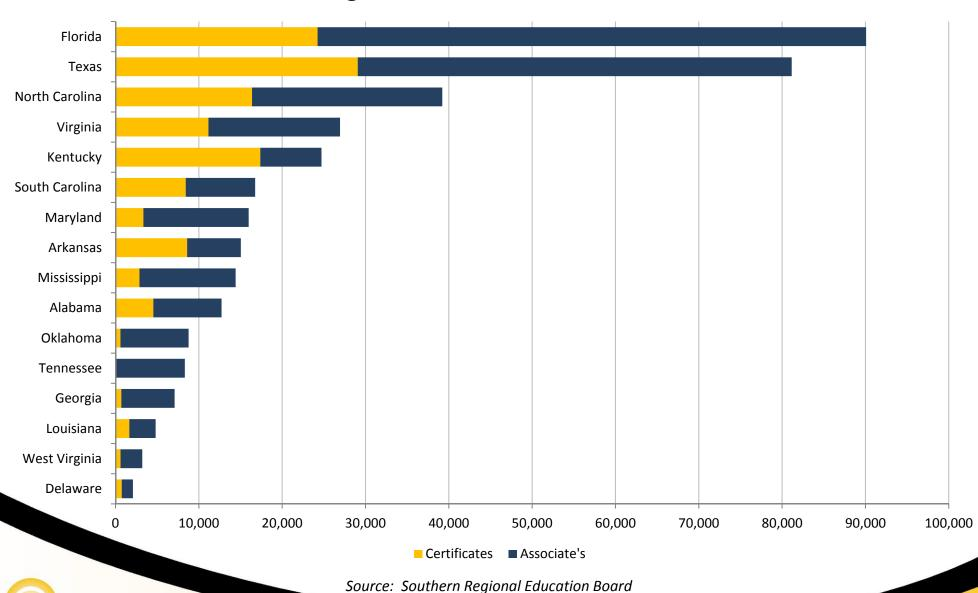




2012-13 Source: 2014 Florida College System Fact Book

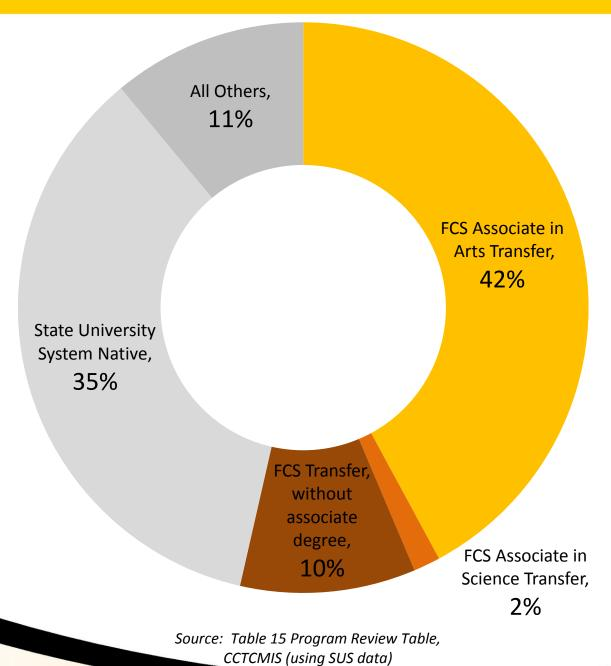
### Florida Leads SREB States

**Associate Degrees and Certificates Awarded, 2010-11** 



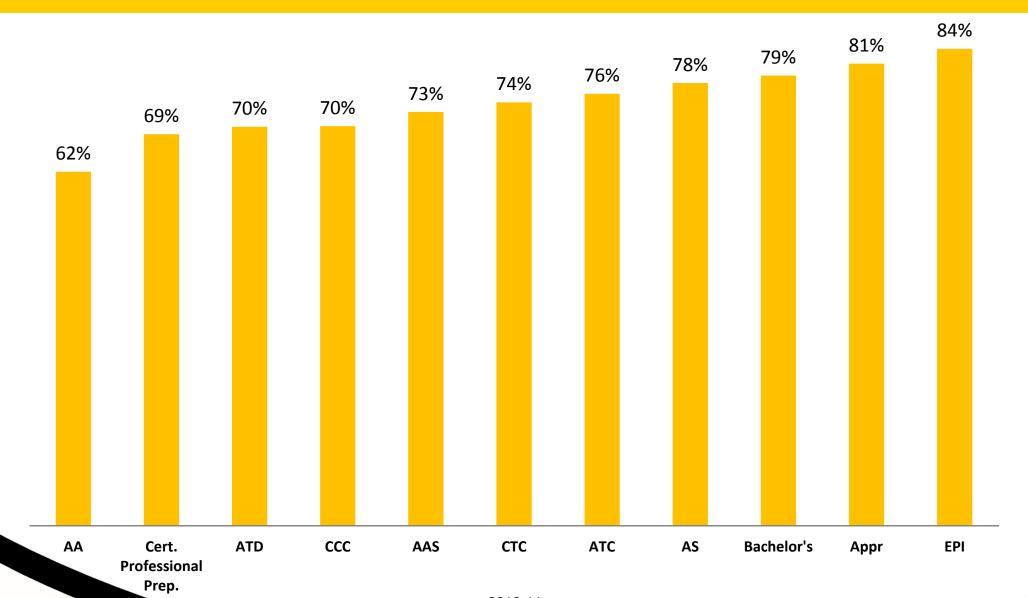


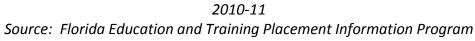
### **Transfers in SUS**





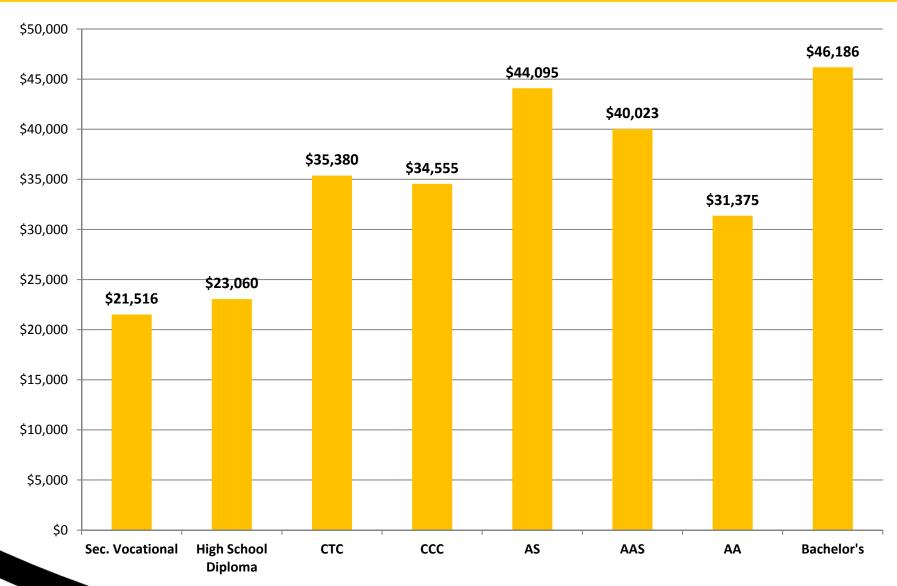
### Job Placement







# Average Annualized Earnings







# **Smart College Choices**



	Program	Search	
Program Type	< Select Type>	· 0	
Program Title	< Select Program>		~
		ear	

#### 2010-11 Student Outcomes



(Download Spreadsheet)

<u>Program Title</u>	<u>Number</u> <u>Completed</u>	Number Continued Education	Percent Continued Education	Number Employed	Percent Employed	Estimated Average Annual Full-Time Wage
Nursing RN	4,605	1,467	31%	4,014	87%	\$49,180
Law Enforcement Officer	2,161	575	26%	1,815	83%	\$39,652
Emergency Medical Technician (Basic) ATD	1,465	837	57%	1,067	72%	\$30,488
Educator Preparation Inst.	1,363	88	6%	1,143	83%	\$39,844
Emergency Medical Technician - Basic Ccc	1,300	738	56%	938	72%	\$30,416
Correctional Officer	1,116	166	14%	1,018	91%	\$37,332
Paramedic Ccc	1,067	493	46%	958	89%	\$43,456
Business Specialist Ccc	888	626	70%	617	69%	\$31,144
Business Administration	642	353	54%	431	67%	\$34,532
Fire Fighter	630	213	33%	511	81%	\$35,072
		123456789	10			

This portal is intended to provide information on student graduation, employment, earnings, and continued education rates for each of the 28 Florida College System institutions and Public School District Career Centers. The data is accessible by institution, by program type and program title. The source of this data is the Florida Education and Training Placement Information Program (FETPIP) which provides follow-up statistics on students.

#### Disclaimers and Explanations of the Data

### **Economic Impact**

- The total effect of the FCS on the Florida economy based on student productivity gains, college operations and student spending is \$26.6 billion
- The state government sees a 9.4% rate of return on its investment
- For every dollar of support, taxpayers see a cumulative return of \$2.90 over the course of students' careers
- Students enjoy an attractive 16.8% rate of return on their educational investment, recovering all costs in 9.1 years
- 93 percent of FCS students remain in Florida and contribute to the state's economic growth



### **Performance Funding**

- In 2013, legislature required the State Board of Education to approve a methodology for performance funding for the Florida College System based on three measures:
  - 1) Percent of graduates employed or enrolled in further education
  - 2) Average wage of employed graduates
  - 3) Average cost per graduate
- No performance funding dollars were allocated to the FCS for FY2014



### Strategic Plan

- Goal 1: Expand and Maintain Access
- Goal 2: Enhance Distance Learning
- Goal 3: Increase College Readiness and Success
- Goal 4: Prepare for Careers

