Bay District Schools

Superintendent William V. Husfelt, III

Equity in Education

Every Student, Every Day



Florida State Board of Education March 27, 2018





Bay District Schools' Record of Success

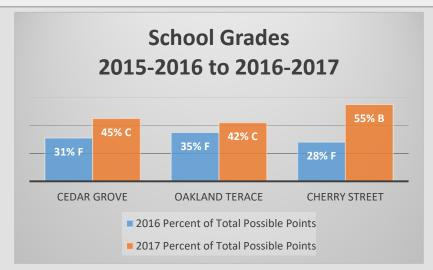
96% (29 out of 30) Bay District non-charter schools increased or maintained school grades from 2016 to 2017 Bay District Schools decreased the number of schools receiving a D or F 2015-2016 - 9 schools 2016-2017 - 3 schools*

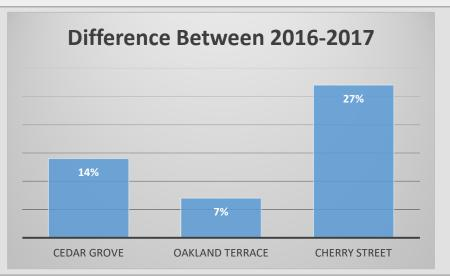
[*The New Teacher Project (TNTP) as External Partner]

Bay District Schools **decreased** the number of schools in Differentiated Accountability

- 2015-2016 11 schools
- 2016-2017 5 schools
- 2017-2018 3 schools

Using Bay District Schools' Hybrid Model, two schools (Cedar Grove and Oakland Terrace) designated as Turnaround moved to Cs in 2016-2017. Additionally, Cherry Street, who was categorized in Differentiated Accountability as "planning" based on the school grade of F, attained a school grade of B in 2016-2017.





Bay District Schools has the capacity to increase school grades.

An additional year for Oscar Patterson will give us the time necessary to increase the school to a C or better.

Oakland Terrace

2015-2016

District Managed
Turnaround

Priority, Implementing, Cycle 1, Year 2

School Grade: D

2016-2017

Hybrid

Priority, Implementing, Cycle 2, Year 1

TNTP hired as an external partner (September)

School Grade: C

2017-2018

Exited DA Status

TNTP retained as consultant focused on PD for standards-based instruction

Cedar Grove

2015-2016

District Managed Turnaround Priority, Implementing, Cycle 1, Year 2

School Grade: F

2016-2017

Hybrid

Priority, Implementing, Cycle 2, Year 1

TNTP hired as an external partner (September)

School Grade: C

2017-2018

Exited DA Status

TNTP retained as consultant focused on PD for standards-based instruction

Oscar Patterson

2015-2016

Planning for District Managed Turnaround

Focus, Planning, Year 3

School Grade: F

2016-2017

District Managed Turnaround

Hybrid (amended 9/15/16) Priority, Implementing, Cycle 1, Year 1

> TNTP hired to complete Turnaround Diagnostic (September)

TNTP External Partner Work began (February)

School Grade: F

2017-2018

Hybrid

Priority, Implementing, Cycle 1, Year 2

TNTP retained as external partner to continue work began February of 2016

Bay District Schools' History of Pay for Performance at Schools in Turnaround

School Year	Pay for Performance Amount		
2011-2012	\$16,372.00		
2012-2013	\$30,000.00		
2013-2014	\$65,000.00		
2014-2015	\$63,775.48		
2015-2016	\$28,000.00		
2016-2017	\$300,785.50		
2017-2018	\$580,000.00		

Oscar Patterson Elementary Magnet School

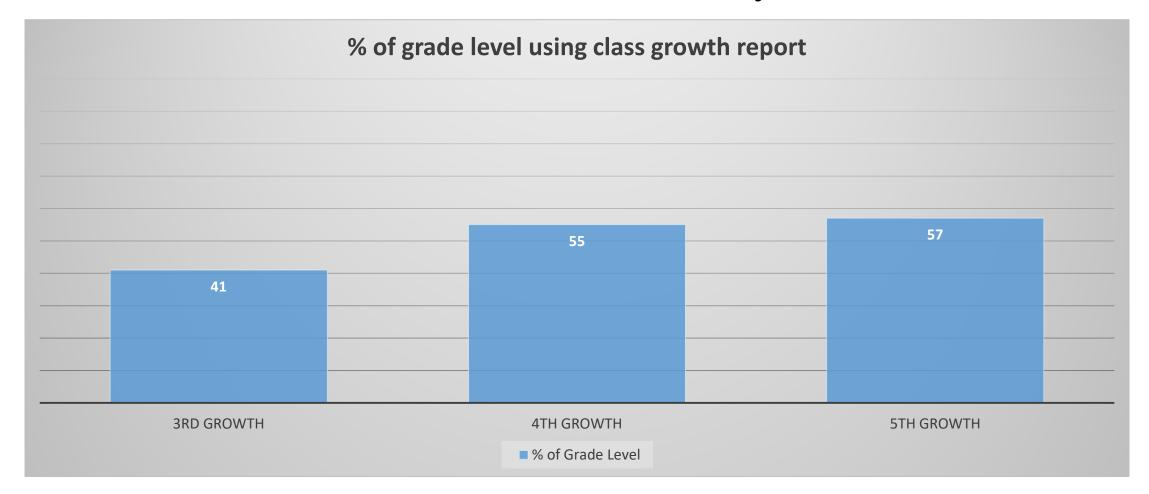
Measures of Academic Progress (MAP) Progress Monitoring Data

September (Fall) 2017 to January (Winter) 2018*

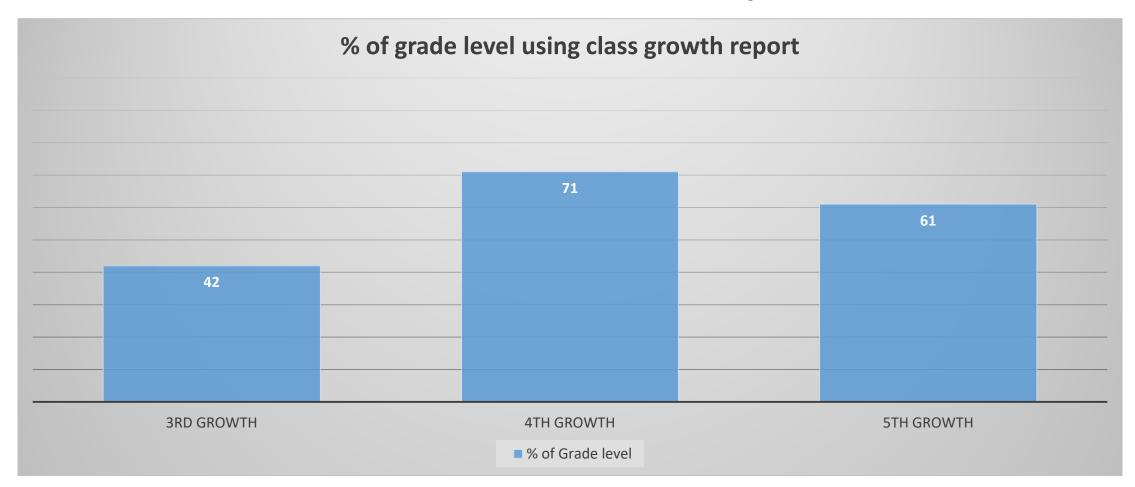
Math	Fall RIT Average	Winter RIT Average	Fall to Winter Growth		Fall to Winter National Growth Norms	Patterson's Growth Compared to the National Norm
3rd grade	180.4	189.1	8.7		7.8	
4th grade	194.4	201.4	7		6.8	
5th grade	196.6	201.2	4.6		5.8	
Reading	Fall RIT Average	Winter RIT Average	Fall to Winter Growth		Fall to Winter National Growth Norms	Patterson's Growth Compared to the National Norm
3rd grade	177.8	185.4	7.6		7.3	
4th grade	192.1	201	8.9		5.4	
5th grade	191.5	196.2	4.7		4.2	
Science	Fall RIT Average	Winter RIT Average	Fall to Winter Growth		Fall to Winter National Growth Norms	Patterson's Growth Compared to the National Norm
5th grade	191.8	198.3	6.5		3.5	

^{*}TNTP as External Partner

Oscar Patterson Elementary Magnet School Grades 3-5 MAP Math % of Students Met or Exceeded Projected Growth



Oscar Patterson Elementary Magnet School Grades 3-5 MAP Reading % of Students Met or Exceeded Projected Growth



Oscar Patterson Elementary Magnet School

FSA Learning Gains

2016-2017 to 2017-2018

FSA Learning Gains	2015-2016	2016-2017	2016-2017 Improvement	
ELA Gains	27%	38%	11%	
ELA Gains Lowest 25%	29%	65%	36%	
Math Gains	23%	26%	3%	
Math Gains Lowest 25%	13%	23%	10%	

Summary

- BDS is committed to improving schools who are in need of turnaround.
- Progress monitoring data indicates an upward trend in closing the achievement gap.
- TNTP has been a committed external partner with Oscar Patterson since February of 2016 and continued with Oscar Patterson at the start of the 2017-2018 school year.
- Upon approval of the additional year, TNTP will serve as the key advisor to the district and Oscar Patterson on academics and instruction.

Thank you for your consideration.