

Village Oaks Elementary Turnaround Plan State Board of Education January 17, 2018

Dr. Kamela Patton Superintendent of Schools



#### REQUEST FOR VILLAGE OAKS ELEMENTARY

Permit Collier County Public Schools to have an additional year of District Managed Turnaround for Village Oaks Elementary due to:

- 1. Extenuating circumstances due to Hurricane Irma
  - Disruption to rural, agricultural community with fragile housing and employment
  - Compromised instructional days and disrupted instructional momentum
  - Lost professional learning time
- 2. Conditions have been created to improve the school's grade to a C or higher
- 3. Likelihood of success based on District track record
- 4. Great sense of urgency
- 5. Loss of School Improvement Grant (SIG) Funds

#### STRONG LIKELIHOOD OF SUCCESS-COLLIER SCHOOLS MOVING FROM DA STATUS

 Collier County Public Schools has a proven track record of intervening successfully with schools identified in need of improvement

Reduction of Differentiated Accountability (DA) Schools

2014-2015	21
2015-2016	10
2016-2017	6
2017-2018	1

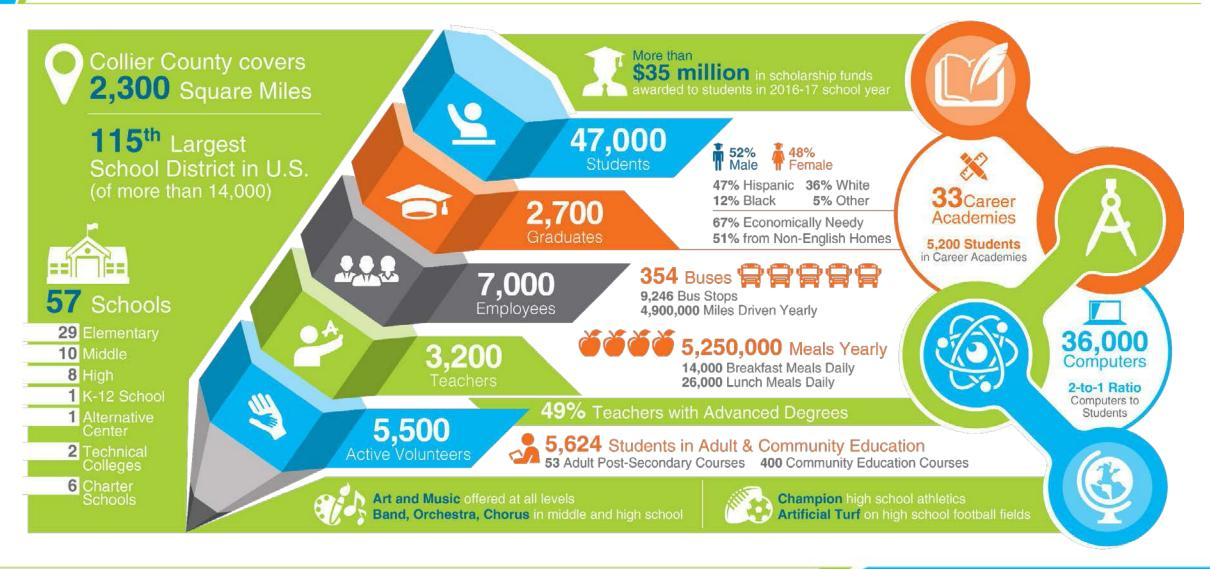
#### STRONG LIKELIHOOD OF SUCCESS-COLLIER SCHOOLS MOVING FROM DA STATUS

- Immokalee Feeder Pattern (Elementary, Middle and High)
  - In 2013, 5 of 7 of Immokalee area traditional schools were a D (4) or F (1)
  - In 2017, 1 of 7 of Immokalee area traditional schools was a D Village Oaks Elementary

Village Oaks Elementary is 4 percentage points away from a C



#### **COLLIER COUNTY DEMOGRAPHICS**



#### **DISTRICT RESULTS**

#### Collier County Public Schools – An "A" District



1 of 11 Districts (16%) to earn an "A"

#### **DISTRICT RESULTS**

Collier County Public Schools – An "A" District



#### **DISTRICT RESULTS**

#### Collier County Public Schools – An "A" District



91% in 2017

 CCPS outperformed the State in 20 out of 22 tested areas



#### 30% in 2011


 CCPS outperformed the State in 6 out of 20 tested areas

### SUCCESSFUL DISTRICT STRATEGIES ACROSS ALL SCHOOLS

- Uniform Research-based Curriculum Maps
- District Quarterly Benchmark Assessments
- Ongoing Progress Monitoring through Data Dialogues
- Extensive Use of Data Warehouse
- Instruction through Digital Innovation Professional Learning and Model Teachers in every building
- CCPSedu Comprehensive New Teacher Induction Program

## ONGOING PROGRESS MONITORING THROUGH DATA DIALOGUES

- Strategically Scheduled to follow State (FSA/EOC) and District (quarters 1 and 2) assessments three times per school year
  - Title I / Non-Title I
  - Elementary Conversations
  - Secondary Conversations
- Common Voice protocol developed
  - By school levels elementary, middle, high schools
  - Presenters-School Principals and Assistant Principals of Curriculum and Instruction
- Expanded to schools use of this data
- Presentations and dialogue with the Superintendent, District Curriculum and Instruction Leaders and other Members of Superintendent's Cabinet
- School leaders present and share best practices in a collaborative environment









# SUCCESSFUL DISTRICT STRATEGIES FOR INTERVENING WITH STRIVING SCHOOLS

- Collier County Public Schools has a proven track record of intervening successfully with DA schools identified by the State for improvement
  - Last year's reduction of 83% (from 6 schools to 1 school) as shared at Fall Florida Organization of Instructional Leaders (FOIL) with all attendees
- Differentiated Staffing
  - Additional Instructional Coaches and/or Resource Teachers based on school needs
  - Additional Assistant Principal of Curriculum and Instruction
- Extended Instructional Time for Students
- Additional Professional Learning for Teachers
- Professional Learning in Instructional Leadership for Site-Based Administrators



### SENSE OF URGENCY CONVEYED BY ADDITIONAL DISTRICT EFFORTS TO SUPPORT VILLAGE OAKS ELEMENTARY

- 1. CCPSedu Induction program teachers in years 1-3
- 2. School-based attendance initiative
- 3. Focused, weekly District curriculum supports
- 4. Additional instructional staffing
- 5. Parent and family engagement additional staffing
- 6. Continued extended instructional time
- 7. Immediate implementation of suggestions from collaborative instructional review process with FDOE Regional Executive Director team
- 8. Additional professional learning for teachers
- 9. Leadership supports for site-based administrators
- 10. Additional compensation for teachers in Immokalee
- 11. Recruitment and Retention bonus for teachers from School Improvement Grant
- 12. Quarterly Instructional Rounds in addition to weekly support by District Curriculum and Instruction Team
- 13. Alignment of instructional supports with afterschool providers
- 14. Home-school laptop initiative for grades 4 and 5
- 15. Project-based math, reading, writing, and science activities for winter break
- 16. Project-based packets for spring break in development
- 17. Biweekly meetings (first and third weeks) of Village Oaks District Support Team with Superintendent



#### VILLAGE OAKS ELEMENTARY DEMOGRAPHICS

Village Oaks Elementary is located in Immokalee, a rural, agricultural community approximately one hour northeast of Naples. Immokalee means "my home" in the Seminole language. Village Oaks Elementary is located across from Farm Worker Village, a large housing complex serving the agricultural industry.

Total Number of Students	<u>School</u>	<u>District</u>
	630	47,000
Economically Needy	97%	67%
English Language Learners	43%	16%
Home Language other than English	73%	52%
Migrant	42%	9%
Mobility Rates	35%	District Ranking
2014-2015		Highest
2015-2016	35%	Highest
2016-2017	27%	Second

#### VILLAGE OAKS ELEMENTARY-STATE ASSESSMENT PERFORMANCE

# Village Oaks Elementary is 4 percentage points from a grade of C (37% in 2017)

- Reading Meeting Standards (25% in 2016 to 29% in 2017)
- Science Meeting Standards (24% in 2016 to 33% in 2017)
- Reading Making Gains (44% in 2016 to 52% in 2017)

#### **Current areas of focus:**

- Math Meeting Standards
- Math Making Gains
- Reading Lowest 25% Making Gains
- Math Lowest 25% Making Gains

#### VILLAGE OAKS ELEMENTARY-LOCAL BENCHMARK PERFORMANCE

#### 2017 Quarter 1 and Quarter 2 Benchmark Results Indicate:

- Overall increased performance for students in English Language Arts in grades 4 and 5
- Overall increased performance for students in Mathematics in grade 3
- Increased performance in 5<sup>th</sup> grade Science when compared with 2017 state performance
- Cambridge Primary classes, for gifted and high achieving students, at 4<sup>th</sup> and 5<sup>th</sup> exceeded overall District average in performance
- Ongoing analysis of all tested areas and additional progress monitoring

# FREQUENT PROGRESS MONITORING USING DATA WAREHOUSE – LOCALLY DEVELOPED PLATFORM

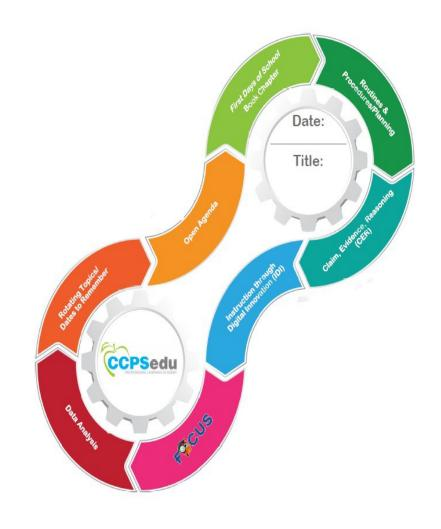
						_					1	34	1 -	- Vi	llac	πe Ω	aks Flen	entary D	ata Dia	oque EY	18	_	_												_	
				Lan	guag	e Art	s - G	rade	e 03							<b>3</b>				_ gaa				Mat	h - G	Grad	e 03									
Level Analysis	Go L1&2▼3%	als L4&5 ▲ 3%	All % Correct	T	ple-cha			EI %	_	n eacl	n Qua	ırtile	%	in eac	h Lev	vel	Subtests	Level Analysis	Gc L1&2 ▼ 3%	als L485 <b>a</b> 3%	All %	Correc	Multi	ple-cho	oice %		TEI %	%	in eac	h Qua	rtile	% ir	each	Level	Su	btests
Test	All(Cohort)	All(Cohort)	Sch D/S Dif	f Sch	D/S	Diff	Sch [	D/S Di	ff 1	2	3	4	1	2 3	4 5 >	>=3 S1	S2 S3 S4 S5	Test	All(Cohort)	All(Cohort)	Sch	D/S Dif	f Sch	D/S	Diff	Sch	D/S I	Oiff 1	2	3	4	1 2	3 4	5 >=3	S1 S2	S3 S4 S
FY18-Target	70	11											П	$\top$				FY18-Target	75	8							$\Box$									
FY18													П					FY18																		
Q2	62(92)	18(0)	52 60 -8	52	60	-8			40	33	14	12	36	7 20	13 4	38	6128	Q2	67(75)	15(8)	27	36 -9	38	51	-13	4	7	-3 5:	. 27	18	4	42 25	18 14	1 33	- 6	5079
Q1	65(71)	10(0)	44 53 -9	44	53	-9			47	23	23	8	39	26 26	10	35	6105	Q1	51(55)	12(0)	35	48 -1	38	49	-11	22	39	17 4	37	18	3	38 12	37 1	1 49	-	5076
FY17	73(100)	8(0)	46 58 -12	2					54	23	17	6	38	6 19	5 3	27 40	44 33 68	FY17	78(100)	5(0)	49	71 -27	2					70	20	10	1	54 25	17 5	22	57 39	44
				Lan	guag	e Art	s - G	rade	e 04															Mat	h - G	rad	e 04									
Level	Go	als	All % Correct		ple-cho	: 0/	-	EI %	av :	n eacl		-471-		in eac	h 1	1	Subtests	Level	Go	als	A II 9/	C	Multi	-11-	-: 0/	Τ.	TEI %	0/	in eac	L 0	-421-	9/ :	each	Laurel	c	btests
Analysis	L1&2▼3%	L4&5 ▲ 3%	All % Correct	Multi	pie-cno	nce 76	10	=1 70	70 1	n eaci	ı Qua	iruie	70	in eac	n Lev	vei	Subtests	Analysis	L1&2 ▼ 3%	L4&5 ▲ 3%	All 76	Correc	Multi	pie-cno	oice %		IEI 70	79	in eac	n Qua	rtile	70 II	i each	Level	- Su	Diesis
Test	All(Cohort)	All(Cohort)	Sch D/S Dif	f Sch	D/S	Diff	Sch [	D/S Di	ff 1	2	3	4	1	2 3	4 5 >	>=3 S1	S2 S3 S4 S5	Test	All(Cohort)	All(Cohort)	Sch	D/S Dif	f Sch	D/S	Diff	Sch	D/S I	Oiff 1	2	3	4	1 2	3 4	5 >=3	S1 S2	S3 S4 S
FY18-Target	74	7											П					FY18-Target	73	12																
FY18													П		П			FY18									П						П			
Q2	64(61)	10(11)	49 56 -7	52	59	-7	39	46 -7	37	33	21	9	33	1 26	7 2	36	6152,6166	Q2	63(61)	14(14)	29	45 -16	34	49	-15	17	36	19 6	21	14	4	48 15	23 14	37	-	5080
Q1	66(64)	16(17)	46 53 -7	51	58	-7	34	41 -7	39	34	17	10	30	6 18	13 3	34	6104,6091	Q1	60(59)	11(11)	34	47 -13	37	50	-13	20	33	13 4	37	12	6	44 16	28 9	2 40	6	5077
FY17	77(69)	4(11)	48 62 -14	1					62	24	11	3	47	0 18	3 1	23 36	52 40 63 36	FY17	76(71)	9(8)	44	68 -24					П	61	21	10	1	61 15	14 8	1 24	49 44	60 31
				Lan	guag	e Art	s - G	rade	e 05															Mat	h - 0	ad	e 05									
Level	Go	als	All % Correct		ple-cho	: 0/	-	EI %	av :	n eacl		-471 -		in eac			Subtests	Level	Go	als	A 11 97	0	Multi	-11-	: e/	Τ,	EI %	nr.	in eacl		471-	9/ :	each	Laural		btests
Analysis	L1&2▼3%	L4&5 ▲ 3%	All & Collect	Multi	pie-ciiu	nue 76	115	EI 70	70 1	ii eaci	ı wu	liule	70	III eau	II Lev	vei	Subtests	Analysis	L1&2▼3%	L4&5 ▲ 3%	All /s	Conec	wuiti	pie-ciic	nce 70	Ι.	EI 70	70	iii eaci	i Quai	uie	70 111	eacii	revei	Su	Diesis
Test	All(Cohort)	All(Cohort)	Sch D/S Dif	f Sch	D/S	Diff	Sch [	D/S Di	ff 1	2	3	4	1	2 3	45 >	>=3 S1	S2 S3 S4 S5	Test	All(Cohort)	All(Cohort)	Sch	D/S Dif	f Sch	D/S	Diff	Sch	D/S C	iff	1	3	4	1 2	3 4	5 >=3	S1 S2	S3 S4 S
FY18-Target	68	12											П		Ш			FY18-Target	69	12											П		$\top$	П		
FY18							П						П		П			FY18									П				П		$\top$	П		
Q2	68(64)	9(10)	48 59 -11	50	61		40		50					24 23			6154,6167	Q2	100(100)	0(0)	13		19	54		0		4 10				100		Ш	. 6	5081
Q1	77(75)	8(8)	38 51 -13	40	54	-14	33	45 -1	2 52	27	17	7 4	47	30 16	5 3	23	6098,6095	Q1	72(71)	17(17)	38	52 -14	38	51	-13	39	59	20 5	5 2	6 13	5	49 2	3 12 1	1 28	- 6	5078
FY17	71(76)	9(4)	50 60 -10	)					44	35	16	5	33	39 20	8 1	29 41	48 39 66 41	FY17	72(74)	9(9)	38	59 -21						5	5 2	8 15	2	43 2	9 19 8	1 28	40 31	42
					Scien	ice - (	Grad	le 05	5																											
Level	Go	als		Т					Т				Т																							
Analysis	L1&2▼3%	L4&5 ▲ 3%	All % Correct	Multi	ple-cho	ice %	TE	EI %	% i	n eacl	i Qua	ırtile	%	in eac	h Lev	vel	Subtests																			
Test	All(Cohorf)	All(Cohort)	Sch D/S Dif	f Sch	D/S	Diff	Sch	D/S Di	ff 1	2	3	4	1	2 3	45>	>=3 51	S2 S3 S4 S5																			
FY18-Target	70	10					-		+	1	Ť	Ť	H	+	TT.																					
FY18							$\vdash$	$\top$	+	1		+	П		++		+++																			
Q2	81	5	43 57 -14	43	57	-14	$\vdash$	+	58	26	1	5	50	31 14	5	19	5818																			
Q1	86	3	42 59 -17		59	-17	$\vdash$	$\top$	68					26 12			5817																			
		7	56 69 -13		1				53								54 61 51																			
FY17	73																																			
	/3	,	30 03 -11			_			35	20			_					eading Dat	а																	
	/3	,	30 03 22	4					Gran									eading Dat	a			0	de 01													

	6 69		13						53	28	14	5 44	29 21	5 2	27	56 54	61 5	1																				
																			ea	ding	Dat	a																
Γ	Grade KG														Grade 01																							
Г		%>=Grade Average   Phonology   Phonics   High Freq   Vocab   Literature   Inform   %>=Grade   Average   Phonology   Phonics   High Freq   Vocab   Literature   Inform   %>=Grade   Average   Phonology   Phonics   High Freq   Vocab   Literature   #   Sch Dis Dif  Sc														re	Inform	n																				
[	est#	Sch	Dis Dif	Sch Dis	Dif S	ch Dis	Dif	Sch [	Dis D	iff Sc	h Dis	Dif So	h Dis	Dif	Sch D	is Dif	Sch	Dis D	if T	est #	Sch	Dis D	)if So	ch Dis	Dif	Sch [	Dis Dif	Sch Di	s Diff	Sch [	Dis Di	f Sch	Dis [	Oif S	ch Dis	Dif So	ch Dis	Dif
	OY																			OY																		
	2 96		58 -24																				24 40	15 432	-27	411 4	33 -22	407 43	2 -25	414	45 -3:	1 397	423	26 4	04 433	-29 40	00 431	-31
	21 91	7	25 -18	328 344	-16 32	26 346	-20	321	335 -	14 32	336	-11 33	1 346	-15	332 3	49 -17	334	352 -1	8	Q1 83	5	23 -	18 37	78 407	-29	377 4	109 -32	374 40	6 -32	384 4	16 -32	375	400	25 3	83 409	-26 37	77 406	-29
								Gr	ade	02				Grade 03																								
Γ		%>	=Grade	Avera	ge P	honol	ogy	Pho	onics	H	igh Fr	eq	Voca	b	Litera	ature	In	form	Т		%>=	Grad	le i	Averag	verage Phonology Phonics High Freq Vocab Literature Inform													
Ī	est#	Sch	Dis Dif	Sch Dis	Dif S	ch Dis	Dif	Sch [	Dis D	iff Sc	h Dis	Dif So	h Dis	Dif	Sch D	is Dit	Sch	Dis D	if T	est #	Sch	Dis D	oif So	ch Dis	Dif	Sch	Dis Dit	Sch Di	s Diff	Sch I	Dis Di	f Sch	Dis D	Oif S	ch Dis	Dif Sc	ch Dis	Dif
	OY																		E	:OY			$\perp$											$\perp$		$\perp$		
			55 -24	465 490	-25 40	12 418	-16	462	489 -	27 48	494	-14 49	3 477	-24	466 4	95 -29	467	494 -	7	Q2																Ш		
	21 83	20	36 -16	445 467	-22 39	405	-11	447	469	22 46	9 479	-10 43	8 458	-20	446 4	68 -22	436	466	0	Q1 94	4 33	49	16 48	37 503	-16			462 46	5 -3	446	125 21	478	497	19 4	94 508	-14 49	91 506	-15
								Gr	ade	04																		Gra	de 0	)5								
Γ		%>	=Grade	Avera	ge P	honol	ogy	Ph	onics	Н	igh Fr	eq	Voca	b	Litera	ature	In	form	Т		%>=	Grad	le i	Averag	ge	Phor	ology	Phor	iics	High	Freq	V	ocab	-	.iteratu	ге	Inform	n
F	est#	Sch	Dis Dif	Sch Dis	Dif S	ch Dis	Dif	Sch	Dis D	iff Sc	h Dis	Dif So	h Dis	Dif	Sch D	is Dif	Sch	Dis D	if T	est #	Sch	Dis D	Oif So	ch Dis	Dif	Sch I	Dis Dif	Sch Di	s Diff	Sch I	Dis Di	f Sch	Dis [	Oif S	ch Dis	Dif Sc	ch Dis	Dif
[	OY						П												E	OY																		
	22						П												1	Q2																		
L	21 82	18	37 -19	507 539	-32		Ш	452	473 -	21 41	7 417	0 50	5 532	-27	514 5	44 -30	507	541	4	Q1 83	10	37	27 51	14 559	-45			451 46	8 -17	408	112 -4	511	553	42 5	19 564	-45 51	14 561	-47

C-b	Canal #	Lant November	Fired-Many	C.		QBA1			QBA2	
chool	Stud #	Last Name	First Name	Grade	Level	Raw % Correct	%tile	Level	Raw % Correct	%tile
VOE				03	3	53	48	3	70	62
VOE				03	3	60	59	3	70	62
VOE				03	2	50	43	2	80	80
VOE				03	3	63	64	3	87	90
VOE				03	2	50	43	2	40	1
VOE				03	3	67	70	3	90	9
VOE				03	1	33	16	1	30	
VOE				03	4	83	91	4	73	6
VOE				03	1	20	3	1	30	
VOE				03	1	30	12	1	27	
VOE				03	1	30	12	1	43	2
VOE				03	1	3	1	1	27	
VOE				03	1	17	2	1	47	2
VOE				03	1	13	1	1	23	
VOE				03	2	37	21	2	30	
VOE				03	2	47	37	2	10	
VOE				03	3	53	48	3	53	3
VOE				03	1	30	12	1	43	2
VOE				03	1	33	16	1	53	3
VOE				03	1	30	12	1	53	3
VOE				03	1	33	16	1	57	3
VOE				03	1	33	16	1	63	5
VOE				03	4	73	79	4	83	8
VOE				03	1	27	8	1	33	1
VOE				03	3	63	64	3	77	7
VOE				03	1	20	3	1	47	2
VOE				03	2	37	21	2	27	
VOE				03	4	70	75	4	90	g
VOE				03	1	17	2	1	40	1
VOE				03	3	53	48	3	60	4
VOE				03	3	67	70	3	43	2
VOE				03	2	43	32	2	57	3
VOE				03	1	30	12	1	30	
VOE				03	1	27	8	1	40	1
VOE				03	1	30	12	1	27	
VOE				03	2	37	21	2	53	3

# 2017-2018 CCPSedu SUPPORTS FOR TEACHERS IN YEARS 1-3

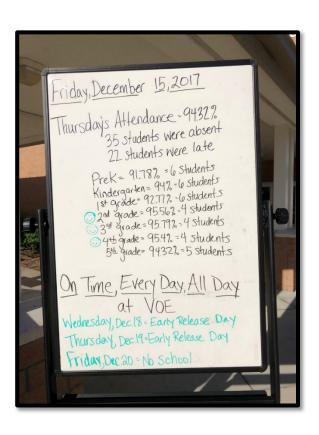
- The purpose of CCPSedu is to
  - Create a systemic and sustained induction process
  - Provide supported practice in a controlled environment
  - Build a relationship between mentor and new teacher (mentee)
  - Provide five pre-extension days for targeted professional learning
  - Deliver consistent professional learning sessions throughout the school year (compensated professional learning twice per month) with predefined format




#### 2017-2018

#### SCHOOL-BASED EFFORTS TO IMPROVE ATTENDANCE

 Village Oaks Elementary has implemented an Attendance Initiative to keep parents and students informed about daily school attendance rates and provides incentives for attendance improvement









- Focused, Weekly District Supports
- Additional Staffing
- Increased Emphasis on Parent Involvement (additional staffing)
- Continued Extended Instructional Time for Students
- All Suggestions Applied from Collaborative Instructional Review Process with FDOE RED Team
- Additional Professional Learning for Teachers
  - Structured Collaborative Lesson Planning
  - Focus on the Learning Environment



Village Oaks' School and District Staff with Dr. Nazario-Valle's RED Differentiated Accountability Team


- Leadership Supports for Site-Based Administrators
- Additional Compensation for Teachers in the Immokalee-area
- Recruitment and Retention bonus for teachers from School Improvement Grant
- Quarterly Instructional Rounds in addition to weekly visits by District Support
- Alignment of Instructional Support with After-School Providers

Support Personnel Weekly Chart	Monday	Tuesday	Wednesday	Thursday	Friday
VOE Staff		Hanson – Collaborative Planning Support Math/Science		Hanson – Collaborative Planning Support ELA	
VOE Staff		Sandlin – Collaborative Planning Support Math		Sandlin – Collaborative Planning Support ELA	
VOE Staff		Cronin – Collaborative Planning Support Science		Cronin – Collaborative	
VOE Staff	Bowlin – GR all grades	Bowlin – GR all grades	Bowlin – GR all grades	Bowlin – GR all grades	Bowlin – GR all grades
VOE Staff	Honiball – Math all grades	Honiball – Math all grades	Honiball – Math all grades	Honiball – Math all grades	Honiball – Math all grades
Christensen a.m. only every other wk 3 <sup>rd</sup> – 5 <sup>th</sup> Grade Writing 3 <sup>rd</sup> Grade ELA	Christensen a.m. til 11	Christensen a.m. til 11	Christensen a.m. til 11	Christensen all day	
Cron			Cron	Cron	
4th & 5th ELA CORE			CORE Inst. 4th/5th	CORE Inst. 4th/5th	
Instruction Support				Collaborative Planning Support	
Kincaid				Weekly	
Guided Reading/ELA					
Faramo	1			4X mth	
Guided Reading/ELA	1			Casey, Miller, Baker	
Marshall				4th Grade 4X mth	
Hall				4X mth	
Observations/on-the-spot	1			Rodriguez 12:00	
coaching with Honiball				noongues 12.00	
Morton				4X mth	
				small group instr.	
	1			with Cambridge students who	
	1			scored well in ELA but not in math	
				Adame 12:00, Flatley 1:00	
Distelrath 3X week		Math Collaborative Planning 3 <sup>rd</sup> , 4 <sup>th</sup> , 5 <sup>th</sup>	Math Observations/on-the-spot	Math Observation/on-the-spot coaching	
3A WEEK		3			
			coaching (Cambridge Support) Rodriguez 12	Adame/Cardenas 12:00 Stoneman/Hodge/	
			Flatley 1	Dieuvelhomme 1:00	
Borduas 3X week		Borduas/Science Collaborative	Borduas	Borduas Observations/on the spot	
		Planning – spiral review/USA Test Prep	Observations/on-the-spot	coaching w/Hennessey & Ulibarri	
	1	3rd, 4th, 5th	coaching w/Casey & Baker	I	I

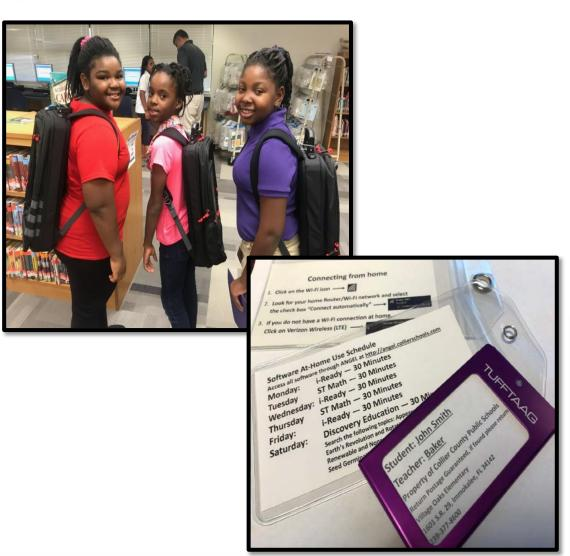
### FURTHER ENHANCED EFFORT TO EXTEND LEARNING BEYOND THE SCHOOL DAY TO SUPPORT VILLAGE OAKS ELEMENTARY

### Home-School Laptop Initiative for Grades 4 and 5

- Laptops transported from home to school daily
- Bridge the digital divide through AirCards since the school is located in a rural, agricultural community
- Additional instructional time for Reading, Math, and Science



### FURTHER ENHANCED EFFORT TO EXTEND LEARNING BEYOND THE SCHOOL DAY TO SUPPORT VILLAGE OAKS ELEMENTARY



- Increased parent and family engagement
- Increased access to curricular resources
- Ability for teachers to maximize use of technology during the school day



#### FURTHER ENHANCED EFFORTS – EXTENDING LEARNING BEYOND THE SCHOOL DAY IN GRADES 3-5

- Project-based Math, Reading, Writing, and Science activities over winter break
- Spring Break activities already in development





Bi-weekly (first and third weeks) District Village Oaks Support

Meetings

- Superintendent
- Village Oaks Principal
- Curriculum and Instruction
- School Operations
- Human Resources
- Scheduled in conjunction with Principal meetings



District Village Oaks Elementary Support Team

# IMPLICATIONS OF HURRICANE IRMA FOR COLLIER COUNTY PUBLIC SCHOOLS

- Instructional momentum and professional learning has been detrimentally impacted; Collier County Public Schools missed:
  - 12 days of school
  - 1 full professional learning day
  - 2 early release professional learning sessions
- 100% of Collier County Public Schools (CCPS) that could be used for shelters were opened
- 10 schools were initially expected to open as shelters
  - 28 schools were needed and opened in 29 hours
  - Village Oaks Elementary served as a shelter, including for pets
  - Over 17,000 people stayed in CCPS shelters or refuges
  - Incredible outpouring of CCPS volunteers



## IMPLICATIONS OF HURRICANE IRMA FOR COLLIER COUNTY PUBLIC SCHOOLS

- Revised Academic Calendar to recoup lost instructional time
- Amended State Assessment Calendar
  - Additional extension for CCPS in the following areas as granted by FLDOE:
    - 5<sup>th</sup> grade Science
    - 8th grade Science
    - 4<sup>th</sup> through 10<sup>th</sup> grade Writing

- A week prior to the hurricane, the focus was on:
  - hurricane preparations at home for parents and employees
  - readying schools for the storm even as school remained open
- Residual effects of Hurricane Irma include an increase

in missed school and work time

 An emphasis on attendance is being specifically addressed through interventions and incentives



#### IMPLICATIONS FOR VILLAGE OAKS FUNDING

- Total School Improvement Grant (SIG) funds that will be lost for Village Oaks Elementary will be approximately \$1,235,000 if an extension is not granted for this fragile school
  - Additional Resource Teacher
  - Parent Involvement Specialist
  - Paraprofessionals
  - Staff Pre-extensions
  - Teacher Professional Learning
  - Supplemental Classroom Materials
  - Technology
  - Summer Program
  - Recruitment and Retention bonuses for teachers
- Additional financial loss resulting from contracting with External Operator
- Continuity of the existing plan would allow Village Oaks Elementary to maintain SIG funds and implement efforts consistently over time to improve student performance



#### IMPLICATIONS FOR VILLAGE OAKS FUNDING

- CCPS is confident that Village Oaks Elementary will make significant strides this year
- CCPS has been highly successful in maximizing SIG funds and received consistently high ratings on the scoring rubrics for implementation
- Village Oaks Elementary is not eligible for Schools of Hope funding





CPS Collier County Public Schools

Dorothy Edwards/Naples Daily News

The debris left behind the morning after Hurricane Irma went through Immokalee



Housing for many students and staff members is still compromised in an already fragile community











- Loss of income for 8-10 weeks as crops were destroyed and no work for parents
- Lost service jobs in the tourism industry
- 42% of Village Oaks Elementary students are categorized Migrant

# INPUT FROM NON-PROFIT ORGANIZATIONS IN THE IMMOKALEE AREA

"We have observed an increase in social emotional needs as well as other physical needs. Many children, teens and families have been significantly impacted by Hurricane Irma. Families in Immokalee had damage to their homes or were completely displaced due to loss of residence...(some) families had to seek temporary shelter while they searched for a permanent housing. Parents' ability to work was impacted and some families went without any income for weeks. Families struggled to put food on the table and meet other basic needs, maintain a semblance of a routine, and provide emotional support. I believe that these may result in longer term issues as families are further impacted by loss of crop which may impact employment and income..."



Karen Buckner
Director of Children's Services
David Lawrence Center



#### REQUEST FOR VILLAGE OAKS ELEMENTARY

Permit Collier County Public Schools to have an additional year of District Managed Turnaround for Village Oaks Elementary due to:

- 1. Extenuating circumstances due to Hurricane Irma
  - Disruption to rural, agricultural community with fragile housing and employment
  - Compromised instructional days and disrupted instructional momentum
  - Lost professional learning time
- 2. Conditions have been created to improve the school's grade to a C or higher
- 3. Likelihood of success based on District track record
- 4. Great sense of urgency
- 5. Loss of School Improvement Grant (SIG) Funds

### SENSE OF URGENCY CONVEYED BY ADDITIONAL DISTRICT EFFORTS TO SUPPORT VILLAGE OAKS ELEMENTARY

- 1. CCPSedu Induction program teachers in years 1-3
- 2. School-based attendance initiative
- 3. Focused, weekly District curriculum supports
- 4. Additional instructional staffing
- 5. Parent and family engagement additional staffing
- 6. Continued extended instructional time
- 7. Immediate implementation of suggestions from collaborative instructional review process with FDOE Regional Executive Director team
- 8. Additional professional learning for teachers
- 9. Leadership supports for site-based administrators
- 10. Additional compensation for teachers in Immokalee
- 11. Recruitment and Retention bonus for teachers from School Improvement Grant
- 12. Quarterly Instructional Rounds in addition to weekly support by District Curriculum and Instruction Team
- 13. Alignment of instructional supports with afterschool providers
- 14. Home-school laptop initiative for grades 4 and 5
- 15. Project-based math, reading, writing, and science activities for winter break
- 16. Project-based packets for spring break in development
- 17. Biweekly meetings (first and third weeks) of Village Oaks District Support Team with Superintendent



#### REQUEST FOR VILLAGE OAKS ELEMENTARY

#### Thank you for your consideration!







Village Oaks Elementary Turnaround Plan State Board of Education January 17, 2018

Dr. Kamela Patton Superintendent of Schools

